



GENERAL INFORMATION

PRICES AND TERMS

Our costs are subject to change due to causes beyond our control. The prices listed herein are only intended for guidance of our jobbers and do not necessarily establish resale prices. Applicable governmental regulations, shipping costs and other complications should be considered in arriving at a fair price. All prices are subject to change without notice. Terms are 30 days net; 2% if payment is sent 10 days from date of invoice.

GUARANTEE

Every item bearing our trade-mark is guaranteed against defects at time of shipment. In case of defects, adjustments will gladly be made, provided the material is returned to our factory and repairs have not been attempted by other than our own workmen.

DESIGNS

For the purpose of constant improvement in our products, the designs and specifications are subject to change without notice.

RETURN GOODS

Material made to order is not returnable. Stock material is only returnable when permission has been granted by us, and is subject to a handling and refinishing charge. Shipping charges must be prepaid. Be sure to give date and number of invoice. Permission must be requested within 30 days after receipt of material.

WEIGHTS

The weights given in this catalog are not guaranteed, but have been carefully determined and should be sufficient for general purposes.

RATING

Orders from firms unknown to us and having no satisfactory commercial credit rating must be accompanied by cash or satisfactory references. C.O.D. shipments will be made if a 25% deposit is sent with order.

SHIPPING INSTRUCTIONS

Customers should send specific shipping instructions, if this is not done, we will use our own judgment in selecting route.

SHIPMENTS

F.O.B. OUR PLANT, MIAMI, FLORIDA, unless quoted otherwise. We are not responsible for damage, loss or delay after goods are delivered to carrier. When loss or delay occurs, we will gladly assist in tracing or expediting, but such assistance is not criterion of responsibility.

When there is LOSS OR APPARENT VISIBLE DAMAGE to a shipment, when tendered for delivery, DO NOT give the carrier a clear receipt. Note such damage on the carrier's delivery receipt and HAVE THE DRIVER SIGN THE RECEIPT. If a photo-copy machine is available, it would be wise to make a copy of the signed receipt.

CONCEALED DAMAGE OR LOSS

- 1. Advise the delivering carrier in writing as soon as discovered or at least no more than 15 days after delivery, and request carrier to make an inspection.
- If verbal request is made, keep a written record of date of request and name of carrier's employee to whom it was directed.
- 3. RETAIN for the carrier's inspection, the CONTAINER and ALL PACKING that the damaged or lost material was packaged in.
- 4. DO NOT SIGN the carrier's Inspection Report unless it agrees in all details with your knowledge of the circumstances.
- File claim promptly. Include a copy of the Inspection Report, Bill of Lading, Freight Bill and Invoice.

COPYRIGHT

This catalog including all of its illustrations, form and data is protected by copyright. Same may not be reproduced in other catalogs, circulars, leaflets, etc. without our written permission.

1971



perkins marine


lamp and hardware corporation (ESTABLISHED 1907 — INCORPORATED 1917)

Factory and Main Office 16490 Northwest 13th Avenue • P. O. Box D Miami, Florida • 33164

> Telephone Area Code 305 — 621-7525

Cable Address
"PERKO" Northmiamiflorida

Manufacturers of SHIP AND BOAT EQUIPMENT
NAVIGATION LIGHTS
MARINE HARDWARE FOR ALL SIZES AND TYPES OF VESSELS




COPYRIGHT 1970 in U.S. and Canada by Perkins Marine Lamp and Hardware Corp.

Directors



MARVIN S. PERKINS President



WM. J. MURPHY Vice President and Gen'l Sales Manager



NATHAN LIPPMAN Secretary & Treasurer



LEROY F. HOLLENBECK
Vice President
Manufacturing



DWN P. RUSH



EMILY MANDELION Sales Department



ALLEN W. MATTHEWS, JR. Sales Department



THOMAS H. THOMSON Purchasing Agent

DISTRICT SALES MANAGERS



FELIX F. TRANCHINA Gulf Coast States Alabama to Texas and Tennessee



ROLAND E. McCUNE California, Nevada, Utah, Colorado, Arizona, Wyoming, Southern Idaho, New Mexico, Hawaii



JOHN B. MERIFIELD Washington, Oregon, Northern Idaho, Montana, British Columbia, Alaska, Alberta



HERBERT M. HILL, JR. New York State, Ohio, Western Pennsylvania, West Virginia, Michigan



HENRY S. GARTNER



North and South Carolina Florida, Georgia



W. WM. GRAHAM towa, Missouri, tansas, Oklahon



RAYMOND J. MURPHY ork City, Long tel are, Ma

PACIFIC COAST AREA

McCUNE-WESTERN, INC. 801 San Antonio Rd. Palo Alto, Calif. 94303 McCUNE-WESTERN, INC. ASSOCIATE James Dugan 892 West 18th St. Costa Mesa, Calif. 92627 JOHN B. MERIFIELD CO., INC. 927 N. W. 50th St. P. O. Box 5429 Seattle, Wash. 98107

GULF COAST AREA

F. F. TRANCHINA COMPANY, INC. 1005-1013 Magazine St. New Orleans, La. 70130 F. F. TRANCHINA COMPANY OF TEXAS, INC. Robert Tranchin 2669 Myrtle Springs Ave. F. F. TRANCHINA COMPANY OF TEXAS, INC.

Dallas, Texas 75220 Robert Jones 7123 Roos Houston, Texas 77036 F. F. TRANCHINA SALES COMPANY, INC. Frank R. Marnhout P.O. Box 14258 — Lamar Branch Memphis, Tenn. 38114 F. F. TRANCHINA COMPANY, INC. Harold Bube 1121 Regent Drive Birmingham, Ala. 35226

SOUTHERN AREA HENRY S. GARTNER P.O. Box 1699 Fort Lauderdale, Fla. 33302 HENRY S. GARTNER ASSOCIATE Earl V. "Swede" Aronson 500 Brown Road Anderson, South Carolina 29621 HENRY S. GARTNER ASSOCIATE George P. Bunnell P.O. Box 611 Vero Beach, Florida 32960

MID-ATLANTIC AREA

RAYMOND J. MURPHY 946 Bayside Rockaway Point, N.Y. 11697

NEW ENGLAND AREA

WM. K. CARSWELL 51 Old Road Eliot, Maine 03903

MID-WEST AREA

Eastern Division HERBERT M. HILL, JR. P.O. Box 340 Buffalo, N.Y. 14240 HERBERT M. HILL ASSOCIATE Edward Sheldon 4280 St. Paul Blvd. Rochester, N.Y. 14617 HERBERT M. HILL ASSOCIATE William Enright 4937 Pine Ridge Road Toledo, Ohio 43615

MID-WEST AREA

Central Division WM. D. GREENE 945 Summit Dr. Deerfield, III. 60015

MID-WEST AREA

Western Division MIDWESTERN SALES COMPANY, INC. W. Wm. Graham 7819 Wornall Road Kansas City, Mo. 64114

111

CENTRAL AMERICA AREA

CHARLES S. ABERNATHY P.O. Box 3501 Panama, Rep. de Panama



CHARLES S. ABERNATHY Panama



WILLIAM K. CARSWELL **New England States**



WILLIAM D. GREENE Illinois, Indian Kentucky, Minne

HIGHLIGHTS OF THE LAW AND REGULATIONS CG-290 JANUARY 1970

LIGHTS REQUIRED ON BOATS UNDERWAY BETWEEN SUNSET AND SUNRISE

POWER BOATS Under 65 feet and all Sailing Vessels at anchor must display anchor lights except those under 65 feet in "special anchorage area" IMPORTANT: LIGHTS MUST BE PLACED HIGH ENOUGH THAT THEIR LIGHT WILL NOT BE BLOCKED BY PERSONS OR PARTS OF THE BOAT OR IT'S EQUIPMENT.

ROWING BOATS

Rowing boats, whether under oars or sail, shall have ready at hand a lantern showing a white light which shall be temporarily exhibited in sufficient time to prevent collision

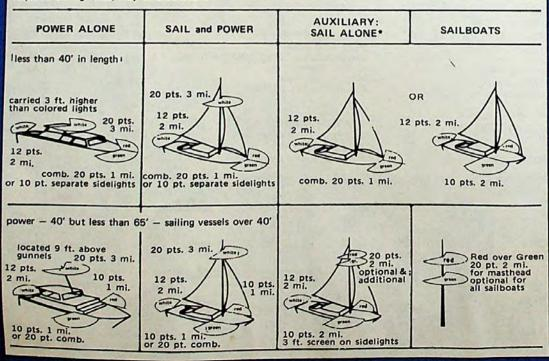
MOTORBOAT ACT (Act of April 25, 1940) .-

used where Inland, Western Rivers and Great Lakes Rules apply

POWER ALONE	SAIL and POWER	AUXILIARY: SAIL ALONE*	SAILBOATS
under 26' in length 32 pts 2 mi white comb. 20 pts. 1 mi.	32 pts. 2 mi. comb. 20 pts. 1 mi.	12 pts. 2 mi. comb. 20 pts. 1 mi.	12 pts. 2 mi. 10 pts. 2 mi Sidelights
26' to 65' in length¹ 32 pts. 2 mi. 10 pts. 1 mi. 10 pts. 2 mi. 20 pts. 2 mi.	white white	12 pts. 2 mi. 10 pts. 1 mi. 10 pts. 1 mi.	*Stern light not required for vessels under sail alone on Great Lakes Manually propelled vessels shall have a white light ready to be temporarily exhibited in time to prevent collision.

INTERNATIONAL RULES.- (Act of Sept. 1, 1965)

required on high seas, may be used inland



EQUIPMENT REQUIREMENTS FROM U.S. COAST GUARD (CG-290) DATED JANUARY 1970

MEASURING FOR "CLASS"

For determining "class" the length of a boat is the distance measured from end to end over the deck excluding sheer. It means a straight line measurement of the overall length from the foremost part of the vessel to the aftermost part of the vessel, measured parallel to the centerline. Bowsprits, bumpkins, rud-

ders, outboard motors and brackets, and similar fittings or attachments are not to be included in the measurement.

For additional information see "Recreation Boating Guide" (CG-340) or inquire at any Coast Guard Marine Inspection office.


Minimum Required Equipment

EQUIPMENT	CLASS A (Less than 16 feet)	CLASS 1 (16 feet to less than 26 feet)	CLASS 2 (26 feet to less than 40 feet)	CLASS 3 (40 feet to not more than 65 feet)
BACK-FIRE FLAME ARRESTOR	One approved devi	ce on each carburetor or ard motors.	of all gasoline engines	installed after April 25,
VENTILATION	properly and efficie	ilator ducts fitted with ently ventilating the bilge or decked over after Ap 110 ⁰ F.	s of every engine and fu	uel-tank compartment of
BELL	None.*	None.*	One, which when st bell-like tone of full re	ruck, produces a clear, ound characteristics.
LIFESAVING	purpose water safet	preserver, buoyant ver ty buoyant device, or bu being towed on water sk	oyant cushion for each	One approved life pre- server or ring buoy for each person on board.
WHISTLE	None.*	One hand, mouth, or power operated, audible at least 1/2 mile.		One power operated, audible at least 1 mile.
FIRE EXTINGUISHER_ PORTABLE When NO fixed fire extinguishing system is installed in machinery space(s).	able fire extinguis outboard motorboa length and not carr if the construction	ype approved hand port- sher. (Not required on at less than 26 feet in rying passengers for hire of such motorboats will rapment of explosive or vapors.)	At least Two B-1 type approved hand portable fire extinguishers; OR At least One B-11 type, approved hand portable fire extinguisher.	At least Three B-1 type approved hand portable fire extinguishers; OR At least One B-1 type Plus One B-11 type approved hand portable fire extinguisher.
When fixed fire extinguishing system is installed in machinery space(s).	None.	None.	At least One B-1 type approved hand portable fire extin- guisher.	At least Two B-1 type approved hand portable fire extinguishers OR At least One B-11 type approved hand portable fire extinguisher.

Fire extinguishers manufactured after 1 January 1965 will be marked, "Marine Type USCG Type Size Approval No. 162-028 "

*NOTE.—Not required by the Motorboat Act of 1940; however, the "Rules of the Road" require these Vessels to sound proper signals.

^{**}NOTE.—Toxic vaporizing-liquid type fire extinguishers, such as those containing carbon tetrachloride or chlorobromomethane, are not accepted as required approved extinguishers on uninspected vessels (private pleasure craft).



INDEX FOR STANDARD PACKAGES

NOTE – BY ORDERING IN UNITS OF STANDARD PACKAGES, YOUR ORDERS COULD BE FILLED AND SHIPPED MUCH FASTER

FIG. NO.	SIZE	PAGE	STANDARD PACKAGE	FIG. NO.	SIZE	PAGE	STANDARD PACKAGE
24	JIZL	44	10	196		45	100*
27		55	10	197		147	5 pr.
28		55	10	211		150	10
33		55	10	212		150	10
34		55	10	218		124	5
36		55	10	219		124	5
43	#1 thru #7	129	10	220		124	5
51		129	10	221		124	5
52		44	10	233		116	10 pr.
60		131	100*	234		9	10
61		131	100*	235		9	10
62		131	100*	236	#1	110	10
66		84	5	236	#3 & #4	110	5
86		84	5	237	#1,#2,#3	110	10
90		131	100*	237	#4	110	5
95	#0 & #1	128	10	239		110	10
100		129	10	243		150	10
101		129	10	253		102	5
105		48	10	254		103	5
114		131	100*	255		49	10
115		131	100*	258		150	10
116		131	100*	263		74	5
117		131	100*	266		74	
118		131	100*	271		149	10 pr.
119	4", 5", 6"	106	5	275		51	10
120		146	5 pr.	295		93	
121		45	100*	298		93	
122		146	5 pr.	304		49	5*
124		74	5	307		137	1 doz
148	OL DESIGN	118	5 sets	310		49	10
149		149	5	315		69	10
155		123	10	316		49	10
156		131	100*	321		48	10
162		86	1 doz.	323		69	5
163		45	100*	324		69	5
64		45	100*	325		133	10 sets
65		45	100*	326		59	12
167		86	1 doz.	328		93	10
178		141	25	330		70	10
184		53	10	334		71	10

*Minimum Quantity



PERKINS MARINE LAMP & NARDWARE CORP.

INDEX FOR STANDARD PACKAGES

FIG. NO. SIZE	PAGE	STANDARD PACKAGE	FIC
335	71	10	524
336	71	10	525
338	69	5	526
339	69	5	526
342	71	5 pr.	528
343	124	5	528
344	109	5	53
346	44	5	544
349	86	1 doz.	540
358	126	20	550
363	74	5	554
366	48	10	550
381	48	10	559
395	130	10	56:
396	135	10	56
398	135	10	56
405	43	5	56
411	137	1 doz.	56
413	120	10	57
413-A	120	5	57
414	74	10	57
414-A	74	10	57
423	111	6	57
424	51	10	57
435	85	10	57
447	111	5	60
454	154	6	60
466 #1 thru #6	134	20	61
468	154	6	61
469	154	10	61
472	43	10	61
476	154	3 kits*	61
477	154	3 kits*	61
490	47	10	62
492	117	10 pr.	62
495	5	10	62
502	117	10 pr.	63
503	100	5	63
505	100	5	64
506	100	10	65
509	100	10	66
515	100	10	67
518	104	5	68
519	45	5	68
520	99	5	69

FIG.	SIZE	PAGE	STANDARD PACKAGE
524		98	5
525		117	10
526	1%", 2"	98	5
526	Balance	98	1
528	¾" thru 2"	98	5
528	2%", 3"	98	1
531		47	10
544-A		105	10
546		106	5 pr.
550		70	10
554		141	25
556		149	5 pr.
559		141	25
562		127	50
564		128	25
565		128	25
566	2", 3", 41/2"	104	10
566	6", 7½"	104	5
572	41/2"	105	10
572	5%", 6%", 8"	105	5
574	410	140	5
575		143	5
576		141	10
577		141	10
578		130	10 pr.
606	#1 & #1%	132	10
606	#2	132	5
610		145	20
611		128	25
612	#1 & #2	132	24
612	#3 thru #6	132	. 12
613	#1 & #2	132	24
613	#3 thru #5	132	12
626		46	5
627		46	5
629	-EI	46	5
634		128	25
635		145	10
647		46	5
659	18	132	25
669		109	5 sets
679		93	10
680		133	
688		48	
692		93	
		00	

*Minimum Quantity



PERKINS MARINE LAMP & DARDWARE CORP.

INDEX FOR STANDARD PACKAGES

FIG. NO. SIZE	PAGE	STANDARD PACKAGE
693	87	10
694	46	5
697	123	10
704	75	5
705	75	5
709	75	5
714	74	5
719	144	10
721	75	5
722	75	5
729	74	5
732-SS	126	10
732 Cad.	126	25
737	74	5
747	44	10
749	43	10
751	43	10
754	126	25
769	123	10
770	144	10
775	113	10
776	143	5
786	51	10
789	68	See page
808	147	5 pr.
826	101	5
827	101	10
841	143	10
842	132	50
861	124	6
863	124	6
881 #0 & #1	127	50
881 #2	127	25
882 #1	127	25
882 #2	127	10
896	131	100*
898	131	100*
900	131	100*
901	131	100*
906	131	100*
907	131	100*
917	131	100*
924	148	10 pr.
925	145	10
929	143	La Contract of the Contract of

FIG. NO. SIZE	STANDARD PAGE PACKAGE
931	69 2
933	134 5 sets
934	144 10
935	144 10
937	144 10
947	140 5
948	139 10
949	139 10
950	148 5 pr.
951-PC	147 5 pr.
951-SC	148 5 pr.
952	146 5 pr.
954	144 10
956	140 10
957	140 5
958	145 10
959	145 10
961	94 10
967	123 10
973	119 5
975	145 10
977	119 5
978	139 10
979	149 10
981	119 5
987	147 5 p
988	147 5 p
989	119 5
990	119 5
991	130 100*
992	119 5
993	119 5
994	130 100*
995	130 100*
996	130 100*
997	130 100*
998	149 10
999	147 5 p
1017	117 5
1041	132 50
1042	132 50
1043	112 10
1051	142 10
1053	140 5
1056	141 25



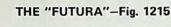
PERKINS MARINE LAMP & HARDWARE CORP.

INDEX FOR STANDARD PACKAGES

		INDEX FO	
FIG. NO. SIZE	PAGE	STANDARD PACKAGE	
058	148	20 pr.	
062	70	5	
063	150	5	
064	150	5	
065	141	10	
069	70	5	
1101	139	10	
1102	139	10	
1103	143	5	
006	145	10	
108	142	5	
1110	145	10	
1112	142	5	
1113	142	5	
1177	141	10	
1179	122	10	
1180	122	10	
188	105	10	
1189	51	10	
190	51	10	
191	51	10	
198	149	10	
199	140	20	
200	104	10	
204	104	10	
207	120	10	
1208	120	10	
1216	142	10	
1216-B	142	10	
1220	143	5	
1221	113	10	
1222	113	10	
1223	106	10 pr.	
1224	112	10 pr.	
1225	112	8	
1226	126	50	
1227	114	10 pr.	
1228	114	10 pr.	
1229	113	10	
1230	5	10	
1231	113	10	
1232	110	10	
1234	113	10	
1235	110	10	
1238	70	10	

FIG.	SIZE	PAGE	STANDARD PACKAGE
1239		5	10
1240		107	10 pr
1241		128	25
1242		127	50
1243		125	10
1244	Big is	113	5
1245		99	5
1246		108	10
1247		123	10
1249	1	130	50
1250	3" & 4%	104	10
1250	6"	104	5
1253		106	10 pr.
1255	#1	128	25
1255	#2	128	10
1256		125	25
1257		106	10 pr.
1261		125	25
1262		114	10 pr.
1263		114	10 pr.
1267		115	10 pr.
1268		115	10 pr.
1269		115	10 pr.
1271		70	10 pr.
1275		100	10
1277		128	25
1285		114	10 pr.
1286		114	10 pr.
1287 1288		140 128	20 25
	10000		
1289		132	25
1292		106	10 pr
1293		146	5 pr
1296		128	25
1297		120	10
1298		120	10
1299		108	10
6400		101	10

*Minimum Quantity



Smooth Attractive Styling Compatible With Our Deck Ventilators - Figs. 866,867, etc. Invisible Mounting Holes in Base, Assembled With One Bolt Inside Staff Socket.

Each	Height Inches	Width	Length Inches	Staff Socket Inches	Weight Pounds
\$8.25	2-3/8	3-3/4	5-1/2	3/4	1-1/4

COLOR

AVAILABLE IN COLORS, SEE ACRY-COLOR SECTION.

THE "FUTURA"-STUDDED-Fig. 1284

Spare Lenses - Specify Fig. 251, \$1.05 each.

With two 12-24 Studs Projecting 2 Inches Complete With Washers and Hex. Nuts.

Each	Height Inches	Width Inches	Length Inches	Staff Socket Inches	Weight Pounds
\$8.80	2-3/8	3-3/4	5-1/2	3/4	1-5/16

THE "HEFTY"-Fig. 1217

A Hefty Light For a Sturdy Boat - They Go Together.

Each	Height Inches	Width Inches	Length Inches	Staff Socket Inches	Weight Pounds
\$8.25	3-3/8	3-5/8	6-3/4	3/4	1-3/8
Spare L	enses - Spec	ify Fig. 259-	AP, \$1.05 eac	h.	

THE "ROCKET"-Fig. 1260

Always a Popular Light With That Clean Forward Look. Invisible Mounting Holes.

Each	Height Inches	Length Overall Inches	Height Lens Inches	Flagpole Socket Inches	Weight Pounds
\$7.75	2-3/8	9-3/4	1-1/2	3/4	1-3/8
Spare Le	enses - Speci	fy Fig. 251, S	1.05 each.		

SPARE PARTS FOR PAGE

Spare Delrin Sockets Fig. 24, \$.75 each. Spare bulbs, see Fig. 337 No. 11 \$.28 each. Flag Staffs, for Figs. 1215, 1217, 1284 see Fig. 1230. \$3.50 Flag Staff for Fig. 1260 see Fig. 1239, \$3.95 each.





Fig. 1215








Fig. 1260



COMBINATION BOW LIGHTS

Zamak Die Castings - Chromium Plated - Red and Green Fresnel Lenses - Delrin Non Corrosive D.C. Electric Socket - Complete with 12 Volt 6 C.P. Bulb - Wired Ready for Splicing

THE "RANGER"-Fig. 1218

Always a popular light for small boats, it has a top rebulbing feature.

	Height	Size Base	Height Lens	Staff Socket	Weight
Each	Inches	Inches	Inches	Inches	Pounds
\$7.50	3-3/8	6-1/4x3-7/8	2-1/2	3/4	3/4

Spare Lenses, Specify Fig. 259-AP, \$1.05 each. AVAILABLE IN SKIN PACK, SEE SKIN PACK SECTION.



Fig. 1218 "RANGER"



THE "GUIDE"-Fig. 1202

Has invisible mounting holes in base. Light quickly assembled with one bolt inside staff socket.

Each	Height Inches	Width	Length Inches	Staff Socket Inches	Weight Pounds
\$9.60	2-3/4	7-1/2	5	3/4	1-5/8

Spare Lenses, Specify Fig. 273, \$1.05 each.



THE "GUIDE"-Fig. 1203

Complete with base flange for quick mounting. 3 screw

Designed with wide contours for modern broad decked boats.

Each	Height Inches	Width	Length	Staff Socket Inches	Weight Pounds
\$10.60	3	7-1/2	5-3/4	3/4	1-3/4

Spare Lenses, Specify Fig. 273, \$1.05 each.

Price does not include flag staff, see Fig. 1239.



Front View

Fig. 1203 With Base Flange

SPARE PARTS FOR PAGE

Spare Delrin Sockets, Fig. 24, \$.75 each. Spare Bulbs, see Fig. 337 No. 11, \$.28 each. Flag Staff for Fig. 1218, see Fig. 1230,\$3.50 each. Flag Staff for Figs. 1202 and 1203, see Fig. 1239, \$3.95 each. Spare rebulbing feature for Fig. 1218, consisting of plate and D. C. Socket, \$1.95 each.



PERKINS MARINE LAMP & HARDWARE GORP:





Fig. 1146
"LITTLE JOE"



Fig. 1160 "SALTY"



Fig. 1236



"LITTLE JOE" COMBINATION BOW LIGHT-Fig. 1146 Zamak Die Casting - Chromium Plated - With 12 Volt, 6

Zamak Die Casting - Chromium Plated - With 12 Volt, 6 C.P. Bulb

Each	Height Inches	Base Inches	Lens Inches	Staff Socket Inches	Weight Ounces
\$6.00	2-1/4	4-3/8x2-3/8	1-7/8	1/2	7

Spare miniature bayonet socket, \$.70 each. Spare lenses, Specify Fig. 232, \$1.05 each. Spare bulbs, see Fig. 56 No. 4, \$.50 each. Flag staff, see Fig. 495. Size No. 1 Available in Skin Pack. See Skin Pack Section.



"SALTY" COMBINATION BOW LIGHT-Fig. 1160

All Brass - Chromium Plated - With 12 Volt, 6 C.P. Bulb

-

Red and Green Fresnel Lenses. Double Contact Electric Socket.

The Flag Staff Socket is removable to permit quick rebulbing.

Each	Height Inches	Length Base Inches	Width Base Inches	Height Lens Inches	Weight Pounds
\$13.75	3	8	4-3/4	2-1/2	5/8

Spare lenses, Specify Fig. 259-AP, \$1.05 each. Spare electric socket, \$1.05 each.

COMBINATION BOW LIGHT-Fig. 1236

Zamak Die Casting — Chromium Plated — Self Contained Battery Type — with Flag Pole Socket and Switch — For Single Cell Flashlight Battery

With red and green fresnel lenses, miniature socket and bulb. Battery not included. Alkaline batteries are recommended for longer life.

Each	Height Inches	Size Base Inches	Height Lens Inches	Staff Socket Inches	Weight Pounds
\$11.25	3-1/2	6-1/4x3-7/8	2-1/2	3/4	1-1/8

Spare lenses, Specify Fig. 259-AP, \$1.05 each. Spare bulb, see Fig. 56, 1.3 volts, \$.75 each.

COMBINATION BOW LIGHT FOR SAIL BOATS-Fig. 1144 Wrought Brass - Electric

For mounting on forward part of mast. Complete with red and green fresnel lenses and double contact electric socket.

Chromium Plated Each	Height Overall Inches	Diam. Body Inches	Height Lens Inches	Weight Pounds
\$12.00	4-3/4	2-3/4	2-1/2	3/8

Spare lenses, Specify Fig. 259-AP, \$1.05 each. Spare electric socket, \$1.20 each.

PERKINS MARINE LAMP & DARDWARE CORP.

FLAG STAFF-Fig. 1239

Zamak Die Casting - Chromium Plated

Attractive structural design adds a great deal of class to the bowlight.

Has neoprene "O" ring for firm grip in staff socket.

Each	Length Overall Inches	of Base Inches	Weight Ounces	
\$3.95	12	3/4	10	
and analyses	10 -1			

Standard package 10 pieces.

FLAG STAFF-Fig. 1230

Ultra Modern Dynaform Taper Design Zamak Die Cast Chromium Plated

Neoprene Rubber "O" Ring in base for holding in Flag Pole socket.

	Length	Diameter	
Each	Overall	Base Inches	Weight Ounces
\$3.50	14	3/4	8

Standard package 10 pieces Also available in Skin Pack. See Skin Pack Section.



Brass Tubing - Chromium Plated

With eyes for flag halyard. Complete with rubber "O" ring for firm fit in socket.

No.	Each	Length Inches	Diam. Base Inches	Weight Ounces
1	\$4.95	14	1/2	3
2	5.50	14	3/4	4
3	5.80	18	3/4	5

Standard package 10 pieces.

WOOD FLAG STAFF-Fig. 496 Solid Mahogany - Varnished

No.	Each	Length Overall Inches	Diam. Base Inches	Weight Ounces	
2	\$ 4.50	14	3/4	2-1/2	
3	5.00	18	3/4	3-1/2	
4	5.65	18	1	5	
5	6.25	24	1	6	
6	9.25	30	1-1/4	9-1/2	
7	11.25	36	1-1/4	14	
8	15.00	48	1-1/4	27	

With brass ferrule, add \$1.15 each. With chromium ferrule, add \$1.50 each.

STERN FLAG STAFF-Fig. 580

Brass - Chromium Plated with Walnut Ball

Complete with base and spring operated button for quick detachment from base.

No.	Each	Length Overall Inches	Diameter Pole Inches	Dimensions Base Inches	Weight Pounds
2	\$10.25	24	3/4	3-3/8×2-1/4	3/4
3	10.75	30	3/4	3-3/8x2-1/4	7/8

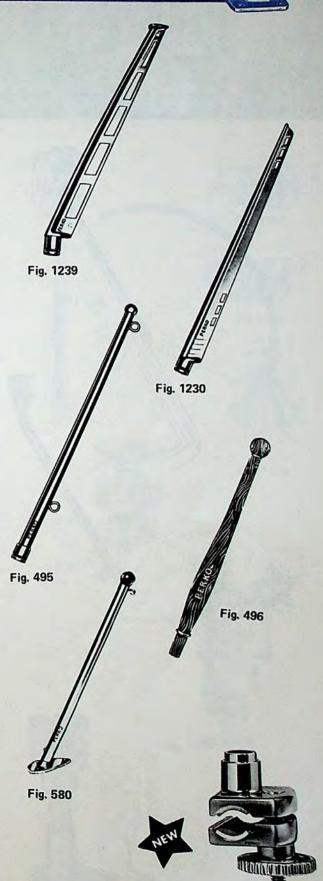
NEW

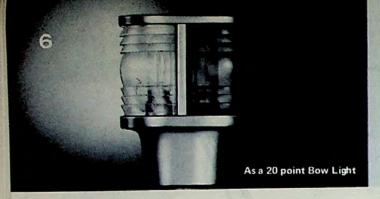
CLAMP-ON FLAG STAFF SOCKET - Fig. 1302

Zamak Die Casting - Chromium Plated

Clamp will fit rails from 1/2" to 7/8" Diameter. Socket is 3/4" I.D. and will accommodate above staffs Fig.495 Nos. 2 and 3, Fig. 496 Nos. 2 and 3 or Fig. 1239.

	Dimensions	Knob	Weight
Each	Inches	Inches	Ounces
\$5.90	2 x 1-3/4	1-3/4	11





COMBINATION BOW

Here's a dual purpose fitting designed with a compartmented globe section each of which contains a bulb. When the forward compartment is illuminated, the light serves as a bow light which easily meets the requirements for a 20 point light mounted at least 3' above the colored side or combination light. When both compartments are illuminated, it serves as a 32 point anchor light visible all round the horizon.

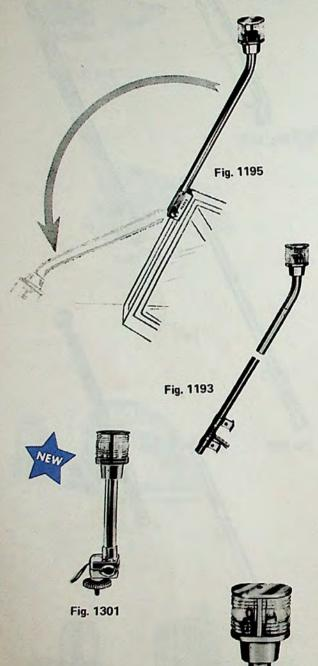


Fig. 1196

FOLD DOWN ASSEMBLY - Fig. 1195

For Windshield Mounting — Brass Pole — Chromium Plated — Stainless Steel Mounting Bracket — Complete with 2 Bulbs, 12

Each	Length Overall Inches	Mounting Bracket Inches	Diameter Tubing Inches	Weight Pounds
\$21.75	20	1-11/16×3	3/4	7/8

Glare Shield for above, see Fig. 1192.

PULL-APART ASSEMBLY - Fig. 1193

For Windshield Mounting — Brass Pole — Chromium Plated — Stainless Steel Mounting Brackets — Cap for Lower Section — Complete with 2 Bulbs, 12 Volt.

Electric connectors are inside tubing.

Contact is made when upper section is mounted.

No.	Length Overall Inches	Each	Bottom Section Inches	Width Brackets Inches	Diameter Tubing Inches	Weight Pounds
2	24	\$24.00	16	1	3/4	1-1/4
3	30	25.00	16	1	3/4	1-1/2

Glare Shield for above, see Fig. 1192.

NEW CLAMP - ON ASSEMBLY - Fig. 1301

For Convertible Top Mounting — Brass Pole — Chromium Plated — Complete with 2 Bulbs, 12 Volt.

Large Knob for easy installation or removal. Adjustable to fit tubing 1/2" to 1".

	Height Above	
	Clamp	Weight
Each	Inches	Pound
\$14.00	7-1/2	1

FIXED ASSEMBLY - Fig. 1196

For Hard Top Mounting – Brass Pole – Chromium Plated – Complete with 2 Bulbs, 12 Volt

No.	Each	Height Overall Inches	Size Base Inches	Weight Pounds
1	\$11.20	6	3×2	3/4
2	12.20	12	3 x 2	1

ELECTRIC LAMP FOR ALL ABOVE SEE FIG. 56 NO.4

LENGTHS OTHER THAN ABOVE, SUPPLIED TO ORDER ONLY, PRICE AND DELIVERY ON APPLICATION, IN MANUFACTURING QUANTITY.

AND ANCHOR LIGHT

This unit saves time and money for builders and do-it-vourself owners. The light is completely wired and color coded for three position switch. Bulbs are 12 volt miniature bayonet type readily obtainable at auto and marine supply stores.

This combination bow and anchor light feature can be supplied immediately in the products appearing below. Other assemblies to meet specific requirements can be made to order. Patent No. 3344264



FOLD DOWN

VARIABLE ANGLE ASSEMBLY - Figs. 1181, 1182 & 1184 For Windshield Mounting - Chromium Plated - Complete with Two 12 Volt Bulbs

This light can be adjusted to suit any probable angle of windshield or top. Bracket is serrated to hold desired angle.

Complete Each	Brackets Only Each	Height Overall Inches	Diameter Tubing Inches	Weight Ounces
\$14.25	\$1.35	13-1/2	3/4	13

Fig. 1181 for flat windshield or horizontal frame, dimensions, Width (A), 2" - Height (B), 5/8".

Fig. 1182 for V-type windshield. Dimensions, Width (A), 2" -Height (B), 5/8".

Fig. 1184 for flat or V-type center posts of windshield, dimensions, Width (A), 5/8" - Height (B), 2-1/4".

MAST ASSEMBLY - Fig. 1183

With Round Flange Mounting Base - Chromium Plated -Complete with Two 12 Volt Bulbs

Each	Height Inches	Diameter Base Inches	Weight Ounces
\$9.45	2-3/4	1-15/16	8

MAST ASSEMBLY - Fig. 1197

For Mounting Into Masthead or Over a Staff - Brass Mounting Tube - Chromium Plated - Complete with Two 12 Volt Bulbs

Each Inches	Inches	Inches	Ounces
\$7.25 3-1/2	3/4	1	6

GLARE SHIELD - Fig. 1192

For Combination Bow and Anchor Lights - 18-8 Stainless Steel

Supplied with 2 stainless steel self tapping screws. Bottom of light is pre-drilled for easy installation of shield.

Each	Dimensions Inches	Weight
\$1.50	4-5/8 x 3-3/8	1-1/4

NOTE-This shield cannot be supplied with Figs. 1183 and 1196 except in manufacturing quantities.

Spare lenses for all above lights, Specify Fig. 278, \$.65 each. Spare Electric Sockets, Miniature Bayonet, \$1.05 each. Three Position Switches, see Fig. 366.

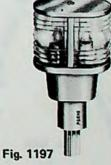




Fig. 1184







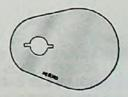

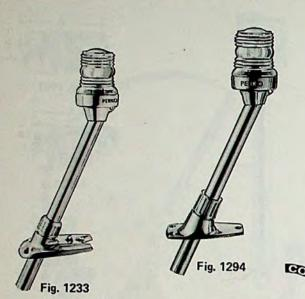


Fig. 1192



STERN POLE LIGHTS FOR DECK MOUNTING



TO COMPLY WITH INLAND RULES ON "WHITE LIGHT AFT"

HIGH INTENSITY FRESNEL GLOBES, 3/4" DIAMETER POLE, CAST METAL BASE AND GLOBE HOLDER ALL DUAL CHROMIUM PLATED*, DELRIN NON-CORROSIVE D.C. ELECTRIC SOCKET. WITH 12 VOLT, 6 C.P. BULB — WIRED

FIGS. 1233, 1233AC AND 1294

Fig. 1233 Has Brass Pole, Chromium Plated Fig. 1233 AC Has Anodyzed Aluminum Pole Fig. 1294 Has Brass Pole, Chromium Plated

Bases and Globe Holders are Zamak Die Castings

Fig. 1233 and 1233 AC. Base, Length 3-3/4", Width 2-1/8" Fig. 1294 Base, Length 3-3/4", Width 1-5/8"

Size No.	Maximum Length Inches	FIG. 1233 Each	FIG. 1233AC Each	FIG. 1294 Each	Weight Pounds
1	20	\$11.00	\$7.00	\$11.00	1-1/8
2	24	11.65	7.40	11.65	1-1/4
3	30	12.70	8.00	12.70	1-1/2
4	36	13.75	8.60	13.75	1-3/4

FIG. 1233 AC. AVAILABLE IN COLORS, SEE ACRY-COLOR SECTION.




FIG. 645 - ALL BRASS

Has Silicon Bronze Globe Holder and Base, Brass Pole, All Polished Chromium Plated.

Base, Length 3 3/4", Width 1 5/8"

Size No.	Maximum Length Inches	Each	Weight Pounds	からか
1	20	\$15.95	1-178	
2	24	16.00	1-1/4	
3	30	17.05	1-1/2	
4	36	18.10	1-3/4	

FIG. 1209 - REMOVABLE - ALL BRASS

Silicon Bronze Globe Holder, Brass Pole and Base, All Polished Chromium Plated.

Has Two Prong Electric Plug in bottom of Pole for Electric Socket in Base. Pole is instantly removable for stowing away.

Connections are tight friction type, no springs.
Supplied with Bronze Cap for Base when Pole is removed.

Base, Length 3-3/8", Width 2-1/4".

Size No.	Length Overall Inches	Each	Weight Pounds
1	20	\$18.35	7/8
2	24	19.00	1
3	30	20.05	1-1/4
4	36	21.10	1-1/2

NOTES—ENTIRE PAGE, SPARE GLOBES SEE FIG. 248-P. SPARE DELRIN ELECTRIC SOCKETS, \$1.25 EACH. SPARE BASES, \$4.95 EACH. SPARE BULBS, FIG. 337 NO. 11, \$.28 EACH.

*DUAL CHROMIUM PLATING MEANS, TWO COATS OF COPPER, ONE COAT OF NICKEL AND TWO COATS OF CHROMIUM.



PERKINS MARINE LAMP & HARDWARE CORP.

FIG. 1206

Base and Globe Holder Are Zamak Die Castings. Delrin Non-Corrosive D.C. Electric.
Pole is Brass, All Chromium Plated
Globe has Magnified Section for Higher Intensity and Greater Distance.

Base, Length 3-3/4", Width 2-1/8"

No.	Maximum Length Inches	Each	Weight Pounds
1	20	\$12.00	1-1/8
2	24	12.65	1-3/8
3	30	13.70	1-3/4
4	36	14.75	2

Flag Pole Socket only \$4.95 each — Spare Electric Sockets, \$1.25 each, Spare Globes, Specify Fig. 229, \$.85 each.

TELESCOPING TYPE—Fig. 1148
Base and Globe Holder are Zamak Die Castings.
Delrin Non-Corrosive D.C. Electric.
Features Same as Fig. 1206 Above.

The vertical height of this light is adjustable from a minimum of 6 inches to a maximum of 52 inches. Illustration shows two adjusting nuts; height can be changed at either point. Light is designed to extend above most obstructions such as navy tops, standing passengers, etc.

Each	Diameter Lower Tubing Inches	Dimensions Base Inches	Weight Pounds
\$19.25	3/4	3-3/4 x 2-1/8	2

ALL BRASS-Fig. 609

Every Metal Part of this Light is Brass. Supplied with Connector. The Globe is High Intensity Fresnel.

No.	Maximum Length Inches	Chromium Plated Each	Weight Pounds
1	20	\$17.75	1-1/4
2	24	18.40	1-1/3
3	30	19.45	1-1/2
4	36	20.50	1-3/4

Spare Globes, see Fig. 604-P. Flag Pole Socket only \$4.95 each.

HALYARD EYES—Figs. 234 & 235 For Metal Flag Poles — White Nylon

For quick attachment of flag. Fits 3/4 inch diameter poles.

Fig. 234, \$.17 each. Fig. 235, \$.65 each. Standard Package, — 20 pieces.

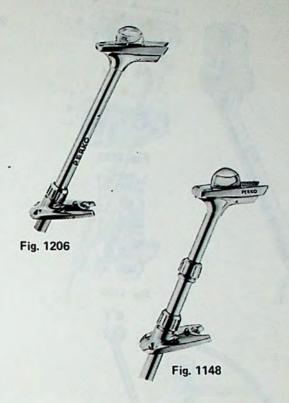






Fig. 234

With Brass Snap Fig. 235

PERKINS MARINE LAMP & HARDWARE CORF

36

Fig. 1134



ia 1135



Fig. 1137

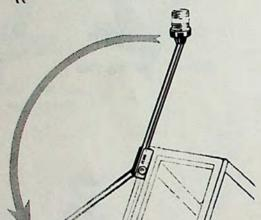




Fig. 1211

Fig. 1258

POLE LIGHTS FOR WINDSHIELD MOUNTING 360 DEGREE CLEAR OR WHITE LIGHT — FOLD DOWN TYPE

FOLD DOWN

VARIABLE ANGLE ASSEMBLY—Figs. 1134, 1135 & 1137

Die Cast Zamak Base and Globe Holder — Brass Pole —
Chromium Plated — Complete with 12 Volt, 6 C.P. Bulb

This light can be adjusted to suit any probable angle of windshield or top. Bracket is serrated to hold desired angle. Electric socket is our Delrin Non-Corrosive type.

Each	Brackets Only Each	Height Overall Inches	Diameter Tubing Inches	Weight Ounces
\$9.00	\$1.50	13-1/2	3/4	13

Fig. 1134 for flat Windshield or Horizontal Frame. Dimensions, Width (A) - 2", Height (B) - 5/8".

Fig. 1135 for V-type Windshield.

Dimensions, Width (A) - 2", Height (B) - 5/8".

Fig. 1137 for flat or V-type Center Posts of Windshield. Dimensions, Width (A) - 5/8", Height (B) - 2-1/4".

FIG. 1258

For Flat or V-Type Windshield

Zamak Globe Holder — Brass Pole — Chromium Plated Stainless Steel Mounting Bracket — Delrin Non-Corrosive D.C. Socket — Complete with 12 Volt, 6 C.P. Bulb

Each	Length Overall Inches	Mounting Bracket Inches	Weight Pounds
\$15.70	20	1-1/16 x 3	7/8
		×	The second second

NEW

CLAMP-ON ASSEMBLY — Fig. 1211

For Convertible Top Mounting — Brass Pole — Chromium Plated — Delrin Non-Corrosive D.C. Socket.

Large Knob For Easy Installation or Removal. Adjustable To Fit Tubing 1/2" to 1".

Clamp Inches	Weight Pounds
7-1/2	1
	Inches

SPARE PARTS

Spare Globes see Fig. 248-P.

Spare Electric Sockets for all above, \$1.25 each.

PERKINS MARINE LAMP & HARDWARE CORF

POLE LIGHT-Fig. 687

For Windshield or Transom Mounting — Chromium Plated 1-3/4 Inch Fresnel Globe — Stainless Steel Brackets — With 12 Volt, 6 C.P. Bulb — Delrin Non-Corrosive D.C. Electric Socket

Wired ready for installation. With adjustable brackets for mounting on transom. Width of bracket is 1 inch. Pole diameter is 3/4 inch.

No.	Length Overall Inches	Each	Weight Pounds
1	20	\$12.00	7/8
2	24	12.65	1
3	30	13.65	1-1/8



"PULL-APART" POLE LIGHT - Fig. 658

For Windshield Mounting — Chromium Plated — With 12 Volt, 6 C.P. Bulb — Stainless Steel Brackets — Delrin Non-Corrosive D.C. Electric Socket

Complete with two mounting brackets, glare shield and waterproof cap for lower portion when disassembled. Pole is 3/4 inch brass tubing. Globe is 1-3/4 inch in diameter, Fig. 248-P. Height of bottom section is 16 inches. Bracket width is 1 inch. Wired ready for installation.

Length Overall Inches	Each	Weight Pounds
24	\$17.20	1-1/4
30	18.25	1-1/2
36	19.25	1-3/4
	Overall Inches 24 30	Overall Inches Each 24 \$17.20 30 18.25



INTERNATIONAL SHIELDS—Figs. 507 & 508 Heavy Gauge Plastic

For use with all lights using the 1-3/4 inch or 2-1/2 inch globe, Figs. 248-P and 250.

Each \$2.90



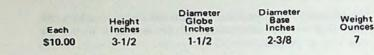


perking marine lamp & hardware corp.

STERN OR ANCHOR LIGHTS FOR TOP OR MAST MOUNTING

360 DEGREE CLEAR OR WHITE LIGHT DELRIN NON-CORROSIVE D.C. ELECTRIC SOCKET

HIGH INTENSITY TYPE—Fig. 404
All Brass — Chromium Plated



Spare Globes, see Fig. 604-P.

STANDARD TYPE-Fig. 422 All Brass — Chromium Plated

No.	Each	Height Inches	Globe Inches	Base Inches	Weight Ounces
1	\$10.65	6	1-3/4	2-3/8	7
3	12.65	12	1-3/4	2-3/8	15

Spare Clear Globes, see Fig. 248-P. With Colored Globes, Fig. 250, add \$2.20 each.





Fig. 404

Fig. 455

ECONOMY TYPE-Fig. 455

Die Cast Zamak - Chromium Plated

No.	Each	Height Inches	Diameter Globe Inches	Size Base Inches	Weight Ounces
1	\$7.25	6	1-3/4	3x2-1/8	12
2	7.85	9	1-3/4	3x2-1/8	15

-*-

Spare and Colored Globes, see above.

STANDARD STREAMLINE TYPE-Fig. 438

All Brass - Chromium Plated

Each	Height Inches	Diameter Globe Inches	Size Base Inches	Weight Ounces
\$11.20	6	1-3/4	3-3/8x2-1/4	6

Spare and Colored Globes, see above.



Die Cast Zamak Top and Base — Brass Tubing — Chromium Plated — Magnifying Globe for High Intensity

Each	Height Inches	Diameter Globe Inches	Size Base Inches	Weight Ounces
\$9.65	12	1-1/2	3x2-1/8	16

Spare Globes, See Fig. 229.



Fig. 421



Fig. 438

Fig. 966

STAINLESS STEEL TYPE-Fig. 966

18-8 No. 304 S.S. — Polished with Clear High Intensity Magnifying Globe

Each	Height Inches	Globe	Base Inches	Weight Ounces	
\$9.00	6	1-1/2	2-1/2	6	

Spare Globes, See Fig. 74-P.



ERKINS MARINE LAMP & HARDWARE CORE



Brass - Chromium Plated - Clear Fresnel Globe - Double **Contact Socket**

No.	Each	Diameter Globe Inches	Height Overall Inches	I.D. Neck Inches	Weight
1	\$8.00	1-3/4	5	3/4	5
2	8.60	2-1/2	5-1/4	3/4	14

Spare Globes No. 1, see Fig. 248-P. Spare Globes No. 2, see Fig. 250.

MAST LIGHTS-Figs. 362 & 371

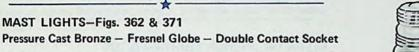


Fig. 362 - Tapped for 1/2 inch pipe. Fig. 371 - Flat base drilled for two flat head screws.

Fig.	Bright Brass Each	Chromium Plated Each	Diam. Globe Inches	Height Overall Inches	Diam. Base Inches	Wt.
362	\$10.75	\$12.50	1-3/4	3-1/4	2-1/8	1/2
371	\$9.50	\$11.50	1-3/4	2-7/8	2-1/8	3/8

Spare Clear Globes see Fig. 248-P With Red, Green, or Blue Globe, add \$2.20 each. See Fig. 250.



All Brass - Chromium Plated - Threaded Fresnel Globe **Bayonet Double Contact Socket**

Each	Diam. Neck Inches	Height Overall Inches	Weight Pounds
\$9.60	1-1/4	4-1/4	1/2

Spare Clear Globes See Fig. 248-P. With Colored Globes, See Fig. 250.

MAST AND YARDARM LIGHT-Fig. 103 Cast Bronze - Plain - Clear Fresnel Globe - Medium Screw

Threaded for 1/2 inch pipe. Will accommodate 15 watt 2-1/8 inch diameter bulb.

Each	Height Overall Inches	Diam. Globe Inches	Wt.
\$12.90	6	3	2

Spare clear globes fig. 249, \$3.85 each. Spare sockets fig. 222, No. 1, \$1.10 each. With double contact socket fig. 276, add \$1.10 each.

MAST LIGHTS-Figs. 488 & 489 Cast Bronze - Plain - Clear Fresnel Globe - Medium Screw

Fig. 489 drilled for mounting on mast truck.

Fig. 488 threaded 1/2 inch I.P.S.

Each	Height Overall Inches	Diam. Base Inches	Size Globe Inches	Opening in Globe Inches	Wt. Lbs.
\$11.50	6	2-5/8	5-1/2×2-5/8	1-7/8	1

Spare clear globes fig. 77, \$3.30 each. With red, green or blue globe, add \$1.35 each. Spare electric sockets see Fig. 222.



Fig. 491



Fig. 362





Fig. 428



Fig. 103



Fig. 488



Fig. 489

PERKINS MARINE LAMP & HARDWARE GORP,



Fig. 112



Fig. 375



Fig. 521



Fig. 309 without Guard



Fig. 145 with Cast Guard

STERN OR ANCHOR LIGHTS-Fig. 112

Cast Bronze — Plain — With Fig. 106 Threaded Globe for Bulb Up to 2-3/8 Inch Diameter Inclusive

Equipped with clear fresnel globe and fig. 222 No. 1 medium screw electric socket.

Each	Height Overall Inches	Diam. Base Inches	Size of Globe Inches	Weight Pounds
\$18.40	8-3/4	3-1/8	5 x 3-1/2	3-3/4

STERN OR ANCHOR LIGHTS-Fig. 375 Cast Bronze

Equipped with 360 degree clear fresnel lens and double contact electric socket. Any height desired can be secured by placing required length of 1 inch brass pipe at joint marked "A". These parts have standard 1 inch pipe thread.

Plain	Chromium	Spare	261	Spare Socket
Bronze	Plated	Fig. 2		Fig. 52
Each	Each	Eac		Each
\$24.00	\$32.00	\$3.	55	\$.60
Height	Diam.	Diam.	Height	Weight
Overall	Base	Body	Lens	
Inches	Inches	Inches	Inches	
7	3-1/2	3-1/2	3-5/16	2-3/4

MAST LIGHTS—Fig. 521 Cast Bronze

Equipped with 360 degree clear fresnel lens and double contact electric socket. Extra long neck.

Pla Bron Eac	nze P	omium lated Each	Spare Lens Fig. 261 Each	Spare So Fig. 5 Each	2
\$19.	.50 \$	26.00	\$3.55	\$.60	
Height Overall Inches	Diam. Body Inches	Height Lens Inches	Inside Length Neck Inches	Inside Diam. Neck Inches	Weight Pounds
6-3/4	3-1/2	3-5/16	2-1/2	1-1/4	2

MAST LIGHTS-Figs. 145 & 309

Cast Bronze — With Medium Screw Socket — Fig. 106 Clear Threaded Globe — For Bulbs up to 2-3/8 Inch Diameter Inclusive

Fig.	Plain Bronze Each	Height Overall Inches	Size Globe Inches	Tapped for Pipe Size Inches	Wt. Lbs.
145	\$24.00	7-3/8	5x3-1/2	1/2	3-1/4
309	15.00	6-1/2	5x3-1/2	1/2	2-1/2

SPARE PARTS - ENTIRE PAGE

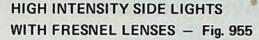
Spare clear globes for Figs. 112, 145, 309, \$4.60 each. Figs. 112, 145, 309 with red, green, blue or amber globes, add \$2.50 each.

Figs. 375, 521 with red, green, blue or amber lens, add \$2.20 each. Spare medium screw sockets for Figs. 112, 145, 309, \$1.10 each. Figs. 112, 145, 309 with D.C. Socket, add \$1.10 each.

Figs. 375, 521 with medium screw socket, add \$2.50 each. Spare guards for Fig. 145, \$8.65 each.



ERKINS MARINE LAMP & HARDWARE CORP.



18-8 No. 304 Stainless Steel - Polished with Non-Corrosive D.C. Bayonet Socket and Stainless Steel Screws. Red and Green Lenses. Meets U.S.C.G. and International Rules of 10 Points, 112-1/2 Degrees.

Equipped with 12 Volt 6 C.P. Bulb Installed 1 Mile Visibility

Fresnel lenses have been proven to be far superior to other types in marine use.

This light has been produced to meet the U.S.C.G. visibility requirements while retaining its small compact size.

Per Pair	Length Inches	Width Inches	Depth Inches	Weight Per Pair Ounces
\$13.75	4-1/8	2-1/4	1-1/2	6

Spare lenses, \$.70 each, Specify Fig. 283. Spare Sockets, \$.75 each.



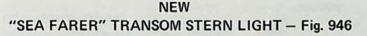
18-8 No. 304 Stainless Steel - Polished - 12 or 32 Volts 12 Points - 135 Degrees - Clear Lens

For Flush Mounting in Transom Visibility Rating 2 Miles Complete with Bulb and Neoprene Installation gasket.

No.	Voltage	Each	Overall Inches	Depth Inches	Weight Pounds
_ 1	12	\$13.00	5-3/16 x 3-3/8	1-1/2	1-1/2
+2	32	13.50	5-3/16 x 3-3/8	1-3/4	1-1/2

Dimensions

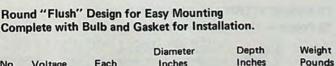
Spare Bulbs, #1 - \$.60 each, #2 - \$.75 each. Spare lens with gasket, \$.85 each, Specify Fig. 284. Spare Nylon Socket assembly, #1 - \$1.00 each, #2 - \$.75 each. Spare Installation Gasket, \$.55 each.




18-8 No. 304 Stainless Steel - Polished - 12 or 32 Volts 12 Points - 135 Degrees - Clear Lens

Round "Flush" Design for Easy Mounting

No.	Voltage	Each	Diameter Inches	Depth Inches	Weight Pounds
1	12	\$8.00	3	1-3/4	3/8
2	32	8.50	3	1-3/4	3/8







END VIEW OF REAR AND OUTLINE OF SOCKET INSTALLATION. DRILL SMALL HOLE FOR WIRE ONLY.





Fig. 939



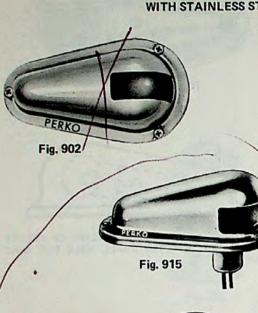
Fig. 946


Spare Bulbs, #1 - \$.28 each, #2 - \$.75 each. Spare Lens with Gasket, \$.85 each. Spare Socket, \$.75 each. Spare Installation Gasket, \$.55 each.




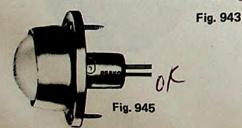
STAINLESS STEEL INTERNATIONAL NAVIGATION LIGHTS

18-8 NO. 304 STAINLESS STEEL — POLISHED
DOUBLE CONTACT BAYONET TYPE ELECTRIC SOCKET
WITH STAINLESS STEEL SELF TAPPING SCREWS FOR MOUNTING









SIDE LIGHTS-Fig. 902

10 Points 112-1/2 Degrees - Red and Green Lenses

For mounting on side of deck house or hull.

Per Pair	Length Inches	Width Inches	Depth Inches	Weight Per Pair Ounces
\$14.00	4	2-1/8	1-1/2	7

SIDE LIGHTS-Fig. 915

10 Points - 112-1/2 Degrees - Red and Green Lenses

For Mounting on Deck or Top of Deck House

Per Pair	Length Inches	Width Inches	Depth Inches	Weight Per Pair Ounces
\$14.00	4	2-1/8	1-1/2	7

BOW LIGHT-Fig. 903

20 Points - 225 Degrees - Clear Lens

Each	Length	Width	Height	Weight
	Inches	Inches	Inches	Ounces
\$7.00	4	2-1/8	1-1/2	3-1/2

COMBINATION BOW LIGHT-Fig. 904

20 Points - 225 Degrees - Red and Green Lenses

Each	Length Inches	Width	Height Inches	Weight Ounces
\$8.00	4	2-1/8	1-1/2	3-1/2

BOW LIGHT-Fig. 943

20 Points - 225 Degrees - Clear Lens


For mounting on vertical surfaces. Especially desirable for sailboats.

Each	Height of Light Inches	Diameter of Base Inches	Diameter of Neck Inches	Length Neck Inches	Weight Ounces
\$5.75	1-3/8	2-1/4	3/4	7/8	3

TRANSOM STERN LIGHT—Fig. 945
12 Points — 135 Degrees — Clear Lens

Each	Height of Light Inches	Diameter of Base Inches	Diameter of Neck Inches	Length Neck Inches	Weight
\$5.75	1-3/8	2-1/4	3/4	7/8	3

Spare Globes, Clear, Red or Green (Fig. 74-P) \$.85 Each.
Spare D.C. Sockets (Fig. 52) \$.60 Each.
Spare Red and Green Special Globe for Fig. 904—\$1.45 Each,
Specify Fig. 296
6 C.P. Bulbs recommended for above lights.



STAINLESS STEEL INTERNATIONAL NAVIGATION LIGHTS

18-8 NO. 304 STAINLESS STEEL – POLISHED DOUBLE CONTACT BAYONET TYPE ELECTRIC SOCKET WITH STAINLESS STEEL SELF TAPPING SCREWS FOR MOUNTING

Height	Diameter	Diameter	Length	Weight
Light	Base	Neck	Neck	Each
Inches	Inches	Inches	Inches	Ounces
1-3/8	2-1/4	3/4	7/8	3

SIDE LIGHTS—Fig. 962 10 Points — 112-1/2 Degrees — Colored Lenses

For mounting on side of deck house or hull.

\$11.25 Per Pair

SIDE LIGHTS-Fig. 963
10 points-112½ Degrees-Colored Lenses

For mounting on deck or top of deck house.

\$11.25 Per Pair

BOW OR MASTHEAD LIGHT—Fig. 964 20 Points — 225 Degrees — Clear Lens

\$5.60 Each

STERN LIGHT—Fig. 965
12 Points — 135 Degrees — Clear Lens

\$5.60 Each

BOW LIGHT—Fig. 944
20 Points — 225 Degrees — Clear Lens
Height Overall 6". Diameter Base 2-1/2". Weight 6 oz.

\$9.00 Each

COMBINATION BOW LIGHT—Fig. 972 20 Points — 225 Degrees — Red and Green Lenses

\$6.35 Each

Spare Globes, Clear, Red or Green (Fig. 74-P) \$.85 Each Spare D.C. Sockets (Fig. 52) \$.60 Each Spare Red and Green Special Globe for Fig. 972—\$1.45 Each. Specify Fig. 296.

6 C.P. Bulbs recommended for above lights.

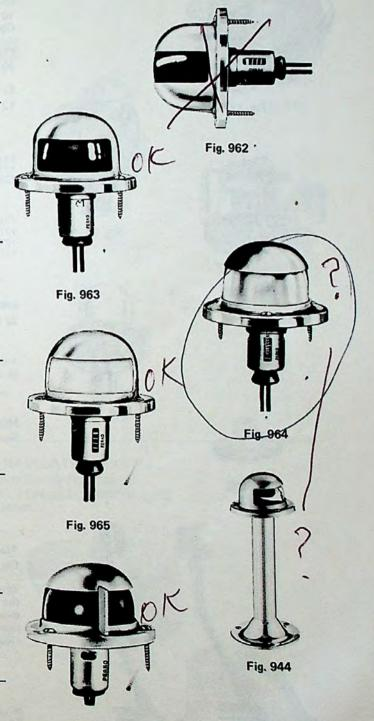


Fig. 972



BKINS MARINE LAMP & HARDWARE CORP

ZAMAK INTERNATIONAL NAVIGATION LIGHTS

ZAMAK DIE CASTINGS - CHROMIUM PLATED DOUBLE CONTACT BAYONET TYPE ELECTRIC SOCKETS WATERTIGHT

Neck Has 1/2 Inch Female Pipe Thread For Mounting On Pipe. Base Drilled for Wood Screws for Mounting Directly to Deck, Cabin Top and Cabin Sides.



Fig. 1278



Fig. 1279



Fig. 1280



Fig. 1281

Fig. 1283



Fig. 938



Fig. 1282

SIDE LIGHTS-Fig. 1278 10 Points - 112-1/2 Degrees Colored Lenses 1 Red and 1 Green

BOW OR MASTHEAD LIGHTS-Fig. 1279 20 Points - 225 Degrees - Clear Lens

STERN LIGHTS-Fig. 1280 12 Points - 135 Degrees - Clear Lens

Fig.	Per Pair	Each	Overall	Overall	Weight Pounds	Per Pair Pounds
1278 1279 1280	\$13.60	\$7.70 7.70	4-7/8	2-5/8	1	2-1/4
Fig.	Height Lens Inches	Lig	ight ght hes	Diam. Flange Inches	Diam. Neck Inches	Length Neck Inches
1278 1279 1280	2-1/8 2-1/8 2-1/8		1/2	2-5/8 2-5/8	7/8 7/8 7/8	1-3/16 1-3/16 1-3/16

Weight

ANCHOR OR RANGE LIGHTS - Fig. 1281 32 Points - 360 Degrees - Clear Lens

Each	Height Lens Inches	Height Light Inches	Diam. Flange Inches	Diameter Neck Inches	Length Neck Inches	Weight Pounds
\$6.00	2-1/8	2-3/8	2-5/8	7/8	1-3/16	5/8

MOUNTING BASE-Fig. 938 For International Lights - Brass

Plain Each	Chromium Plated Each	Diam. Overall Inches	Pipe Thread Inches	Weight Ounces
\$3.00	\$4.50	2-3/8	1/2	3

ADJUSTABLE LIGHTS

Fig. 1282 Bow Light & Fig. 1283 Stern Light

When boats of classes A or 1 operate in international waters, the rules require a 225 degree 20 point clear bow light mounted 36 inches higher than the combination red and green light forward. Also a 135 degree 12 point clear stern light aft. Height is 36 inches.

Each	Height Lens Inches	Dimensions Base Inches	Weight Pounds
\$18.00	2-1/8	3-3/4 x 2-1/8	2-3/4

Mounting base for Figs. 1279, 1280, 1281 see Fig. 938, Spare globes — Clear, Red or Green Fig. 186-P\$1.00 each. Spare D.C. Sockets Fig. 52, \$.60 each.

FIGS. 1278 TO 1281 INCLUSIVE, AVAILABLE IN COLORS, SEE ACRY-COLOR SECTION.



PERKINS MARINE LAMP & HARDWARE CORP.

BRONZE INTERNATIONAL NAVIGATION LIGHTS

CAST BRONZE — PLAIN OR CHROMIUM PLATED DOUBLE CONTACT BAYONET TYPE ELECTRIC SOCKETS WATERTIGHT

Neck Has 1/2" Female Thread for Mounting on Pipe — Drilled for Wood Screws for Mounting Directly to Deck, Cabin Top and Cabin Sides.

SIDE LIGHTS—Fig. 910
10 Points — 112-1/2 Degrees
Colored Lenses 1 Red and 1 Green

Plain Bronze Plated Lens Overall Neck Neck Per Pair Per Pair Sep. 900 S36.00 2-1/8 5 2-5/8 15/16 1-1/4 2-1/2

For mounting on side of deck house or hull.

BOW OR MASTHEAD LIGHTS—Fig. 911 20 Points — 225 Degrees — Clear Lens

STERN LIGHTS—Fig. 912 12 Points — 135 Degrees — Clear Lens

ANCHOR OR RANGE LIGHT—Fig. 913 32 Points — 360 Degrees — Clear Lens

Fig.	Plain Bronze Each	Chromium Plated Each	Height Lens Inches	Weight Each Pounds
911	\$14.50	\$18.00	2-1/8	1-1/8
912	14.50	18.00	2-1/8	1-1/8
913	11.00	13.50	2-1/8	7/8
Fig.	Height Light Inches	Diameter Neck Inches	Diameter Flange Inches	Length Neck Inches
911	2-1/2	7/8	2-5/8	1-3/16
912	2-1/2	7/8	2-5/8	1-3/16
913	2-3/8	7/8	2-5/8	1-3/16

Spare Globes — Clear, Red or Green Fig. 186-P \$1.00 each. Spare D. C. Sockets, Fig. 52, \$.60 each.



Fig. 910



Fig. 911



Fig. 913



Fig. 912

"NAUTIC" INTERNATIONAL NAVIGATION LIGHTS ZAMAK DIE CASTINGS – CHROMIUM PLATED DELRIN DOUBLE CONTACT BAYONET TYPE ELECTRIC SOCKETS FRESNEL LENSES

SIDE LIGHTS — Fig. 1264 10 Points — 112 1/2 Degrees Colored Lenses 1 Red and 1 Green

Per Pair Coverall Overall Inches Coverall Inch

BOW LIGHTS — Fig. 1265 20 Points — 225 Degrees — Clear Lens

Each Inches Inches Inches S6.50 6-1/4 3-7/8 3-1/4 3/4

Spare Lenses, Specify Fig. 301, Red or Green \$1.00 Each, Clear \$2.00 each. Spare Electric Sockets, \$.75 Each.



Fig. 1264



Fig. 1265



ERKINS MARINE LAMP & DARDWARE CORF

"ROYAL" INTERNATIONAL NAVIGATIONAL LIGHTS

SHEET METAL - GALVANIZED STEEL or BRASS BAYONET DOUBLE CONTACT ELECTRIC SOCKET FRESNEL LENSES







Fig. 91

Fig. 99



Fig. 98



COMBINATION BOW LIGHT - Fig. 89 20 Points - 225 Degrees Colored Lenses 1 Red and 1 Green

Galv. Each	Polished Brass Each	Chromium Plated Each	Height Inches	Height Lens Inches	Width Inches	Weight Pounds
\$18.00	\$27.00	\$30.00	3-3/4	3-5/16	4-1/4	1-1/4

SIDE LIGHTS - Fig. 91 10 Points - 112 1/2 Degrees Colored Lenses 1 Red and 1 Green

Class	Galv. Per Pair	Polished Brass Per Pair	Chromium Plated Per Pair	Height Inches	Height Lens Inches	Weight Per Pair Pounds
1	\$26.50	\$43.00	\$48.00	4-1/4	3-5/16	1-3/4
2	27.50	43.50	49.00	5	4-1/4	2
3	29.50	47.50	52.00	6	5-3/16	3
3	29.50	47.50	52.00	0	5-3/10	3

BOW OR MASTHEAD LIGHTS - Fig. 98 20 Points - 225 Degrees - Clear Lens

STERN LIGHTS - Fig. 99 12 Points - 135 Degrees - Clear Lens

Galv. Each	Polished Brass Each	Chromium Plated Each	Height Inches	Height Lens Inches	Weight Pounds
\$13.50	\$21.50	\$24.00	4-1/4	3-7/16	1
13.75	21.75	24.50	5	4-1/4	1-1/2
14.75	23.75	26.00	6	5-3/16	2
	\$13.50 13.75	Galv. Brass Each \$13.50 \$21.50 13.75 21.75	Galv. Each Brass Each Plated Each \$13.50 \$21.50 \$24.00 13.75 21.75 24.50	Galv. Each Brass Each Plated Each Height Inches \$13.50 \$21.50 \$24.00 4-1/4 13.75 21.75 24.50 5	Galv. Each Brass Each Plated Each Inches Height Inches Lens Inches \$13.50 \$21.50 \$24.00 4-1/4 3-7/16 13.75 21.75 24.50 5 4-1/4

NOTES AND SPARE PARTS

Spare double contact adapters -Fig. 138, \$3.85 Each - Specify Class 1, 2 or 3. Figs. 98 and 99 with red, green or amber lens, add \$3.85 Each.

Spare comb. or side lenses, See Fig. 259 Spare clear Bow lenses, See Fig. 256. Spare clear Stern lenses, See Fig. 269.



Fig. 48

BATTERY ANCHOR LIGHT-Fig. 48

All Brass - With Switch and Bulb - Switch Enclosed in Watertight Cover

Uses ordinary 1-1/2 volt dry cell such as Eveready No. 6 or equal. Bulb is Fig. 53, 1.35 volts, .06 amps.

Polished Brass Each	Chromium Plated Each	Height Inches	Diam. Base Inches	Weight Pounds
\$27.00	\$31.75	10-1/2	3	1-1/4

With battery, add \$3.00 each. With red, green or blue globe, add \$1.10 each. Spare globes, see Fig. 250 Spare bulbs, \$.48 each.

PERKINS MARINE LAMP & HARDWARE CORP.

NAVIGATION LIGHTS WITH FRONT DOOR

SHEET METAL — GALVANIZED STEEL OR BRASS
OIL OR ELECTRIC
ELECTRIC SOCKET IS BAYONET DOUBLE CONTACT TYPE

COMBINATION BOW LIGHT-Fig. 0-1

20 Points - 225 Degrees
Red and Green Fresnel Lenses

Galvanized Each	Polished Brass Each	Height Less Ring Inches	Base Dimensions Inches	Height Lens Inches	Weight Pounds
\$30.00	\$40.00	9-3/8	5×5-1/2	3-5/16	3-5/8

SIDE LIGHTS-Figs. 0-4 and 0-8

10 Points — 112½ Degrees Red and Green Fresnel Lenses

Fig.	Galv. Per Pair	Polished Brass Per Pair	Height Less Ring Inches	Base Dimensions Inches	Height Lens Inches	Weight Per Pair Pounds
0-4	\$53.00	\$76.00	10-1/2	5-1/4×5-1/4	4-1/4	6-1/4
0-8	56.00	79.00	12-1/4	5-5/8×5-5/8	5-3/16	8

BOW LIGHTS-Figs. 0-5 and 0-9

20 Points — 225 Degrees Clear Fresnel Lens

Fig.	Galv. Each	Polished Brass Each	Height Less Ring Inches	Base Dimensions Inches	Height Lens Inches	Weight
0-5	\$26.50	\$38.00	10-1/2	5 x5-1/2	4-1/4	3
0-9	28.00	39.50	12-1/4	5-1/2x6-1/8	5-3/16	4
NOT	E: The abo	ove area of	isibility app	lies only to ele	ctric bow	lights.

SIDE LIGHTS-Figs. 0-40 and 0-80

10 Points - 112½ Degrees - Electric Only Red and Green Fresnel Lenses

Fig.	Galv. Per Pair	Polished Brass Per Pair	Height Less Ring Inches	Base Dimensions Inches	Height Lens Inches	Weight Per Pair Pounds
0-40	\$37.00	\$57.00	7-1/4	5-1/8x5-1/8	4-1/4	5-1/2
0-80	40.00	60.00	8-1/2	5-5/8x5-5/8	5-3/16	7

BOW LIGHTS-Figs. 0-50 and 0-90

20 Points — 225 Degrees — Electric Only Clear Fresnel Lens

Fig.	Galv. Each	Polished Brass Each	Height Less Ring Inches	Base Dimensions Inches	Height Lens Inches	Weight Pounds
0-50	\$18.50	\$28.50	7-3/8	5 x5-1/2	4-1/4	2-3/4
0.00	20.00	20.00	8-1/2	5-1/2x6-1/8	5-3/16	4



Fig. 0-1



Fig. 0-5 - Class 2 Fig. 0-9 - Class 3



Fig. 0-50 - Class 2 Fig. 0-90 - Class 3



Fig. 0-4 - Class 2

Fig. 0-8 - Class 3

Fig. 0-40 - Class 2 Fig. 0-80 - Class 3

NOTES AND SPARE PARTS

Figs. 0-1, 0-4, 0-5, 0-8, 0-9, Specify oil or electric otherwise oil only will be shipped.

Bow lights with red, green, blue or amber lens, add \$3.85 each.

Fig. 09 not available in red.

Spare comb. or side lenses, see Fig. 259.

Spare clear bow lenses, see Fig. 260.

Spare oil founts, \$3.85 each.

Spare oil burners, see Fig. 246.

Spare oil wicks, see Fig. 302.

Spare electric sockets, see Fig. 276.

Spare electric socket supports, \$1.20 each.

Spare mounting brackets, \$1.90 each.

These lights are not supplied with medium screw socket.



PERKINS MARINE LAMP & HARDWARE GORP.

NAVIGATION LIGHTS WITH BOTTOM OPENING

SHEET METAL — GALVANIZED STEEL OR BRASS
OIL OR ELECTRIC — SPRING TYPE FOUNT
ELECTRIC SOCKET IS BAYONET DOUBLE CONTACT OR MEDIUM SCREW TYPE



Fig. 1



Fig. 17 Class 2 Fig. 19 Class 3



Fig. 18 Class 2 Fig. 20 Class 3



Fig. 97 Class 2 Fig. 102 Class 3



Fig. 4

SPARE PARTS

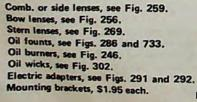




Fig. 5

COMBINATION BOW LIGHT-Fig. 1

20 Point - 225 Degrees - Red and Green Fresnel Lenses

Fig.		Galvanized Each	Polished Brass Each	Height Inches	Lens	Weight Pounds
1	Oil	\$23.00	\$34.50	9	3-5/16	2-5/8

Double Contact Electric-Specify Fig. 1-A

This light will not accommodate medium screw socket for navigational purposes.

SIDE LIGHTS-Figs. 17 and 19

10 Points - 112-1/2 Degrees - Red and Green Fresnel Lenses

Fig.		Galvanized Per Pair	Polished Brass Per Pair	Height Inches	Lens Inches	Weight Pounds
17	Oil	\$41.00	\$63.50	10-1/2	4-1/4	5-1/2
19	Oil	42.50	69.00	12-1/2	5-3/16	7-1/2

Double Contact Electric—Specify Fig. 17-A or 19-A Medium Screw Electric—Specify Fig. 17-B or 19-B

BOW LIGHTS-Figs. 18 and 20

20 Points - 225 Degrees - Clear Fresnel Lens

Fig.		Galvanized Each	Polished Brass Each	Height Inches	Height Lens Inches	Weight Pounds
18	Oil	\$20.50	\$31.75	10-1/2	4-1/4	3
20	Oil	21.25	34.50	12-1/2	5-3/16	3-1/2

Double Contact Electric—Specify Fig. 18-A or 20-A Medium Screw Electric—Specify Fig. 18-B or 20-B

STERN LIGHTS-Figs. 97 and 102

12 Points - 135 Degrees - Clear Fresnel Lens

Fig.		Galvanized Each	Polished Brass Each	Height Inches	Lens Inches	Weight Pounds
97	Oil	\$20.50	\$31.75	10-1/2	4-1/4	3
102	Oil	21.25	34.50	12-1/2	5-3/16	3-1/2

Double Contact Electric—Specify Fig. 97-A or 102-A Medium Screw Electric—Specify Fig. 97-B or 102-B

SIDE LIGHTS-Fig. 4

10 Points — 112-1/2 Degrees — Electric Only — Red and Green Fresnel Lenses

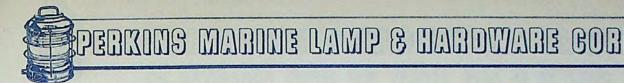
Class	Galvanized Per Pair	Polished Brass Per Pair	Height Inches	Height Lens Inches	Weight Per Pair Pounds
2	\$33.00	\$54.00	7-1/4	4-1/4	5
3	35.00	61.00	8-1/2	5-3/16	7

BOW LIGHTS-Fig. 5

20 Points - 225 Degrees - Electric Only - Clear Fresnel Lens

Class	Galvanized Each	Polished Brass Each	Height Inches	Height Lens Inches	Weight Pounds Each
2	\$16.50	\$27.00	7-1/4	4-1/4	2-1/2
3	17.50	30.50	8-1/2	5-3/16	3-1/4

Bow or Stern Lights with red, green or amber lens, add \$3.85 each. Figs. 20 and 102 not available in red. Figs. 4 and 5 supplied with double contact socket unless medium screw is specified.



ANCHOR LIGHT-Fig. 0-2

32 Points — 360 Degrees — Clear Fresnel Lens — Oil or Electric

Galvanized Each	Polished Brass Each	Height Inches	Diam. Base Inches	Height Lens Inches	Weight Pounds
\$15.65	\$23.00	8-5/8	4-1/2	3-5/16	2

For Double Contact Electric—Specify Fig. 0-2A. For navigational purposes this light will not accommodate a medium screw socket.



Fig. 0-2 Junior

ANCHOR LIGHT-Fig. 0-6

32 Points — 360 Degrees — Clear Fresnel Lens — Oil or Electric

Galvanized Each	Polished Brass Each	Height Inches	Diam. Base Inches	Height Lens Inches	Weight Pounds
\$19.50	\$31.00	11-3/4	5-5/8	4-1/4	3

For Double Contact Electric—Specify Fig. 0-6A. For Medium Screw Electric—Specify Fig. 0-6B.



Fig. 0-6 Senior

NAVY OR LIFE BOAT LANTERN—Fig. 49 Oil Burning — Hinged Top — Clear Globe

Galvanized Each	Polished Brass Each	Height Inches	Size of Globe Inches	Weigh
\$29.50	\$37.50	11	4x6-1/2	3

SAIL BOAT SIDE LIGHTS-Fig. 69

10 Points - 112-1/2 Degrees - Red and Green Fresnel Lenses

Galvanized Per Pair	Polished Brass Per Pair	Height Lens Inches	Extreme Height Inches	Diam. of Base Inches	Weight Per Pair Pounds
\$40.00	\$57.00	3-5/16	9	4-1/4	4

For Double Contact Electric-Specify Fig. 69-A.



Fig. 49



Fig. 69

NOTES AND SPARE PARTS

Figs. 0-2 and 0-6, with red, green or amber lens, add \$3.85 each.
Fig. 49 with red, green or blue globe, add \$2.45 each.
Spare lenses for Figs. 0-2 and 0-6, see Fig. 261.
Spare lenses for Fig. 69, see Fig. 259.
Spare globes for Fig. 49, see Fig. 262.
Spare founts or adapters for Figs. 0-2 and 69, see Figs. 287 and 293.

Spare founts or adapters for Figs. 0-6 and 49, see Figs. 286, 291 and 292.

Spare burners for Figs. 0-2 and 69, see Fig. 246 No. 0. Spare burners for Fig. 0-6 and 49, see Fig. 246 No. 1.

erins maring lamp & hardware corp

ELECTRIC NAVIGATION LIGHTS FOR VESSELS OVER 65 FT. LONG Waterproof — Cast Bronze Rebulbing Cap — Terminal Tubes Mogul 3-Wire Phenolic Sockets Fig. 270 For Double Filament Bulbs Size No. 2 Brass Listed in U.S.C.G. — 293 — Misc. Electrical Equipment List



Fig. 1150



Fig. 1151



Fig. 1152



Fig. 1153 Fig. 1154

Recommended For Size Vessel
No. 1 — 65 to 150 Ft,
No. 2 — 150 to 300 Ft,
No. 3 — Over 300 Ft.

SIDE LIGHTS-Fig. 1150

112-1/2 Degree Red and Green Lenses — 10 Point — With Bracket For Mounting

No.	Gal- vanized Steel Per Pair	Plain Brass Per Pair	Polished Brass Per Pair	Fig. 259 Height Inches	Height Less Handle Inches	Weight Per Pair Pounds
1	\$157.00	\$218.00	\$240.00	6-3/4	11-1/4	16-1/4
2	200.00	268.00	294.00	7-1/2	13-1/4	24
3	235.00	308.00	340.00	8-1/2	15-1/2	30-1/4

MASTHEAD, RANGE AND TOWING LIGHTS—Fig. 1151 225 Degree Clear Lens — 20 Point — With Four Lugs For Mounting

No.	Gal- vanized Steel Each	Plain Brass Each	Polished Brass Each	Fig. 256 Height Inches	Height Less Handle Inches	Weight Each Pounds
1	\$ 78.50	\$109.00	\$120.00	6-3/4	11-1/4	9-1/2
2	100.00	134.00	147.00	7-1/2	13-1/4	14
3	117.50	154.00	170.00	8-1/2	15-1/2	19

With red or green lens (special purpose), add \$13.00 each. With amber lens in Sizes No. 1 and 2 only, add \$13.00 each.

STERN LIGHTS-Fig. 1152

135 Degree Clear Lens - 12 Point - With Four Lugs For Mounting

No.	Gal- vanized Steel Each	Plain Brass Each	Polished Brass Each	Fig. 269 Height Inches	Height Less Handle Inches	Weight Each Pounds
1	\$ 78.50	\$109.00	\$120.00	6-3/4	11-1/4	8-1/2
2	100.00	134.00	147.00	7-1/2	13-1/4	11
3	117.50	154.00	170.00	8-1/2	15-1/2	14-1/2

With red or green lens (special purpose) add \$13.00 each. With 45 degree red lens (for suction dredges) add \$18.00 each. With amber lens in Sizes No. 1 and 2 only, add \$13.00 each.

ANCHOR LIGHTS-Fig. 1153

360 Degree Clear Lens - 32 Point - With Four Lashing Eyes and Wire Guard

No.	Gal- vanized Steel Each	Plain Brass Each	Polished Brass Each	Lens Fig. 261 Height Inches	Height Less Handle Inches	Weight Each Pounds
1	\$ 78.50	\$109.00	\$120.00	6-3/4	10-1/2	10
2	100.00	134.00	147.00	7-1/8	12-3/4	14-1/4
3	117.50	154.00	170.00	8-1/2	14-5/8	20-1/4

BREAKDOWN LIGHTS-Fig. 1154

360 Degree Red Lens - 32 Point - With Four Lashing Eyes and Wire Guard

No.	Gal- vanized Steel Each	Plain Brass Each	Polished Brass Each	Fig. 261 Height Inches	Height Less Handle Inches	Weight Each Pounds
1	\$ 87.50	\$118.00	\$129.00	6-3/4	10-1/2	10
2.	109.50	143.50	156.50	7-1/8	12-3/4	14-1/4
3	130.50	167.00	183.00	8-1/2	14-5/8	20-1/4

NOTES

Above prices do not include bulbs. For double filament bulbs see Fig. 532. With medium screw phenolic sockets Fig. 346, deduct \$1.00 each. Spare cast bronze watertight caps with gasket, diameter overall 5-3/4", diameter across thread 5", \$10.50 each. Spare mounting brackets, No. 1 - \$1.90 each. Nos. 2 and 3, \$2.85 each.



PERKINS MARINE LAMP & HARDWARE CORP.

OIL NAVIGATION LIGHTS FOR VESSELS OVER 65 FT. LONG

American Improved Hinged Top - Bottom Opening

SWIVEL FOUNT FIG. 282 - HINGED BURNER FIG. 242 - LIP CHIMNEY FIG. 267 - FLAT WICK FIG. 302

SIDE LIGHTS-Fig. 1155

112-1/2 Degree Red and Green Lenses — 10 Point — With Bracket For Mounting

No.	Gal- vanized Steel Per Pair	Plain Brass Per Pair	Polished Brass Per Pair	Lens Fig. 259 Height Inches	Height Less Handle Inches	Weight Per Pair Pounds
0	\$147.00	\$205.00	\$224.00	5-1/2	13-3/4	14
1	157.00	218.00	240.00	6-3/4	15	16
2	200.00	268.00	294.00	7-1/2	17-1/2	25
3	235.00	308.00	340.00	8-1/2	19-3/4	35
3	235.00	308.00	340.00	8-1/2	19-3/4	35

MASTHEAD, RANGE AND TOWING LIGHTS—Fig. 1156 225 Degree Clear Lens — 20 Point — With Four Lugs For Mounting

No.	Gal- vanized Steel Each	Plain Brass Each	Polished Brass Each	Fig. 256 Height Inches	Height Less Handle Inches	Weight Each Pounds
0	\$ 73.50	\$102.50	\$112.00	5-1/2	13-3/4	8
1	78.50	109.00	120.00	6-3/4	15	8-3/4
2	100.00	134.00	147.00	7-1/2	17-1/2	15
3	117.50	154.00	170.00	8-1/2	19-3/4	20

With red or green lens (special purpose), add \$13.00 each. With amber lens Sizes No. 0, 1 and 2 only, add \$13.00 each.

STERN LIGHTS-Fig. 1157

135 Degree Clear Lens — 12 Point — With Four Lugs For Mounting

/eight Each ounds
7
8
1
7
E

With red or green lens (special purpose), add \$13.00 each. With 45 degree lens (for suction dredges), add \$18.00 each. With amber lens Sizes 0, 1 and 2 only, add \$13.00 each.

ANCHOR LIGHTS-Fig. 1158

360 Degree Clear Lens - 32 Point - With Four Lashing Eyes And Wire Guard

Gal- vanized Steel Each	Plain Brass Each	Polished Brass Each	Lens Fig. 261 Height Inches	Height Less Handle Inches	Weight Each Pounds
\$ 73.50	\$102.50	\$112.00	5-1/2	13-1/4	8-3/4
78.50	109.00	120.00	6-3/4	14-1/2	10
100.00	134.00	147.00	7-1/8	17-1/4	17
117.50	154.00	170.00	8-1/2	19-3/4	23
	vanized Steel Each \$ 73.50 78.50 100.00	vanized Steel Brass Each Each Each S 73.50 \$102.50 78.50 109.00 100.00 134.00	vanized Steel Plain Brass Each Polished Brass Each \$ 73.50 \$102.50 \$112.00 78.50 109.00 120.00 100.00 134.00 147.00	Galvanized Plain Polished 261 Steel Brass Brass Height Each Each Each Each Inches \$73.50 \$102.50 \$112.00 5-1/2 78.50 109.00 120.00 6-3/4 100.00 134.00 147.00 7-1/8	Gal- vanized Plain Polished Steel Brass Each Each Each Each Each Each Each Each

BREAKDOWN LIGHTS-Fig. 1159

360 Degree Red Lens - 32 Point - With Four Lashing Eyes And Wire Guard

No.	Gal- vanized Steel Each	Plain Brass Each	Polished Brass Each	Lens Fig. 261 Height Inches	Height Less Handle Inches	Weight Each Pounds
0	\$ 80.00	\$109.00	\$118.50	5-1/2	13-1/4	8-3/4
1	87.50	118.00	129.00	6-3/4	14-1/2	10
2	109.50	143.50	156.50	7-1/8	17-1/4	17
3	130.50	167.00	183.00	8-1/2	19-3/4	23

ELECTRIC ONLY

With Fig. 288 Medium Screw Adapter, use above prices. With Fig. 1082 3 Wire Mogul Adapter, add \$4.40 each. OIL AND ELECTRIC

With Fig. 288 Medium Screw Adapter, add \$8.35 each. With Fig. 1082 3 Wire Mogul Adapter, add \$12.50 each.







Fig. 1155



Fig. 1157



Fig. 1158 Fig. 1159



Recommended For Size Vessel

No. 0 - 65 to 90 Ft.

No. 1 - 90 to 150 Ft.

No. 2 - 150 to 300 Ft.

No. 3 - Over 300 Ft.



ELECTRIC NAVIGATION LIGHTS FOR VESSELS OVER 65 FT. LONG

Flat Top Style - Bottom Opening MEDIUM SCREW 2 WIRE PHENOLIC ADAPTER FIG. 288 FOR SINGLE FILAMENT BULBS



Fig. 30



Fig. 983



SIDE LIGHTS-Fig. 30 112-1/2 Degree Red And Green Lenses - 10 Point - With **Bracket For Mounting**

No.	Gal- vanized Steel Per Pair	Plain Brass Per Pair	Polished Brass Per Pair	Fig. 259 Height Inches	Height Less Handle Inches	Weight Per Pair Pounds
	\$120.00	\$174.00	\$192.00	5-1/2	10-1/2	10-1/2
0	126.00	185.00	204.00	6-3/4	11-3/8	12
1		230.00	256.00	7-1/2	13-1/4	21
2	160.00	230.00	250.00	1-1/2	15-17-	

MASTHEAD, RANGE AND TOWING LIGHTS-Fig. 983 225 Degree Clear Lens - 20 Point - With Four Lugs For Mounting

No.	Gal- vanized Steel Each	Plain Brass Each	Polished Brass Each	Lens Fig. 256 Height Inches	Height Less Handle Inches	Weight Each Pounds
0 1 2	\$60.00	\$ 87.00	\$ 96.00	5-1/2	10-1/2	6-3/4
	63.00	92.50	102.00	6-3/4	11-3/8	7-1/2
	80.00	115.00	128.00	7-1/2	13-1/4	12-1/4

With red or green lens (special purpose), add \$13.00 each. With amber lens, add \$13.00 each.



Fig. 986

STERN LIGHTS-Fig. 986

135 Degree Clear Lens - 12 Point - With Four Lugs For Mounting

No.	Gal- vanized Steel Each	Plain Brass Each	Polished Brass Each	Fig. 269 Height Inches	Height Less Handle Inches	Weight Each Pounds
0	\$60.00	\$ 87.00	\$ 96.00	5-1/2	10-1/2	5-3/4
1	63.00	92.50	102.00	6-3/4	11-3/8	6-1/4
2	80.00	115.00	128.00	7-1/2	13-1/4	9-1/2

With red or green lens (special purpose) add \$13.00 each. With 45 degree red lens (for suction dredges) add \$18.00 each. With amber lens, add \$13.00 each.



Fig. 32 Fig. 84

ANCHOR LIGHTS-Fig. 32

360 Degree Clear Lens - 32 Point - With Four Lashing Eyes And Wire Guard

-*-

No.	Gal- vanized Steel Each	Plain Brass Each	Polished Brass Each	Fig. 261 Height Inches	Height Less Handle Inches	Weight Each Pounds
0	\$60.00	\$ 87.00	\$ 96.00	5-1/2	9-1/4	7-1/2
1	63.00	92.50	102.00	6-3/4	10-1/4	8-1/2
2	80.00	115.00	128.00	7-1/8	13	12-3/4

BREAKDOWN LIGHTS-Fig. 84

360 Degree Red Lens - 32 Point - With Four Lashing Eyes And Wire Guard

No.	Gal- vanized Steel Each	Plain Brass Each	Polished Brass Each	Lens Fig. 261 Height Inches	Height Less Handle Inches	Weight Each Pounds
0	\$66.50	\$ 93.50	\$102.50	5-1/2	9-1/4	7-1/2
1	72.00	101.50	111.50	6-3/4	10-1/4	8-1/2
2	89.50	124.50	137.00	7-1/8	13	12-3/4

NOTES

Above prices do not include bulbs. With 3 wire mogul adapter Fig. 1082 for double filament bulb, add \$4.40 each.

Recommended For Size Vessel No. 0 - 65 to 90 Ft. No. 1 - 90 to 150 Ft. No. 2 - 150 to 300 Ft.



ERKINS MARINE LAMP & HARDWARE CORP.

OIL NAVIGATION LIGHTS FOR VESSELS OVER 65 FT. LONG

Turret Top - Bottom Opening

SWIVEL FOUNT FIG. 282 - HINGED BURNER FIG. 242 - LIP CHIMNEY FIG. 267 - FLAT WICK FIG. 302

SIDE LIGHTS-Fig. 21

112-1/2 Degree Red And Green Lenses - 10 Point - With **Bracket For Mounting**

Fig. Height 259 Less Weight eight Ring Per Pair oches Inches Pounds
-1/2 14 12-1/2
-3/4 15 13-1/2
-1/2 18-1/2 22

MASTHEAD, RANGE AND TOWING LIGHTS-Fig. 982 225 Degree Clear Lens - 20 Point - With Four Lugs For Mounting

No.	Gal- vanized Steel Each	Plain Brass Each	Polished Brass Each	Fig. 256 Height Inches	Height Less Ring Inches	Weight Each Pounds
0	\$60.00	\$ 87.00	\$ 96.00	5-1/2	14	7-1/2
1	63.00	92.50	102.00	6-3/4	15	8
2	80.00	115.00	128.00	7-1/2	18-1/2	14

With red or green lens (special purpose), add \$13.00 each. With amber lens, add \$13.00 each.



135 Degree Clear Lens - 12 Point - With Four Lugs For Mounting

No.	Gal- vanized Steel Each	Plain Brass Each	Polished Brass Each	Lens Fig. 269 Height Inches	Height Less Ring Inches	Weight Each Pounds
0	\$60.00	\$ 87.00	\$ 96.00	5-1/2	14	6
1	63.00	92.50	102.00	6-3/4	15	6-1/2
2	80.00	115.00	128.00	7-1/2	18-1/2	10-1/2

With red or green lens (special purpose), add \$13.00 each. With 45 degree red lens (for suction dredges), add \$18.00 each. With amber lens add \$13.00 each.

ANCHOR LIGHTS-Fig. 23

360 Degree Clear Lens - 32 Point - With Four Lashing Eyes And Wire Guard

Gal- vanized Steel Each	Plain Brass Each	Polished Brass Each	Fig. 261 Height Inches	Height Less Ring Inches	Weight Each Pounds
\$60.00	\$ 87.00	\$ 96.00	5-1/2	13-3/8	7-1/2
63.00	92.50	102.00	6-3/4	14-3/8	9
80.00	115.00	128.00	7-1/8	17-1/2	14
	steel Each \$60.00	vanized Steel Brass Each Brass Each S60.00 \$ 87.00 63.00 92.50	vanized Steel Plain Brass Each Polished Brass Each \$60.00 \$ 87.00 \$ 96.00 63.00 92.50 102.00	Gal- vanized Plain Polished 261 Steel Brass Brass Height Each Each Each Inches \$60.00 \$87.00 \$96.00 5-1/2 63.00 92.50 102.00 6-3/4	Gal- vanized Plain Polished 261 Less Steel Brass Brass Height Ring Each Each Inches Inches \$60.00 \$87.00 \$96.00 5-1/2 13-3/8 63.00 92.50 102.00 6-3/4 14-3/8

BREAKDOWN LIGHTS-Fig. 129

360 Degree Red Lens - 32 Point - With Four Lashing Eyes And Wire Guard

No.	Gal- vanized Steel Each	Plain Brass Each	Polished Brass Each	Lens Fig. 261 Height Inches	Height Less Ring Inches	Weight Each Pounds
0	\$66.50	\$ 93.50	\$102.50	5-1/2	13-3/8	7-1/2
1	72.00	101.50	111.50	6-3/4	14-3/8	9
2	90 50	124 EO	127.00	7.1/9	17 1/2	14

ELECTRIC ONLY
With Fig. 288 Medium Screw Adapter, use above prices.
With Fig. 1082 3 Wire Mogul Adapter, add \$4.40 each.
OIL AND ELECTRIC
With Fig. 288 Medium Screw Adapter, add \$8.35 each.

With Fig. 1082 3 Wire Mogul Adapter, add \$12.50 each.




Fig. 21



Fig. 982



Fig. 985




Fig. 23 or 129


Recommended For Size Vessel No. 0 - 65 to 90 Ft. No. 1 - 90 to 150 Ft. No. 2 - 150 to 300 Ft.

PERKINS MARINE LAMP & HARDWARE CORP.










20 Point - 225^o Fig. 1165



Fig. 1172-P Fig. 1172-S



Fig. 1169-Clear Fig. 1170-Red



TWO LENS NAVIGATION LIGHTS FOR SHIPS

Per I.E.E.E. Specification No. 45 Section 34 Paragraph 34.01

— Watertight — Electric Only — Cast Bronze — Listed in U.S.C.G. — 293 — Misc. Electrical Equipment List

Two individual lights in one body. Each section contains a Fresnel Lens, a medium screw phenolic socket for single filament lamp and a watertight cap for relamping and cleaning. A watertight terminal tube for cable entrance to each section and shields for light angle are included.

Fig.	D	escription	of Light	Each	
1164-P	Side Light	- Port - Red	112-1/2	\$182.00	
1164-S	Side Light	- Starboard - Green	112-1/2	182.00	
1165	Masthead, I	Range	225	172.00	
1166	Stern - Cle	ar	135	172.00	
1167	Anchor - 0	Clear	360 360	162.00	
1168				180.00	
	Height Overall Inches	Height Lens Inches	Weight Pounds		
	18	6-3/4	30		

FIGS. 1165 OR 1166 WITH COLORED LENSES, RED OR GREEN, ADD \$13.00 EACH LIGHT.

SINGLE LENS LIGHTS

Per Above Specifications - Cast Bronze

Fig.		Description	Degrees of Light	Each	
1169	Anchor -	Clear	360	\$ 97.00	
1170	Breakdow		360	106.00	
1172-P		t - Port - Red	112-1/2	109.00	
1172-S		t - Starboard - Green	112-1/2	109.00	
1173	Masthead				
	Towing -		225	106.00	
1174	Stern - C		135	106.00	
0	eight verall	Height Lens	Weight		
- 1)	nches	Inches	Pounds		
	10	6-3/4	14-1/2		

FIGS. 1173 OR 1174 WITH COLORED LENS, RED OR GREEN, ADD \$9.00 EACH.

With 3 wire mogul socket, special construction add \$26.50 each.

PORTABLE SIGNAL LIGHT FIG. 412

Cast Bronze

32 Point - 360 Degrees - Clear Lens Medium Screw Electric Socket

Each	Height Overall Inches	Height Lens Inches	Weight Pounds
\$77.00	14-1/2	5-1/2	12-1/4

With colored lens, red, green or amber, add \$7.70 each. With 3 wire mogul socket, add \$5.50 each. Shielded to 112-1/2, 135 or 225 degrees, add \$13.50 each.

SPARE PARTS

Spare lenses for Fig. 412, see Fig. 261 No. 0.
Spare lenses for balance, see Fig. 261 No. 1.
Spare medium screw sockets, for Fig. 412, see Fig. 346 No. 2.
Spare medium screw sockets for balance, \$1.75 each.

Spare mogul sockets, see Fig. 270. Spare lens gaskets, \$1.10 each. Spare socket supports, \$3.30 each. Spare caps with gasket, \$12.65 each.



PERKINS MARINE LAMP & DARDWARE CORP.

MAST OR BLINKER SIGNALING LIGHTS—Fig. 403
With Hinged Top For Rebulbing — Cast Bronze — Watertight
Plain Finish With 360° Fresnel Lens

Size No.	Height Lens Inches	Height Overall Inches	I.P.S. Thread Inches	Weight Pounds
2	4-1/4	8-1/4	3/4	6
3	5-1/2	9-3/4	1	10
Size No.	Clear	Colored Each	Elect Equip	
2	\$44.00	\$47.00	1 medium s	crew socket
2-C	48.00	52.00	1 mogul 3 v	vire socket
3	62.00	70.00	1 medium s	crew socket
3-D	65.00	73.00	1 mogul 3 v	vire socket

Shielded to 112-1/20, 1350, or 2250, add \$13.50 each.

All above sockets are Phenolic (Bakelite). For spare lenses, see Fig. 261. Colored lenses are red, green or amber.



120 Volt 50 Watt Fig. 340 clear for Nos. 2, 3 \$.70 each. 120 Volt 50/50 Watt Fig. 532 clear for Nos. 2-C, 3-D, \$9.00 each.

VISIBLE SIGNAL WHISTLE LIGHT—Fig. 494
Cast Bronze Body With Amber Or Clear Lenses — Watertight
— Plain Finish

Flashes Brilliant Light in Unison With Whistle Signal — Medium Screw Electric Socket - Hinged Cover for Rebulbing

Has a cylindrical fresnel lens which gives illumination for 360 degrees around the horizon. Another circular fresnel lens on top of the light beams rays skyward which reflect from the moisture in the atmosphere to provide a distinctive illuminated backdrop.

Each	Height Lens Inches	Height Overall Inches	I.P.S. Thread Inches	Weight Pounds	
\$90.00	5-1/2	9-3/4	1	10	

Please specify color otherwise amber will be shipped.

TOWING OR SIGNAL LIGHTS—Figs. 540, 541 & 542

All Cast Bronze — With Watertight Box — Medium Screw Socket — Clear Fresnel Globes — Cast Bronze Guard

*

SINGLE - DOUBLE AND TRIPLE LIGHTS (Triple not illustrated)

Fig.		Each	Overall Inches	Weight Pounds
540	Single	\$ 38.00	10-1/4	6-3/4
541	Double	90.00	46-1/2	16
542	Triple	137.00	82-1/2	25-1/2

Note: Double and triple lights with 1/2 inch brass pipe, lights 3 feet apart. Globe accommodates bulb up to 2-3/8 inch diameter inclusive.

TAPPING Fig. 540 with 1/2 inch pipe tap, add \$1.75, with two 1/2 inch pipe taps, add \$2.25

Figs. 541 and 542 are tapped for the connecting pipe only. If additional taps are required, see above.

SPARE GLOBES clear Fig. 106, \$4.60 each.

COLORED GLOBES can be supplied. Colors are red, green, blue or amber. Add \$2.60 for each globe.

SPARE SOCKETS Porcelain Fig. 222 No. 1, \$1.10 each.

SPARE GUARDS Cast Bronze, \$8.65 each.

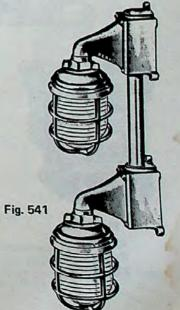


Fig. 403











PERKINS MARINE LAMP & HARDWARE CORP.

SELF CONTAINED BATTERY NAVIGATION LIGHTS

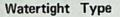
For Oil Carriers, Barges, Scows, Etc.



Fig. 1001 Side Lights 112½ Degrees



Fig. 1002 Masthead or Range Light 225 Degrees




Figs. 1001, 1002 & 1003

FOR 4 NO. 6 DRY CELLS IN SERIES - PARALLEL (3 VOLTS) - WITH SWITCH

	Fig. 1001 Red and Green Per Pair	Fig. Clear Each	1002 Amber Each	Fig. Clear Each	1003 Amber Each
Galvanized	\$173.00	\$110.00	\$124.00	\$110.00	\$124.00
Spare Lenses	38.00	31.00	43.00	18.50	29.00



Fig. 1003 Stern Light 135 Degrees



Standard No. 6 Dry Cells used with These Lights

DIMENSIONS

Fig.	Height Lens Inches	Height Less Handle Inches	Weight Pounds
1001	6-3/4	11-1/2	17
1002	7-1/2	13-1/2	15
1003	7-1/2	13-1/2	12

Above prices include bulbs, no batteries. Spare bulbs, double contact 2.9 volts, .15 amp. Fig. 337, \$2.50 each.





Fig. 1008 Side Lights 112½ Degrees

Waterproof Type

Figs. 1008, 1013 & 1014

FOR 2 NO. 6 DRY CELLS IN SERIES WITH SWITCH

	Fig. 1008 Red and	Fi	g. 1013	Fig.	1014
	Green Per Pair	Clear	Amber Each	Clear	Amber Each
Galvanized Spare Lenses	\$134.00 38.00	\$91.00 31.00	\$106.00 43.00	\$91.00 18.50	\$106.00 29.00



Fig. 1013 Masthead or Range Light 225 Degrees



Fig. 1014 Stern Light 135 Degrees

DIMENSIONS

Fig.	Height Lens Inches	Height Less Handle Inches	Weight Pounds
1008	6-3/4	11-1/4	13
1013	7-1/2	13	12
1014	7-1/2	13	9-1/4

Above prices include bulbs, no batteries. Bulb is double contact, 2.9 volts, 15 amp. Fig. 337, \$2.50 each. Battery containers as illustrated, complete with reflector, socket, bulb and switch, without batteries, \$22.00 each.



PERKINS MARINE LAMP & MARDWARE GORF

BATTERY ANCHOR LIGHT-Fig. 470

360 Degree Clear Fresnel Lens — Waterproof — With Switch and 6 Volt .04 Amp. Bulb

For use with four standard 1-1/2 volt dry cells such as Eveready No. 6, readily obtainable.

No.	Galvanized Steel Each	Plain Brass Each	Height Lens Inches	Height Overall Inches	Weight Pounds
1 2	\$52.50	\$57.50	4-1/4	14-1/2	5-1/2
	72.00	76.50	5-1/2	15-3/4	8

Spare Battery Containers, Galv. \$15.00 each. Brass \$19.00 Each.

FIG. 443

This light is same construction as Fig. 470 No. 1 with a larger container for 8 dry cells. The bulb supplied is 6 Volt, .4 Amps., 1.5 C.P. The batteries to be wired series parallel. The purpose, to offer greatly increased candle-power but less life.

Galvanized Each	Height Overall Inches	Weight Pounds
\$78.00	22	6

BATTERY ANCHOR LIGHT-Fig. 474

360 Degree Clear Fresnel Lens — Waterproof — With Switch and 6 Volt .04 Amp. Bulb

Uses 6 standard 1-1/2 volt No. 6 dry cells available anywhere.

Galvanized Steel Each	Plain Brass Each	Height Lens Inches	Height Overall Inches	Weight Pounds
\$93.00	\$95.00	5-1/2	16-3/4	9

Spare Battery Containers, Galv. \$19.00 each. Brass \$24.00 each.

BATTERY FLASHING LIGHT-Fig. 485

360 Degree Clear Fresnel Lens — Waterproof — With Watertight Switch and 5 Volt .09 Amp. Bulb

Supplied complete with incandescent bulb, sealed watertight timing mechanism and 4 No. 6 Dry Cells. All wired and hooked up ready for operation. Replacement batteries available anywhere.

Galvanized Steel Each	Plain Brass Each	Height Lens Inches	Height Overall Inches	Weight Pounds
\$109.00	\$115.00	4-1/4	14-1/2	13



Fig. 470



Fig. 443



Fig. 474



Fig. 485

SPARE PARTS FOR FIGS. 443, 470 & 474

No. 1 Red, Green or Amber Lens, add \$4.00 each.

No. 2 Red, Green or Amber Lens, add \$8.50 each.

Spare Bulbs, 6 Volt .04 Amp. Miniature Base. \$.45 each.

Spare Lenses Fig. 261.

Spare Switches Fig. 745. Spare Sockets, \$.65 each.

Spare Socket Holder with socket, \$3.00 each.

SPARE PARTS FOR FIG. 485

Spare Bulbs, \$.60 each.
Spare Timing Mechanisms, \$25.00 each.
With Red, Green or Amber Lens, add \$4.00 each.
Spare Lenses, see Fig. 261. Spare Switches, see Fig. 745.
Spare Battery and Timer Containers,
Galvanized, \$16.00 each.
Brass \$20.00 each.

PERKINS MARINE LAMP & DARDWARE CORP.

"PERKO" Bridge and Pier Lights

In strict accordance with specifications and regulations of the Treasury Department, U. S. Coast Guard, on marking and lighting of bridges. See "Aids To Navigation" C.G. 208 Subpart 68.15, January 1st, 1953 with amendments.



Fig. 29

REGULATION PIER LIGHTS

For Piers, Axis, Abutments, Channel Sides, or Channel Margins. 180 Degree Red Fresnel Lens. Body of Sheet Steel or Sheet Brass. Electric Socket Is Medium Screw

Fig. 29—For electric only. With bottom opening and brass swivel electric adapter.

Fig. 31—Watertight, for electric only, with cast bronze threaded cap and brass packing gland for cable.

Fig. 59—For Oil only, Electric only, or Oil and Electric. Has bottom opening and brass swivel fount with burner, wick and chimney for oil, or brass electric adapter for electricity. Both supplied for "Oil and Electric."

All above supplied with four brackets for mounting.

Fig.		Steel Each	Brass Each	Lens	Overall
29	Electric only	\$ 93.50	\$131.00	7-3/8	13-1/4
31	Electric only	113.50	152.00	7-3/8	13-1/4
59	Oil or Electric	93.50	131.00	7-3/8	18
59	Oil and Electric	101.00	137.50	7-3/8	18
		Width Overall Inches	E	Size Base iches	Weight Pounds
29	Electric only	14-1/2	9-7/8	3×9-1/8	10-1/4
31	Electric only	14-1/2	9-7/3	3×9-1/8	12
59	Oil or Electric	14-1/2	9-7/8	3×9-1/8	12
59	Oil and Electric	14-1/2	9-7/8	8x9-1/8	12

With Clear Lens for main channel markers on fixed bridges or with green or amber lens for special purpose, use above prices. Fig. 59 not available in clear.

SPARE PARTS

Fresnel Lenses, Fig. 260, Mld. 59	\$31.00
Electric Socket	1.45
Electric Adapter, Fig. 288, No. 2	8.35
Oil Fount, Fig. 282, No. 2	8.35
Oil Burner, Fig. 242, No. 2	4.10
Oil Wicks, Fig. 302, No. 2	.14
Chimneys, Fig. 267, No. 2	2.00



Fig. 31



Fig. 59



Fig. 126

SPECIAL PURPOSE LIGHTS ON PEDESTAL—Fig. 126
With 360 Degree Red, Green or Clear Lens. For Sheer
Booms, Isolated Piers, Obstructions, etc. Cast Bronze or Cast
Aluminum — Plain Finish — Watertight — Electric Only

Mounted on 1" brass pipe and good sturdy cast bronze flange. Has medium screw socket. Cast threaded cap.

Cast	Cast	Height	*Height	Bronze
Bronze	Aluminum	Lens	Overall	Weight
Each	Each	Inches	Inches	Pounds
\$159.50	\$126.00	7-1/8	19	24

Mounted on 1-1/2" Brass Pipe and Flange, add \$18.00 Each. Mounted on 2" Brass Pipe and Flange, add \$37.50 Each.

This light can be supplied shielded to various degrees. Prices on application.

*Height of light does not include handle. Special Heights available. Prices on request.

^{*}Height of light does not include handle or ring.

PERKINS MARINE LAMP & DARDWARE GORP.

REGULATION PIER LIGHTS

Cast Bronze or Cast Aluminum — Plain Finish — Watertight. For Piers, Axis, Abutments, Channel Sides or Channel Margins. 180 Degree Red Fresnel Lens. Electric Only — With Medium Screw Socket.

Fig. 1005—Has four integral mounting lugs drilled for 3/8 inch diameter bolt and brass packing gland for cable.

Fig. 125—This is fig. 1005 mounted on 1 inch brass pipe and good sturdy cast bronze flange.

Fig. 1010—This is fig. 1005 mounted on 2 inch brass pipe and fittings. Standard length of pipe "A" is 3-1/2 inches.

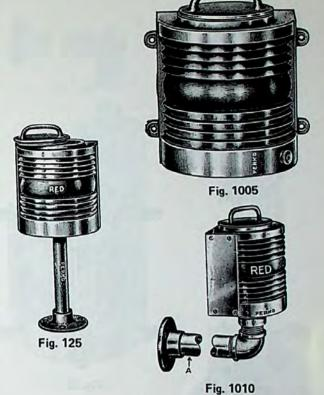
Cast Bronze Each	Cast Aluminum Each	Height Lens Inches	*Height Overall Inches
\$159.50 188.00	\$138.50 152.00	7-3/8 7-3/8	9-1/4 19
225.50	193.50		17-1/2
Light Inches	Bas	se	Bronze Weight Pounds
**9-1/4	8-3/4x	7-3/8	18-3/4
8-1/4			24
8-1/4	6		28
	Bronze Each \$159.50 188.00 225.50 Width Light Inches **9-1/4	Bronze Each Each Each Each S159.50 \$138.50 \$138.50 \$225.50 \$193.50 \$\$ Width Light Inches Inches \$1.4 \$8-3/4x \$8-1/4 \$\$	Bronze Each Aluminum Each Inches Each Each Inches \$159.50 \$138.50 7-3/8 188.00 152.00 7-3/8 225.50 193.50 7-3/8 Width Light Inches Size Base Inches **9-1/4 8-3/4x7-3/8 8-1/4 5

^{*}Height of light does not include handle.

Fig. 125 mounted on 1-1/2" brass pipe and flange, add \$16.50 each. Fig. 125 mounted on 2" brass pipe and flange, add \$37.50 each. With clear lens for main channel markers on fixed bridges or with green or amber lens for special purpose, use above prices. NOTE—Figs. 125 and 1010 with special length of pipe, add \$18.00 set up charge then the following for length longer than standard.

1" pipe-add \$.60 per inch 1-1/2" pipe-add 1.05 per inch

2" pipe-add 1.40 per inch



LIGHT COLORS AND HORIZONTAL ARCS OF VISIBILITY IN ACCORDANCE WITH "AIDS TO NAVIGATION" REGULATIONS ON LIGHTING FOR BRIDGES



180 DEGREE RED — For piers, axis, abutments, channel sides or channel margins



180 DEGREE CLEAR — For main channel markers on fixed bridges. Electric only.



360 DEGREE RED, GREEN OR CLEAR — For sheer booms, isolated piers and obstructions not part of the bridge or bridge approach structure. May be shielded to various degrees as required.



60 OR 90 DEGREE ALTERNATE RED AND GREEN

— For draw span of draw bridges or swing span of
through swing bridges. When required for swing span
of deck or half-through swing bridges, one red lens is
shielded.



360 DEGREE GREEN — For mid-channel or channel center, for span of fixed bridge over a navigable channel.



180 DEGREE GREEN AND RED — For span of single and double-lift bascule bridges. Green when lift span is fully open for navigation, red for all other positions of lift span.

SPARE PARTS FOR BRIDGE AND PIER LIGHTS

180 DEGREE LENSES-For Figs. 22-29-31-59-125-1005-1010-1012. Clear \$22.00 each. Colored \$31.00 each.

360 DEGREE LENSES-For figs. 68-80-126-1006-1011. Clear \$23.00 each, Colored \$35.00 each.

WATERTIGHT CAPS complete with rubber gasket and safety chain For figs. 22 - 31 - 35 - 39 - 125 - 126 - 127 - 1005 - 1006 - 1007 - 1010 - 1011 - 1012

\$10.50 each.

RUBBER GASKETS—For caps \$.40 each.

RUBBER GASKETS—For 360 degree lenses \$3.30 each.

ELECTRIC SOCKETS—Medium screw — For all lights \$1.35 each.

ELECTRIC ADAPTER—For figs. 29-50-59-68-80
\$8.35 each.
OIL FOUNTS—Brass - For figs. 50-59-80 ...\$8.35 each.
OIL BURNERS—Brass—For above founts ...\$4.10 each.
OIL WICKS—For above burners\$.14 each,
CHIMNEYS—For above burners\$2.00 each.

^{**}Width is to centers of mounting holes

PERKINS MARINE LAMP & HARDWARE GORP

REGULATION SWING, DRAW OR FOLDING BRIDGE LIGHTS

For Span of Through, Deck and Half Through Swing Bridges or Single Opening Draw Bridges with Alternate Red and Green 60 or 90 Degree Fresnel Lenses. Socket is Medium Screw.

Fig. 35—Watertight, for electric only. Made of sheet metal, either galvanized steel or brass with cast bronze threaded cap and brass packing gland for cable.

Fig. 39—Watertight, for electric only. Made of cast bronze or cast aluminum in plain finish. With cast threaded cap and packing gland for cable.

Fig. 50—For Oil, Electric or Oil and Electric. Made of sheet metal, either galvanized steel or brass. Has bottom opening and brass swivel fount with burner, wick and chimney for oil, or adapter for electricity. Both supplied for "Oil and Electric."

FIG.	Galv. Each	Plain Brass Each	Cast Bronze Each	Cast Aluminum Each	Spare Lenses Each
35 Elec. only	\$126.00	\$171.50			\$14.00
39 Elec. only			\$210.00	\$186.00	14.00
50 Oil or Elec.	106.50	158.00			14.00
50 Oil and Elec.	113.50	155.50			14.00

FIG		Height Lens Inches	Height Overall Inches	Bronze Weight Pounds
35	Elec. only	7-3/8	13-1/4	14-1/4
39	Elec. only	7-3/8	11-3/4	21
50	Oil or Elec.	7-3/8	18	14
50	Oil and Elec.	7-3/8	18	14-1/2

60 Degree Lenses are standard and will be shipped unless 90 degree is specified.

Supplied with one lens shielded for 3-way light (one red, two green) use above prices. Specify.

Fig. 39 — Mounted on pedestal per Fig. 126, 1" pipe add \$18.00 each. 1-1/2" pipe add \$36.50 each. 2" pipe add \$56.00 each.

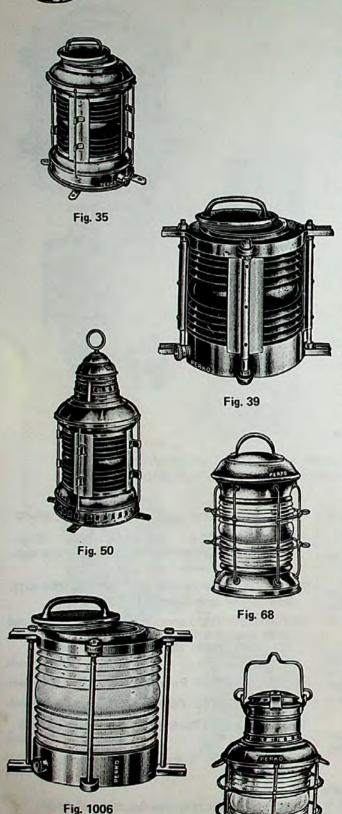


Fig. 80

REGULATION MID-CHANNEL SPAN LIGHTS

For Fixed Bridges — 360 Degree Green Fresnel Lens — Electric Socket Is Medium Screw.

Fig. 68 — For electric only, with bottom opening and brass swivel electric adapter. Made of sheet metal, either galvanized steel or brass.

Fig. 1006 — Watertight, for electric only. Made of cast bronze or cast aluminum in plain finish. With cast threaded cap and brass packing gland.

Fig. 80 — For oil only, electric only, or oil and electric. Made of sheet metal, either galvanized steel or brass. Has bottom opening and brass swivel fount with burner, wick and chimney for oil, brass electric adapter for electricity.

FIG.		Galvanized Steel Each	Plain Brass Each	Cast Bronze Each	Cast Aluminum Each
68 E	Electric only	\$ 89.50	\$124.50		
80 0	Electric only Oil or Elec. Oil and Elec.	109.50 116.00	143.50 151.00	\$130.00	\$113.50
FIG.		Height Lens Inches		*Height Overall Inches	Bronze Weight Pounds
68 1006	Electric only Electric only	7-1/8 7-1/8		12-3/4 9-1/2	13 19
80 80	Oil or Elec. Oil and Elec.	7-1/8 7-1/8		17-1/4 17-1/4	15-1/2 15-1/2

Fig. 1006 - Mounted on pedestal, see Fig. 126.

Can be supplied with clear or red lenses for special purpose.



PERKINS MARINE LAMP & HARDWARE GORP

REGULATION MID-CHANNEL SPAN LIGHTS WITH PIVOT MOUNTING—Fig. 1011

Cast Bronze or Cast Aluminum — Plain Finish Watertight — Electric Only — Medium Screw Socket 360 Degree Green Fresnel Lens — 2 Inch Pipe

This is Fig. 1006 with pivot mounting allowing light to be seen beneath the bridge yet can be swung to the upper level for rebulbing or cleaning. Entrance is through cast threaded cap in bottom of light body. Standard length at "A" and "B" is 2 inches.

Cast	Cast	Height	*Height	Bronze
Bronze	Aluminum	Lens	Overall	Weight
Each	Each	Inches	Inches	Pounds
\$246.50	\$212.00	7-1/8	20-1/4	36

With Alternate Red and Green 60 degree or 90 degree Lenses per Fig. 39, add \$42.50 Each.

Special length of pipe at "A" or "B", add \$18.00 set up charge then \$1.40 for each additional inch.



Fig. 1011



Fig. 22

LIFT SPAN LIGHTS FOR BASCULE BRIDGES

For Single and Double Lift Bridges. 180 Degree Red and Green Fresnel Lenses. Cast Bronze or Cast Aluminum Plain Finish — Watertight — Electric Only — Medium Screw Socket

Fig. 22 — Swinging type with fixed extension. Pipe is 2 inch size, 6 inches long. Light contains two medium screw sockets, one for each lens. Entrance for rebulbing or cleaning is through two 4-1/2 inch openings, one in back of upper section, the other in bottom of lower section, both closed by threaded cast caps. Complete with brass grease cup.

Fig. 1012 — Swinging type with pipe extension, pipe "A" and "B" is 2 inch size, 2 inches long at "A" and 6 inches long at "B". Light is the same as Fig. 22 above.

Fig.	Cast Bronze Each	Cast Aluminum Each	*Height Overall Inches	Height Lens Inches	Bronze Weight Pounds
22	\$421.00	\$360.00	30-1/2	7-3/8	54
1012	493.00	426 00	32	7.3/8	56


Supplied in special color combinations if required . . . such as two red or two green lenses . . . also clear or amber lenses at above prices. Special length of pipe at "A" or "B", add \$18.00 set up charge then \$1.40 for each additional inch.



Fig. 1012

^{*}Height does not include handle.

^{*}Height does not include handle.



ANTIQUE DESIGN SHIPS LANTERNS

Although these lanterns are manufactured now the design is unchanged from that of centuries ago.

Old sailing vessels used Fig. 44 with a clear globe for cabin illumination and with a red globe for signaling "Breakdown" or "Not Under Command."

The oil burning bulkhead lantern Fig. 46 was used for illumination in cabins, passageways, decks, etc.

These lanterns are hand made for outdoor use by the Country's oldest and leading manufacturer of marine navigation lights. They are authentic marine lanterns, not imitations.



Fig. 44



Fig. 46




Fig. 1045

OIL SIGNAL LIGHT-Fig. 44 With Clear Globe

No.	Diam. Globe Inches	Galvanized Steel Each	Polished Brass Each	Height Overall Inches	Weight Pounds
1	6	\$32.50	\$43.50	11	3
2	8	39.50	53.00	14-1/2	6
3	10	71.50	92.00	17-3/8	8-1/2

Distress Light with Red Globe, Add \$9.00 Each. Also available blue or white frosted globe — Same price as red.

Electric with Medium Screw Socket, same price.

SPARE PARTS

				uiit)
Size	Globes	Burners	Oil	Elec.
6	Fig. 264	Fig. 246 No. 0	Fig. 287	Fig. 274
8	Fig. 264	Fig. 246 No. 1	Fig. 286	Fig. 292
10	Fig. 264	Fig. 242 No. 2	Fig. 282	Fig. 288

10 Inch Size supplied with Fig. 267 Chimney.

OIL BULKHEAD LANTERN-Fig. 46 Polished Brass

	ANY IT PH		Height Less	Depth Less
No.	Each	Width Inches	Handle Inches	Bracket Inches
1	\$79.50	8	13	6
2	93.00	10	17	7.3/4

Spare brass founts only, \$10.50 each. Specify size required. Spare reflectors, \$7.50 each. Specify size required. Spare burners, see Fig. 242 No. 2. Spare chimneys, see Fig. 267 No. 2.

ELECTRIC BULKHEAD LANTERN—Fig. 1045
With Medium Screw Electric Socket — Polished Brass

No. Each 1 \$85.00 2 98.00	Width Inches 8 10	Height Less Handle Inches 13 17	Depth Less Bracket Inches 6 7 3/4
----------------------------------	----------------------------	--	--

perkins marine lamp & dardware corp.

ELECTRIC SIGNAL LIGHT-Fig. 1032

All Brass — Medium Screw Electric Socket — Wired
Canopy and Chain With White Frosted Globe —
Supplied with 12 inches of chain dome and glass bottom for illumination of deck.

No.	Polished Brass Each	Height Lamp Only Inches	Diam. Globe Inches	Approx. Weight Pounds
1	\$ 53.50	11	6	3
2	63.00	14	8	4-1/2
3	102.00	16-1/2	10	6-1/2

With colored Globe Nos. 1 and 3 (red or blue), No. 2 (red, green or blue), add \$2.75 each.



Fig. 1032

ELECTRIC ANCHOR LIGHTS

All Brass — Medium Screw Electric Socket — Wired With dome glass bottom for illumination of deck. Globe is clear Fresnel

Flush Canopy-Fig. 1023

No.	Polished Brass Each
1 2	\$32.50 38.00

Canopy and Chain - Fig. 1024

No.	Polished Brass Each
1	\$ 33.50
2	39.50
3	110.00
4	138.00

Length of Chain, 12 inches
Sizes No. 1 and 2 Have Vertical Guards Only
Per Illustration of Fig. 1023.

Wall Bracket - Fig. 1025

No.	Polished Brass Each
1 2	\$34.00 41.00
2	41.00



CANOPY AND CHAIN Fig. 1024



FLUSH CANOPY Fig. 1023



WALL BRACKET Fig. 1025

Dimensions: Figs. 1023, 1024 & 1025

	Height Lamp	Diam.	Height	Approx.		RED LENSES
No.	Only	Inches	Lens	Weight Pounds	No.	Add Each
1	8-5/8	4-1/2	3-5/16	3	1	\$2.75
2	11-3/4	5-5/8	4-1/4	4	2	3.20
3	14-1/2	7-1/2	6-3/4	10	3	7.50
4	17-3/4	9-3/4	7-1/8	14	4	9.00



PERKINS MARINE LAMP & HARDWARE GORP,

HINGE BURNERS-Fig. 242

All Brass
Used in all cabin lamps, large running lights, bulkhead lamps.

No.	Per Dozen \$49.20	Diam. Thread Inches 1-1/4	Width Wick Inches 7/8
-----	-------------------------	------------------------------------	--------------------------------







Fig. 246



Fig. 302




Fig. 245



Fig. 272



Fig. 262



Fig. 267



Fig. 230



Fig. 231

BRASS BURNERS-Fig. 246

No. 0 used in Class 1 lights. No. 1 used in Classes 2 & 3 Lights.

No.	Per Dozen	Thread Inches	Wick Inches
0	\$16.20	7/8	1/2
1	16.20	7/8	5/8

FLAT WICKS-Fig. 302

	Per Doze
Flat Wicks, No. 0, 1/2 inch wide	\$1.32
Flat Wicks, No. 1, 5/8 inch wide	1.44
Flat Wicks, No. 2, 7/8 inch wide	1.68

LONG TIME BURNER AND CHIMNEY—Figs. 245 & 272 Brass — Used in 10-day Anchor Light Fig. 596

Burners Per Dozen	Chimneys Per Dozen	Wicks Per Dozen	Height Chimney Inches	Chimney Inches	
\$72.00	\$21.60	\$3.00	1-3/4	1-1/2	

NAVY LANTERN GLOBE-Fig. 262

Standard equipment on Navy Lantern Fig. 49. Diameter of top — 2-1/2 inches. Diameter of bottom — 4 inches. Overall height — 6-1/2 inches. Net weight per dozen — 9 pounds.

Clear	Red	Green	Blue
Each	Each	Each	Each
\$4.95	\$8.80	\$7.00	\$7.00

LIP OR DUAL CHIMNEYS-Fig. 267

No.	Per Dozen	Height Inches	Diam. Bottom Inches
2	\$24.00	6	2-1/16

HORNET CHIMNEY AND BURNER-Figs. 230 & 231

Clear Chimney - Brass Burner

Used on Cabin Lamp Fig. 141 Size 1 and Fig. 168 Size 0. Burner uses Flat Wick Fig. 302, No. 0

Chimneys Per Dozen	Burners Per Dozen	Chimney Size Inches	Burner Thread Inches
\$13.20	\$22.80	4-5/8 x 1-1/2	7/8

ROUND GLOBES-Fig. 264

For Fig. 44 Globe or Distress Lights. Supplied in clear, colored or frosted. Colors are Red, Green or Blue. 6 and 10 Inch sizes NOT available in green.

		Frosted or	Diar	meter	Height
Size Inches	Clear Each	Colored Each	Top	Bottom	Overall
6	\$ 9.00	\$14.50	3-1/8	3-1/8	6-3/16
> 8	12.00	19.50	4	4	7-1/2
10	18.00	28.50 RIVE ALL 3/	5-3/8	5-3/8	10-1/8



Fig. 264



Fig. 94



WO GREEN _

Fig. 173

EAGLE CHIMNEY AND BURNER-Figs. 94 & 173

Fig. 94 is 6-1/2 or 8-1/2 inches high and 3 inches diameter base. Base Weight — 4 ounces. Please specify height.

Clear..... \$18.60 per dozen

Fig. 173 uses Flat Wick Fig. 302, No. 2. Thread diameter is 1-3/16 inches. Weight is 1-1/2 ounces.

All Brass \$19.80 per dozen.

PERKINS MARINE LAMP & HARDWARE CORP.

OIL FOUNTS AND ELECTRIC ADAPTERS

All Brass

Fig.

286

291

292

SPRING TYPE-For Motorboat Lights

Fig.		Each	Diameter Overall Inches	Opening In Light Inches	Weight Per Dozen Pounds
286		\$4.15	3-5/8	3-3/16	2-1/2
291		5.75	3-5/8	3-3/16	3
292		5.75	3-5/8	3-3/16	3-1/2
733	Oil or Electric	4.15	3-1/2	2-5/8	2

06-17-18-19-20-49-97 and 44, 8 inch size 4-5-06-17-18-19-20-97 06-17-18-19-20-49-97 and 44, 8 inch size

For Lights



Fig. 286 Oil



Fig. 733 Oil or Electric



Fig. 291
Electric
Double Contact



Fig. 292
Electric
Medium Screw

SWIVEL TYPE-For Motorboat Lights

Fig.	Each	Diameter Overall Inches	Opening In Light Inches	Weight Per Dozen Pounds
274	\$5.75	4-1/2	4	4
287	4.15	4-1/2	4	3
293	5.75	4-1/2	4	4

Fig.	For Lights Figs.
274	44, 6 inch size
287	02-69 and 44, 6 inch size
293	02-69 and 44, 6 inch size



Fig. 274

Fig. 274 Electric Medium Screw

For Lights for Vessels Over 65 Feet Long

Size No.	Fig. 282 Only Each	*Fig. 282 Complete Each	Fig. 288 Each	Fig. 1082 Each
0	\$7.20	\$13.50	\$8.35	\$12.50
1	7.20	13.50	8.35	12.50
2	8.35	14.35	8.35	12.50

2 8.35 14.35 8.35 *Complete with Burner, Wick and Chimney

Size No.	Height Fig. 282 Inches	Diameter Overall Inches	Diameter Opening In Light Inches
0	2-7/8	4-3/4	3-3/4
i	3-1/2	4-3/4	3-3/4
2	4-1/2	5-3/4	4-3/4

Note — Size No. 2 is also used in all No. 3 size lights on page 27.

For Royal Lights Figs. 89, 91, 98 and 99.

Fig.	Each	Diam. Overall Inches	Opening in Light Inches	Weight
138	\$2.90	2-3/16	1-7/8	1-1/2

Specify whether for Class 1, 2, or 3

NOTES

Oil burners and wicks, see Figs. 242, 246, and 302. D. C. Electric Socket for Figs. 138, 291, 293. See Fig. 52. Medium screws sockets for Figs. 274, 288 and 292, see Fig. 346, No. 1.

Chimneys - See Fig. 267



Fig. 293
Electric
Double Contact



Fig. 282 Oil



Fig. 1082 Electric 3 Wire Mogul



Fig. 288
Electric
2 Wire
Medium Screw



Fig. 138 Double Contact

kins maring lamp & wardware corp.

FRESNEL LENSES

FOR SIDE AND COMBINATION LIGHTS **112-1/2 DEGREES**

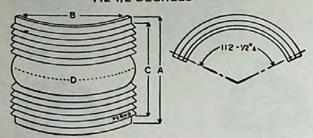


Fig. 259

For Motor Boats	A In.	B In.	C In.	D In.	Red or Green Each
Class 1 Class 2	3-5/16 4-1/4	2-9/16 3-3/16	2-7/8 3-11/16	3-5/8 4-3/4	\$3.65 4.70
Class 3	5-3/16	3-11/16	4-3/8	5-9/16	6.00
For Vessels Over 65 ft.					
No. 0	5-1/2	5-3/4	5	8-5/16	\$14.30
No. 1	6-3/4	6	6	8-5/8	19.00
No. 2	7-1/2	8-1/2	6-7/8	11-3/8	25.00
No. 3	8-1/2	9-3/4	7-3/4	13	29.00

FOR ANCHOR LIGHTS-360 DEGREES

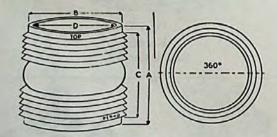


Fig. 261

For	A	B	C	D	Clear	Colored
Motor Boats	In.	In.	In.	In.	Each	Each
Junior	3-5/16	3-3/16	2-7/8	2-3/4	\$3.55	\$4.40
Senior	4-1/4	4	3-9/16	3-7/16	4.30	6.35
For Vessels Over 65 Ft.						
No. 0	5-1/2	5-1/4	5	4-3/8	\$14.30	\$23.00
No. 1	6-3/4	5-1/4	6-1/8	4-1/2	20.00	29.00
No. 2	7-1/8	7-5/16	6-1/8	6-7/8	23.00	35.00
No. 3	8-1/2	8-1/2	7-3/4	7-3/4	29.00	46.00

COLORS AVAILABLE

SIZE Junior Senior, 0, 1, 2

COLORS

Red, Green, Amber, Blue Red, Green, Amber Red

FOR BOW LIGHTS-180 DEGREES

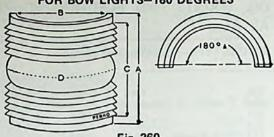


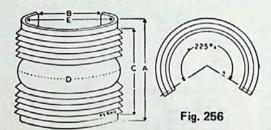
Fig. 260

For Motor Boats	A In.	B In.	C In.	D In.	Clear	Colored
Class 2	4-1/4	3-1/4	3-5/8	6-3/8	\$ 4.70	\$ 7.45
Class 3	5-3/16	3-7/8	4-9/16	7-13/16	6.00	9.00
Mld. 59	7-3/8	6-7/8	6-3/8	12-5/8	22.00	31.00

COLORS AVAILABLE

COLORS SIZE Class 2 Red, Green Blue, Amber Class 3 Mld 59 Green, Blue, Amber Red, Green, Amber

FOR MASTHEAD LIGHTS-225 DEGREES

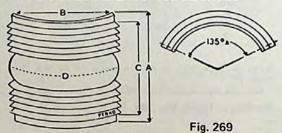


	In.	B In.	In.	In.	In.	Clear	Colored
Class 1	3-5/16	3	2-7/8	7-1/8	2-3/4	\$ 4.15	\$ 6.75
Class 2	4-1/4	3-3/8	3-5/8	8-3/8	3-1/4	5.00	7.50
Class 3	5-1/8	3-1/4	4-1/2	10-1/8	4	6.35	9.50
No. 0	5-1/2	4	5	12-1/8	4-3/8	16.00	29.00
No. 1	6-3/4	4	6	12-1/8	4-1/2	21.00	34.50
No. 2	7-1/2	5-7/8	6-3/4	16-3/8	6-1/2	31.00	43.00
No 3	8-1/2	6-7/8	7-5/8	18-5/8	7.3/4	35.00	

COLORS AVAILABLE

COLORS SIZE Red, Green, Amber Classes 1, 2, 3 Nos. 0, 1, 2 Red, Amber

FOR STERN LIGHTS-135 DEGREES



	În.	B In.	C In.	D In.	Clear	Colored
Class 1	3-5/16	3	3-5/8	4-1/2	\$ 3.60	\$ 6.00
Class 2	4-1/4	3-1/2	3-5/8	4-7/8	4.40	8.80
Class 3	5-1/8	3-5/8	4-1/2	6	8.80	11.50
No. 0	5-1/2	4-3/8	4-7/8	7-1/2	13.00	17.00
No. 1	6-3/4	4-3/8	6-1/8	7-1/2	16.00	18.00
No. 2	7-1/2	6-3/8	6-3/4	10	18.50	29.00
No. 3	8-1/2	7-1/2	7-3/4	11-1/4	22.00	34.00
		COLC	DRS AVA	HADIE		(Action)

	OCEONO AV	TILABLE	
	COLORS	SIZES	COL
1. 2		No 1	Red

SIZE ORS Classes 1 Blue, Amber No. 2 No. 3 Blue, Amber Blue, Green Class 3 Amber No. 0 Red, Amber



ERKINS MARINE LAMP & HARDWARE GORP

FRESNEL GLOBES

FOR POLE, MAST AND STERN LIGHTS

Fig.	Clear Each	Red Each	Green Each	Blue Each	Amber Each
77	\$3.30	\$4.40	\$4.40		
106	4.60	6.30	6.30	\$6.30	\$6.30
248-P	1.30				
249	3.85	2215		4.4	
250	2.90	3.50	3.50	3.50	3.50
604-P	1.30	2.30	2.30		
Fig.	Outside Diam. Inches	Height Overall Inches	Diam. Opening Inches	Diam. Thread Inches	Weight Ounces
77	2-5/8	5-1/2	1-7/8	2-3/8	8
106	3-1/2	5-1/2	2-3/4	3-3/16	20
248-P	1-3/4		1-11/16	2-3/4	1-1/2
249	3	3-5/8 2-5/8	2-1/4 1-1/2	2-3/4	6
250 604-P	2-1/2 1-1/2	1-7/8	13/16	1-1/16	1-3/4

FIG. 77 for FIGS. 488 and 489.
FIG. 106 for Figs. 112, 145, 309, 540, 541, 542.
FIGS. 248-P and 250 for Light Figs. 48, 329, 362, 371, 422, 428, 438, 455, 491, 645, 658, 687, 1134, 1135, 1137, 1209, 1233, 1258, 1294.
FIG. 249 for Light Figs. 103.

FIG. 604 for Light Figs. 404, 609,



Fig. 77



Fig. 106



*Fig. 248-P



Fig. 249



Fig. 250



*Fig. 604-P

PLASTIC GLOBES ACRYLIC

Fig.	Each	Height Inches	Inside Diam. Inches	Outside Diam. Inches	Weight Ounces
74-P	\$.85	1-1/4	1-3/8		1/2
186-P	1.00	2-1/8	1-1/2		3/4
229	.85	1-1/4	1-3/8		3/8
284	.85			2-1/8	1/4
296	1.45	1-1/4	1-3/8		1/2

Figs. 74 and 186 in clear, red or green. Fig. 74 for S.S. Lights, Figs. 902, 963, etc. Fig. 186 for Figs. 910, 911, 1278, 1279, etc. Fig. 229 Clear for Figs. 421, 1148, 1206. Fig. 284 Clear, For Fig. 939. Fig. 296 Red and Green, For Figs. 904, 972. Figs. 74P, 229, 296 Have Internal Magnifying Section For Higher Light Intensity, Greater Distance.



Fig. 74-P



Fig. 186-P



Fig. 296



Fig. 229



Fig. 284

GLOBES FOR DOME LIGHTS

				Diar	ill	
Trade Size Inches	Fig. 132 Each	Fig. 133 Each	Fig. 257 Each	Fig. 132 Inches	Fig. 133 Inches	Fig. 257 Inches
3 4			\$1.90 2.50			2-3/4 4
5		4.40	2.75 3.20		5-3/8	5
8	\$3.95		5.20	7-3/4		

Fig. 132 frosted, for Fig. 753.

Fig. 133 Opal, for Fig. 385.

Fig. 257 diffusing, for Figs. 294, 300, 308 and 555.



Fig. 132



Fig. 133



Fig. 257

^{*}Globes are high grade acrylic plastic.



PERKINS MARINE LAMP & DARDWARE CORP.:

ALL ILLUSTRATIONS SHOW ACTUAL SIZE OF BASE



Bayonet
Double Contact
(D.C.)



Miniature Bayonet



Miniature Screw

ELECTRIC LIGHTING LAMPS

FIG. 337 BAYONET D.C. BASE

No.	Volts	Candle Power	Amps.	Watts.	Diameter Bulb Inches	Clear Each	Frosted Each
2 -	2.9		.15		1	\$2.50	
4 -	6-8	6			3/4	.28	
10 -	12-16	4			3/4	.24	
11 -	12-16	6			3/4	.28	
12 -	12-16	15			3/4	.40	
13 -	12-16	21			1	.44	
17 -	32	3			3/4	.70	
18 -	32	6			1	.75	
19 -	32	15			1	1.20	
23 –	120			10	7/8	.55	

Packed 5 Lamps to a box.



Medium: Screw



Medium Prefocus

FIG. 53 MINIATURE SCREW BASE

1 -	1.35	.06	3/8	\$.52
2 -	6	.04	9/16	.45

FIG. 56 MINIATURE BAYONET BASE

1 -	1.3		.1	7/16	\$.80
2 –	6	1.5	.40	7/16	.44
3 –	5	.25	.09	7/16	.40
4 -	12	6		13/32	.50
5 -	14	14	.20	7/16	.37


FIG. 340 MEDIUM SCREW BASE

5 -	12	15	2-1/8	\$1.45	\$1.20
6 -	12	25	2-3/8		1.10
7 -	12	50	2-5/8		1.22
11 -	32	15	2-1/8		.95
12 -	32	25	2-3/8		.80
13 -	32	50	2-5/8		.80
17 -	120	50	2-3/8	.70	
19 -	120	100	2-3/8	70	
20 -	120	15	1-3/8	.65	

FIG. 532 MOGUL SCREW BASE

1 -	120	Double	Filament	50-50	3-1/8	\$9.00
2 -	120	Double	Filament	100-100	3-1/8	9.00

Mogul



Cartridge Type

FIG. 70 CARTRIDGE TYPE BASE

0 -	12	6	.74	17/32×1-3/4	\$.60
1 -	12	15	1.17	17/32x1-3/4	.60

FIGS. 800 to 820 HIGH POWER LAMPS FOR SEARCHLIGHTS - SEE PAGE 65.



PERKINS MARINE LAMP & HARDWARE CORP.

4-WAY CONNECTOR FOR TRAILER LIGHTS-Fig. 739

This lustrously, chromium plated, die cast 4-way plug-in socket set is the convenient answer to connecting all trailer lights with auto electrical system. The receptacle end is recessed into the auto body. It features a snap cover which keeps moisture out when plug is not in use and also serves to lock the male plug fast into socket when lights are hooked-up. The plug is keyed to assure all lights are properly connected. Both the socket and the plug are easily wired to inside screw terminals.

Each	Length Overall Inches	Width Flange Inches	Weight
\$4.00	3-3/4	2-1/8	4-1/2



4-PRONG CONNECTOR-Fig. 751

Plastic Body - Soft Plastic Caps - Screw Terminals Fixed Polarity - All Brass

Excellent for boat trailer electrical hookups.

	Size	Weight
Each	Inches	Ounces
\$1.65	1 x 2 3/4	1
Standard package 10	pieces.	

DOUBLE CONTACT CONNECTOR-Fig. 749

Plastic Body - Brass Contacts - Soft Plastic Waterproof Caps

Each	Size Inches	Weight Dozen Ounces
\$1.25	13/16 x 2	10

Standard package 10 pieces.

DOUBLE CONTACT CONNECTOR-Fig. 42

Bakelite Insulation - Brass Contacts

Each	Size Inches	Weight Dozen Ounces
\$1.20	1 x 9/16	6

BAYONET SOCKETS—Fig. 472

Phenolic - Single and Double Contact

No.	Each	Туре	Height Inches	Diam. Base Inches	Weight Dozen Ounces
20	\$1.85	Double contact	1	1-3/8	9
21	1.85	Single contact	1	1-3/8	9
Stand	lard packa	ge 10 pieces.			

ELECTRIC SOCKET ADAPTERS—Fig. 405 For Converting Various Types of Sockets

No. Each

1-From Bayonet Dble. Contact to Med. Screw \$1.4	10
2-From Med. Screw to Bayonet Dble. Contact 1.7	5
3-From Mogul to Medium Screw 1.7	15

Standard package 5 pieces.

MEDIUM SCREW SOCKET-Fig. 222 Porcelain - 250 volts - 660 Watts

No.	Complete Each	Gaskets Only Each	Height Inches	Size Base Inches	C to C of Slot Inches
1	\$1.10	\$.12	1-5/8	2x1-1/4	1-1/2




Fig. 739



Fig. 751



Fig. 749



Fig. 42



Fig. 472



Fig. 405



Fig. 222



PERKINS MARINE LAMP & HARDWARE CORP.







Fig. 52





Fig. 747



Fig. 276



Fig. 346 Medium Screw 2 Wire



Fig. 270 Mogul 3 Wire

BAYONET DOUBLE CONTACT SOCKETS - Fig. 24

Delrin Body - Bronze Spring - Non Corrosive - with Pigtails

A new socket with a single phosphor bronze spring, positive

Contact		Length	Diameter	Lamada	141-1-6-
No.	Each	Pigtails Inches	Inches	Length	Weight
1	\$.75	12	3/4	3/4	3/8
2	1.25	60	3/4	3/4	3/4

Standard package, 10 pieces

No. 1 used in Figs. 89, 91, 98, 99, 421, 422, 428, 438, 455, 491, 955, 1202, 1203, 1211, 1215, 1217.

No. 2 used in Figs. 645, 658, 687, 1134, 1135, 1137, 1148, 1206, 1209, 1233, 1258, 1294.

BAYONET DOUBLE CONTACT SOCKET-Fig. 52 Brass Case — Bronze Spring

Each	Outside Diameter • Inches	Length Inches	Length Pigtails Inches	Weight Ounces
\$.60	11/16	7/8	5	1/2
Standar	d package 10 pie	ces.		

This socket used with the following items:

277	362	521	1144
294	371	980	1282
329	375	984	1283

Also all International Lights such as Figs. 962, 910 and 1278 series.

BAYONET DOUBLE CONTACT SOCKETS—Fig. 747 Brass Case — Hard Rubber Insulation

		IIIJaiatioii	
Each	Length	Outside Diameter Inches	Weight Dozen Ounces
THE RESERVE	***************************************	Illeiles	Ounces
\$1.40	1-1/8	11/16	6

Wires enter bottom, screws in side.
Standard package 10 pieces.

BAYONET DOUBLE CONTACT SOCKETS—Fig. 276 Brass Case — Tapped 1/8 Inch I.P.S.

No.	Each	Length Overall Inches	Weight Per Dozen Ounces
0	\$1.20	1-1/2	7
2	1.20	2	11
3	1.20	2-3/8	14
4	1.20	3	16

SCREW TYPE SOCKETS PHENOLIC

Fig. 346 - 250 Volts - 660 Watts - C.G. Approved

No.	Each	Size Thread Inches	Height Inches	Extreme Diameter Inches	Weight Dozen Pounds
1	\$.80	1/8	1-7/8	1-3/8	1
2	.80	3/8	1-7/8	1-3/8	A 0 02-1-

Standard package 5 pieces.

Fig. 270 - 600 Volts - 1500 Watts - Navy 9-4779-L

Each	Height	Diam.	Weight	
	Inches	Inches	Ounces	
\$4.00	2-3/16	2-1/8	6	

With white metal mounting cap tapped 3/8 inch I.P.S. add \$.50 each.

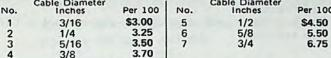
EBRINS MARINE LAMP & HARDWARE CORP

PLASTIC CABLE STRAPS — Fig. 196

Made of pliable butyrate in clear color and ultra-violet stabilized for weather resistance, this new strap eliminates the need for insulating cushion and provides excellent cable support at low cost. Single screw saves labor and fastenings. Width for all cable sizes 1/2". I.D. of fastening hole 3/16".

No.	Cable Diameter Inches	Per 100	No.	Cable Diameter Inches	Per 100
1	3/16	\$3.00	5	1/2	\$4.50
2	1/4	3.25	6	5/8	5.50
3	5/16	3.50	7	3/4	6.75
4	3/8	3.70			

Standard package 100 pieces per size Minimum Quantity.



BRASS CABLE STRAPS—Fig. 121 For Cable, Tubing, Control Wire, Etc.

No.	Diam. Inches	Per 100	Length	Width		Inside Diam. Inches	Per 100	Length Inches	Width Inches
1	1/8	\$3.85	1-7/16	1/2	6	7/16	\$5.50	1-5/8	1/2
2	3/16	4.10	1-3/8	1/2	7	1/2	5.85	1-1/2	1/2
3	1/4	4.50	1-5/16	1/2	8	5/8	6.85	1-3/4	1/2
4	5/16	4.50	1-3/16	1/2	9	3/4	7.75	1-7/8	1/2
5	3/8	5.00	1-5/8	1/2					

Standard package 100 pieces per size Minimum Quantity.

LINE SUPPORT CLIPS-Figs. 163, 164 & 165

Aluminum - Synthetic Rubber Cushion

Used in the aircraft industry for supporting electrical, fuel, instrument, oil and water lines.

No.	For O.D. Line Inches	FIG. 163 Per 100	FIG. 164 Per 100	FIG. 165 Per 100	Width
1	3/16	\$11.50	\$20.50		3/8
2	1/4	10.75	19.00		3/8
3	5/16	11.50	19.00	\$26.25	1/2
4	3/8	11.50	19.50	28.00	1/2
5	1/2	12.60	22.00	32.50	1/2
6	5/8	15.75			

Standard package 100 pieces per size Minimum Quantity.

BLACK BAKELITE SWITCH NAME PLATES-Fig. 519 **Engraved White Lettering**

\$.50

WO -WO

wo -

Stock name p	lates are:			
Anchor Light		Horn	w	↑ Siren
Anchor Winch	WA-	- Ignition		Spreader Light
Bilge Pump	****	Lights	WI	-Stbd. Light
Blower	14/0 -	-Master		Starter
Bow Light	w	Masthead L	ight W/	- Stern Light
Cabin Lights		Misc.	wo	
Choke		Neutral		Tachometer
Compass		Off	wo	- Throttle
Deck Lights		On	WO	Towing Lights
Docking Light		Outdrive Ti	. Wo	- Towing Lights Water System
Dome Lights		Panel Light	S	Wiper
Engine Room	24	Pilot		12 Volt
Fan	wo-	Port Light	WO	~ 32 Volt
 Flood Lights 	44,000	Radio		110 Volt
Forward	wo~	Range Ligh	t	110V AC
Fuel		Reverse		110V DC
Fuel Pump		Running Li	ghts	
- Heater	wo-	Searchlight		
				Weight
	Length	Width	Screw	Per Dozen
Each	Inches	Inches	Size No.	Ounces

1/2

Standard package, 5 pieces each name. Minimum Quantity, Stock Names, 5 Pieces. Special name plates in standard size, \$.90 each. Minimum quantity 1 dozen each name. Special name plates in special sizes. Price on application.

1-1/2



Fig. 196



Fig. 121



Fig. 163 Single



Fig. 164 Double



Fig. 165 Triple

BE SURE TO SPECIFY SIZE



Fig. 519

1/2

PERKINS MARINE LAMP & DARDWARE CORP.





BACK VIEW OF IMPROVED PANEL

Fig. 517




Fig. 626




Fig. 647




Fig. 629




Fig. 694



Fig. 627

BLACK BAKELITE SWITCH PANEL-Fig. 517

Engraved White Lettering — Chromium Plated Brass Switches Improved 5 Gang Panel — With Fuse Holders

Our stock panel is illustrated. Dealer or user may change name plates as desired as they are removable. For additional selection see Fig. 519. For changes made at factory, add \$1,00 per panel.

The fuse holders will accommodate standard 1/4 x 1-1/4 glass tube fuses.

2000	Size	Weight
Each	Inches	Ounces
\$26.00	6-1/2×4-1/4	10

Spare Switches, See Fig. 745, No. 2 Spare Fuse Holders, \$1.00 each.

FUSE PANELS-Fig. 626

Molded Plastic Base — Brass Parts — For 20 Amp. Glass Fuses

Number of Gangs			Weight Ounces
3	\$2.00	2-1/4x2-7/16x3/16	2
4	2.75	3 x2-7/16x3/16	2-1/4
5	3.25	3-3/4×2-7/16×3/16	2-1/2
6	4.00	4-1/2x2-7/16x3/16	2-3/4

Standard package 5 pieces

COMBINATION FUSE AND TERMINAL BLOCK-Fig. 647

With Heavy Duty Binding Posts - Molded Plastic Base - Brass Parts - For 20 Amp. Glass Fuses

Number Of Gangs	Each	Dimensions Inches	Weight Ounces
4	\$ 7.50	3 x3-5/16x3/16	3-1/2
6	10.50	4-1/2×3-5/16×3/16	5
8	13.00	6 x3-5/16x3/16	7
12	20.00	9 x3-5/16x3/16	11

Standard package 5 pieces.

FUSE PANELS-Fig. 629

With Single Buss Bar — Molded Plastic Base — Brass Parts — For 20 Amp. Glass Fuses

Number Of Gangs	Each	Dimensions Inches	Weight Ounces
4	\$ 4.00	3 x2-7/16x3/16	2
6	6.00	4-1/2x2-7/16x3/16	3
8	8.00	6 x2-7/16x3/16	4
12	12.00	9 x2-7/16x3/16	6-1/2

Standard package 5 pieces.

FUSE PANEL-Fig. 694

Molded Plastic — Brass Metal Parts — For Glass Fuses up to 30 Amp

For two active fuses and one spare.

Each	Dimensions Inches	Length Fuse Inches	Weight Ounces
\$1.80	2-7/16x1-1/2x3/16	1-1/4	1-1/2
Standard pac	kage 5 pieces.		

TERMINAL BLOCKS-Fig. 627

Molded Plastic Base — Brass Parts

Number of Gangs Each Dimens

Number of Gangs	Each	Dimensions Inches	Weight
2	\$1.25	1-1/2×1-1/2×3/16	1-3/4
4	2,30	3 x1-1/2x3/16	2
6	3.50	4-1/2×1-1/2×3/16	2-1/4

Supplied in even number of gangs only. Standard package 5 pieces.

BUY STANDARD PACKAGES



ERKINS MARINE LAMP & WARDWARE CORP.

MODULAR SWITCH PANELS

CHROMIUM PLATED

Embossed Turquoise Lettering — Aluminum Matte Background — Self-Adhesive Name Plates — Chromium Plated Brass Toggle Switches — Bakelite Fuse Holders for Glass Fuses.

Add to or remove sections as desired, size of panel and quantity of switches regulated only by the space available.

ASSEMBLED 5 POSITION PANEL-Fig. 512

This is a stock panel but section "B" may be added or names changed by dealer or owner. See selection of name plates below.

Dimensions Inches Weight 6-1/4x3-3/4 16 \$23.00

Note - This panel assembled with one section "A". Four section "B". One section "C"

MODULAR SECTIONS - Fig. 511

To be purchased individually and assembled by owner to meet requirements.

SECTION "A"

As illustrated, consists of top mounting panel, one switch, one fuse holder, no name.

> Dimensions Inches Weight Each 3-1/2 1-3/4x3-3/4 \$3.50

SECTION "B"

Consists of one switch, one fuse holder, no name.

Weight *Dimensions Inches Each 2-1/2 7/8x3-3/4 \$3.50

SECTION "C"

Consists of bottom mounting panel.

*Dimensions Inches Weight 2-1/4 1x3-3/4 \$1.35

*Does not include assembly eyes.

NAME PLATE FRAMES - Fig. 531

Chromium Plated

To accommodate any of the following embossed self-adhesive name plates.

Dimensions Inches Weight Each \$.28 1-1/2×1/2 1/2

Standard package-10 pieces.

ALUMINUM NAME PLATES - Fig. 490

Embossed turquoise lettering - self adhesive. For all above panels and frames.

Name Selection Available.

Anchor Light Bilge Pump Blower Cabin Lights Compass

Dome Light Fuel Horn Masthead Light Misc.

Radio **Running Lights** Spreader Light Starter Wiper

Each \$.30

15/16 x 3/8




Fig. 512

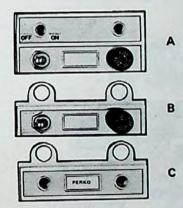


Fig. 511




Fig. 531



Fig. 490

Standard package-10 pieces.

Note - Personalized Name Plates for Section "C" supplied in minimum quantity of 50 pieces. Price on application.

PERKINS MARING LAMP & DARDWARE GORP

\$रेड




Fig. 105




Fig. 321




Fig. 366




Fig. 688



PUSH AND PULL SWITCHES—Fig. 105 All Brass — 2 Terminal — OFF - ON

With Screw Terminals

No.	Chromium Plated Each	Diam. Neck Inches	For Wood Thickness Inches	Length Overall Inches	Diam. Knob Inches	Weight Ounces
1 2	\$1.80 \$2.00	3/8 3/8	1 1-1/4	3 3-1/4	3/4 3/4	2 2-1/2
	Wi	th Quick	Disconnec	t Termin	als	
3	\$1.80	3/8	1	3	3/4	2
	ndard packa lable in Skin P			tion.		

PUSH-PULL SWITCH-Fig. 321

All Brass - 3 Terminal - OFF - ON - ON

First "On" Position Energizes One Circuit. Second "On" Position Energizes Other Circuit.

Ideal for Anchor Light on separate circuit from Running Lights, all on one switch.

Chromium Plated Each	Diam. Neck Inches	Diam. Knob Inches	For Wood Thickness Inches	Weight Ounces
\$2.50	3/8	3/4	1	3-1/4

Standard package 10 pieces.

3-POSITION PUSH-PULL SWITCH-Fig. 366 All Brass - 2 Circuit - OFF · ON · ON

For use with combination bow and anchor lights illustrated on pages 6 and 7. First position is off; second position for side, stern and bow lights; third position is for anchor light.
. . illuminates both compartments of bow-anchor light.

Chromium Plated Each	Diam. Neck Inches	Diam. Knob Inches	For Wood Thickness Inches	Weight Ounces
\$2.50	3/8	3/4	1	3-1/4

Standard package 10 pieces.

3-POSITION PUSH-PULL SWITCH-Fig. 381

All Brass - 3 Terminal - 3/4 Inch Chromium Plated Knob 3 position switch - OFF - ON - ON

First "on" position energizes one circuit. Second "on" position energizes all circuits.

With Screw Terminals Diam. For Wood Length

No.	Plated Each	Neck	Thickness	Overall	Weight
1	\$2.45	3/8	1	3-3/4	3
	With C	uick Dis	connect Te	rminals	
3	\$2.25	3/8	1	3-3/4	3

Standard package 10 pieces.

TOGGLE SWITCH-Fig. 688

All Brass - Screw Posts - No Leads - 30 Amp.

Nickel Plated Each	Length Neck Inches	Diam. Neck Inches	Max. Thickness of Panel Inches	Weight Ounces
\$1.25	3/8	7/16	3/16	1

Standard package 10 pieces.

TOGGLE SWITCHES-Fig. 745

Brass with Bakelite Insulation — With 6 Inch Wire Leads — 20 Amp.

Nickel Plated Each	Neck Inches	Diam. Neck Inches	Between Lock Nuts Inches	Weight Ounces
\$1.05	7/16	7/16	5/16	3/4

With watertight cap and chain, add \$1.20 each.



MOMENTARY STARTER SWITCH OR DASHBOARD HORN BUTTON-Fig. 255

All Brass - Push Button Type - 2 Point, 2 Terminal Spring Action - Chromium Plated Button - 15 Amp.

With Screw Terminals

No.	Each	Diameter Neck Inches	For Wood Thickness Inches	Weight Ounces
1	\$2.50	5/8	1	2-1/2

With Quick Disconnect Terminals

2-1/2 \$2.30 Standard Package, 10 Pieces



Available in Skin Pack - See Skin Pack Section

NEW WATERPROOF

MOMENTARY STARTER SWITCH OR DASHBOARD HORN BUTTON-Fig. 306

All Brass - Push Button Type - 2 Point, 2 Terminal Spring Action - Neoprene Cover Over Button - 15 Amp.

With Screw Terminals

No.	Each	Neck Inches	Thickness Inches	Weight Ounces
1	\$3.25	5/8	1	2-1/2
	With Quic	k Disconne	ct Terminals	
3	\$3.00	5/8	1	2-1/2

Standard Package, 10 Pieces Spare covers with Nut. \$1.00 each. - * -

IGNITION LOCK SWITCH-Fig. 316

Face Plate Chromium Plated - 2 Terminal - 2 Keys - 30 Amp. - OFF - ON

No. 1 Die Cast Zinc Housing

No. 2	All Brass	Diameter Neck	Length Neck	Weight
No.	Each	Inches	Inches	Ounces
1	\$3.40	3/4	5/8	4
2	4.85	13/16	1	4-1/2

Standard Package, 10 Pieces

Available in Skin Pack - See Skin Pack Section.

IGNITION-STARTER SWITCH-Fig. 310

All Brass - Lock Type - 3 Terminal - 2 Keys 3 position switch - OFF - IGNITION - START Returns automatically from start to ignition position. Face nut is chromium plated, springs are stainless steel.

	Diameter Neck	Length Neck	Weight
Each	Inches	Inches	Ounces
\$6.00	3/4	1-1/16	4-1/2

Standard Package, 10 Pieces


MAGNETO IGNITION STARTER SWITCH-Fig. 304


All Brass - 5 Terminals - 2 Keys -3 POSITIONS - OFF - RUNNING - START

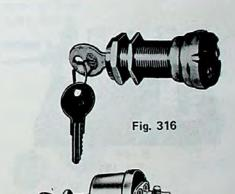
Face Nut Chromium Plated, Stainless Steel Springs

Each	Diameter Neck Inches	Length Neck Inches	Weight Ounces
\$6.25	13/16	1-1/4	8

Standard package, 5 Pieces.







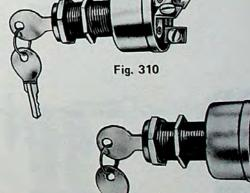







Fig. 85-A

PERKINS MARINE LAMP & HARDWARE GORP,



Red Lexan Plastic Housing — Vapor Tight — Bakelite Control Knob — Copper Contacts — Brass Terminals — Stainless Steel Spring.

For Use With Alternators or Generators.

Rated at 210 amperes continuous, 315 amperes intermittent. (6, 12, and 32 volts)

Supplied for flush mounting with battery cable through bulkhead.

Tested and accepted for labeling and listing by the Yacht Safety Bureau, Inc.

Fig. 85-A for 2 or more batteries

Fig. 96 for a single battery.

Diameter

Each	Diameter Inches	Depth	Weight
\$16.50	5	1-3/4	10
\$10.00	9	1.0/4	10

If offset mounting is required permitting cable to pass in back of housing, we supply a set of offset legs 1/2 inch long. Per set \$.65.

Spare Control Knobs \$.85 each.



OFF ON

Fig. 96

Available in Skin Pack - See Skin Pack Section.






Fig. 191

KNIFE OR BATTERY SWITCHES-Fig. 191

Ebony Asbestos Base - High Jaws - One or Two Pole - Single or Double Throw - 250 Volt D.C. - 500 Volt A.C.

SINGLE POLE - SINGLE THROW

No.	Each	Amps	Dimensions Base Weight Inches Pounds
1 2 3	\$ 9.50 16.75	60 100	6-3/4 x 1-5/8 x 5/8 3/4 6-3/4 x 2 x 3/4 2-1/2
	26.50	200	10 x3 x1 4
	POLE - D	OUBLE	THROW
4	\$14.50	60	9-1/4 x 2 x 3/4 3-1/2
5	29.00	100	10 x 3 x 3/4 4
6	43.50	200	12 x 4 x 1 8
DOUBLE	FPOLE -	SINGLE	THROW
7	\$12.50	60	6 x 4-1/2 x 5/8 3
8	24.00	100	7-1/8 x 5 x 3/4 3
9	41.50	200	9-1/2 x 6 x 1 10-1/4
DOUBL	E POLE -	DOUBLE	THROW
10	\$19.50	60	9-1/2 x 6 x 3/4 5-1/4
11	45.50	100	10-1/4 x 7 x 3/4 8-1/2
12	65.50	200	15 x 7-3/4 x 1 16



Fig. 1087 Ceiling Type



Fig. 1090 Bulkhead Type

VAPOR-PROOF FIXTURES-Figs. 1087 & 1090

Combination Junction Box — Ceiling and Bulkhead Type 6" Cast Guards — Screw Glass Globes — Clear — Pressure Die Cast Aluminum — Non Corrosive — Satin Finish.

Fig.	Туре	Each	For Lamp Wattage	Weight Pounds
1087	Keyless	\$22.00	60 to 100	1 3/4
1090	Keyless	24.50	60 to 100	2

Spare Guards, \$7.50 Each. Spare Globes, \$3.50 Each.

Above fixtures have four 1/2 inch I.P.S. tappings. With Colored Globes, Red, Green or Amber Price on Application.



PERKINS MARINE LAMP & DARDWARE GORP.

WATERTIGHT DECK CONNECTIONS-Fig. 1189

Brass with Black Plastic Caps — Double Contact — Chromium Plated

The caps snap on or off for quick connection. The connector is brass, well insulated.

Each Diameter Inches Unches Ounces \$5.60 1-5/8 1-3/16 2

Standard Package, 10 Pieces

WATERTIGHT DECK CONNECTION-Fig. 1190

Zamak with Plastic Caps — Double Contact — Chromium Plated

Same as above Fig. 1189 in every detail except metal flange is Zamak.

Each \$ 2.90

Standard Package, 10 Pieces

WATERTIGHT CABLE OUTLETS—Figs. 424 & 1191 All Brass or Zamak — Chromium Plated

Has rubber grommet for watertight passage of cable through deck or bulkhead, also prevents chafing of cable insulation.

Fig. 424 Each	Fig. 1191 Each	Diameter Base Inches	For Cable Inches	Weight
\$3.25	\$2.00	1-1/4	5/16	1

Standard Package, 10 Pieces

LIGHT DUTY SHIP TO SHORE CONNECTOR—Fig. 72 110 Volts — 25 Amps. — 2 Wire

Bakelite base has light duty male terminal. Plug is phenolic with bronze female prongs, all rubber covered. Will accommodate No. 10 wire. Plug locks in base. A chained rubber cap for base when disconnected.

Diam. Base Of Hole
Complete Overall Base Required Weight
Each Inches Inches Inches Ounces
\$4.25 3-1/8 3/4 1-3/4 5

Part A — Complete with Cap and Chain, each \$2.50
Part B — Live Connector only, each \$1.25 Parts B and C —
Connector with cover, each \$2.50

Part C - Less Part B, each \$1.80

Part A - only supplied complete as illustrated

FUSED LINE CONNECTOR — Fig. 786 Molded Bakelite — With 20 AMP. Fuse and Wire Leads

For Standard Glass Fuses 1-1/4 Inches Long.

Each Length Inches Diameter Ounces \$.80 2-1/8 5/8 3/4

Standard Package, 10 Pieces

HORN PUSH BUTTON - Fig. 275

Brass - Chromium Plated - Bakelite Button and Interior

Chromium Plated Overall Holes Inches Inches Ounces
\$1.55 2-5/8 2-1/8 1-1/2 1

Standard Package, 10 Pieces



Fig. 1189



Fig. 1190



Fig. 424-All Brass Fig. 1191-Zamak

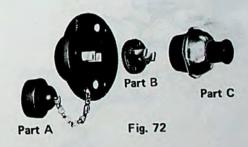




Fig. 786



Fig. 275

PERKINS MARINE LAMP & HARDWARE CORP.



Fig. 268



Fig. 277





Fig. 329






Fig. 707

SPREADER FLOODLIGHT-Fig. 268

All Brass - Chromium Plated - Sealed Beam - 12 Volts

A fully watertight unit for flood-lighting decks, anchorages, docks or sails.

	Diameter Overall	Depth	Mounting Plate	Weight
Each	Inches	Inches	Inches	Pounds
\$17.50	4-5/8	4-1/4	5-5/8 x 3/4	1-1/4

Spare sealed beam units, \$3.50 each

"JUNIOR" SPREADER LIGHT—Fig. 277
All Brass — Chromium Plated — With 12 Volt, 6 C.P. Bulb

For small sail boats with limited electrical facilities.

Fort	Diameter Overall	Depth	Mounting Plate	Weight
Each	Inches	Inches	Inches	Ounces
\$8.35	3	3	3-1/8 x 7/8	5

Can be furnished with 15 C.P. Bulb, add \$.30 each.

"NON-FOULING" SPREADER LIGHT—Fig. 265
All Brass — Chromium Plated — With 12 Volt, 6 C.P. Bulb

For mounting flush to spreader, will not foul sheets or halyards. Has many other uses aboard the boat.

Ε	ach	Overall Inches	Depth	Weight Ounces
\$5	.75	2-3/4	1-1/8	2-1/2

MEAL AND ABSENT LIGHT—Fig. 329

Cast Bronze — Watertight — Double Contact Bayonet Socket

For mounting on yardarm. Supplied with two fresnel globes, one blue, the other clear, Fig. 250.

Chromium Plated Each	Size Base Inches	Length Overall Inches	Diam. Globe Inches	Wt.
\$31.50	3-3/8 x 1-3/4	9	2-1/2	2
the see Fig 3	37 all sizes liste	d.		

ADJUSTABLE UTILITY LIGHT - Fig. 1254

Zamak Die Casting — Chromium Plated — Bayonet D.C. Socket — Complete With 12 Volt 6 C.P. Bulb — Shield Swivels To Any Desired Position

A shielded light serving numerous requirements. For berths, instrument panels, chart table, etc.

Each	Overall Inches	Length Neck Inches	O.D. Neck Inches	Weight Ounces	
\$4.40	2-5/8	3/4	7/8	6	

ELECTRIC COMPASS LIGHT-Fig. 707

Brass - Chromium Plated

To be mounted on compass box for illuminating compass at night.

Chromium Plated	Height Overall	Weigh
Each	Inches	Ounce
\$6.75	8	5



PERKINS MARINE LAMP & DARDWARE GORP,

INDICATOR LIGHT-Fig. 134 WITH DIMMER FOR NIGHT RUNNING

Polished Chromium Plated Brass Bezel

Chromium Plated Facing Washer - Red Lens **Screw Terminals**

To regulate the brightness of light simply rotate the Bezel

Each	Diameter Lens Inches	Max. Panel Thickness Inches	Diameter Bezel Inches	Weight Ounces
\$4.75	1/2	1/2	7/8	1-1/2
	Lamp Not I	ncluded - See Fi	g. 56 No. 5.	

INDICATOR LIGHT-Fig. 135

WITHOUT DIMMER

Polished Chromium Plated Brass Bezel

Chromium Plated Facing Washer - Clear Lens Screw Terminals

Each	Diameter Lens Inches	Max. Panel Thickness Inches	Diameter Bezel Inches	Weight Ounces
\$4.10	3/4	1/2	7/8	1-1/2

Printed discs indicating switch or light, available for this unit. Also colored lenses, prices on application.

Lamp Not Included - See Fig. 56 No. 5.




Fig. 136 for snap in mounting in thin panels.

Fig. 137 with Tinnerman nut for mounting in thick panels.

Fig.	Each	Diameter Lens Inches	For Diameter Hole Inches	Overall Length Inches	Weight Ounces
136	\$1.50	3/8	3/8	1-5/8	1/2
137	1.65	7/16	1/2	1-3/8	1/2

Available in green or blue, price on application.

INSTRUMENT PANEL LIGHT-Fig. 139

Non Corrosive - Waterproof - Chromium Plated

An excellent shielded light for instruments or charts.

Each	Diameter Shield Inches	Diameter Bezel Inches	Max. Panel Thickness Inches	Weight Ounces
\$4.00	1/2	3/4	3/8	3/4
	Lamp Not Inc	luded - See Fig.	56 No. 5.	

UTILITY LIGHT-Fig. 140 White Nylon - With 12 Volt Lamp

For instruments, charts or general fair illumination.

Each	Inches	Ounces	
\$1.60	1-3/8 x 5/8	1/4	
\$1.60	1-3/0 X 5/8		

DASHBOARD LAMP - Fig. 184

Brass - Chromium Plated - Double Contact Socket With Switch - For 6 C.P. Bulb

Bulb is not included.

	Length Overall	Size Base	Weight
Each	Inches	Inches	Ounce
\$4.60	2-1/2	1-11/16 x 1-3/16	1-3/4



Fig. 134



Fig. 135



Fig. 136







Fig. 140

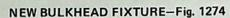


Fig. 184

Standard Package, 10 Pieces

PERKINS MARINE LAMP & HARDWARE CORP

ALL VOLTAGES TO 110



Zamak Die Casting - Chromium Plated Medium Screw Socket - Turn Switch

	Size
	Base
ch	Inches

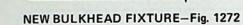
Projection Inches 2-5/8

Weight Ounces 10



Available in Colors. See Acry-Color Section.

2-1/2×1-3/4



With Power Take-off Receptacle Zamak Die Casting - Chromium Plated Medium Screw Socket - Turn Switch

	Size
	Base
Each	Inches
\$3.85	2-1/2x1-3/4

Projection Inches 2-5/8

Weight Ounces 10



Available in Colors. See Acry-Color Section.

BULKHEAD OR CEILING FIXTURE—Fig. 1212

Zamak Die Casting - Chromium Plated White Plastic Globe

NEW

Two D.C. Bayonet Sockets - Turn Switch

This fixture designed for arrangement in Modular Form, i.e. More Light or Ship to Shore Hook Up.

Length Each \$5.75 5-1/2

Width Inches 41/2 Depth Inches 1-1/2

Weight Ounces 12



Available in Colors. See Acry-Color Section.

STREAMLINE PATTERN — Figs. 217 and 450

Zamak Die Casting or Cast Bronze with Turn Switch **Medium Screw Sockets**

Fig.	Polished Bronze Each	Chromium Plated Each	Size Base Inches	Projection Less Lamp Inches	Weight Ounces
217		\$3.00	2-1/2×2-1/4	2-1/2	8
450	\$8.20	8.85	2-1/2x2-1/4	2-1/2	11

Spare socket with switch, \$1.10 each.



Fig. 217 available in colors. See Acry-Color Section.

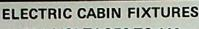
STREAMLINE PATTERN - Fig. 1295

Medium Screw Socket

With Power Take-Off Receptacle for Electric Razor and Appliances - Zamak Die Casting - Chromium Plated -**Turn Switch**

Chromium	Size	Drop	Depth	Weight
Plated	Base	Less Lamp	Less Lamp	
Each	Inches	Inches	Inches	
\$3.60	2-1/2×2-1/4	2-1/4	2-1/2	8-1/2

Spare socket with switch \$1.10 each Spare power receptacle \$.50 each. Available in Colors. See Acry-Color Section.










Fig. 1212



Fig. 217 - Zamak Fig. 450 - Bronze



Fig. 1295



Fig. 217 Available in Skin Pack. See Skin Pack Section.





PERKINS MARINE LAMP & DARDWARE CORP.

CABIN FIXTURE

Aluminum - Acry-Color Finish - Translucent White Plastic Shade - Medium Screw Socket - Turn Switch - Adjustable

\$7.25

Height Normal Projection Inches 3-1/4

Weight



Fig. 370 BK-Black Fig. 370 BR-Royal Bronze Fig. 370 GD-Gold

ADJUSTABLE BERTH LIGHT

Aluminum - Acry-Color Finish - Push Switch in Wall Plate Adjustable Angle.

With metal shade for directional light or with translucent white plastic shade for diffused light.

No. 1 has double contact bayonet socket. No. 2 has medium screw socket.

No.	Fig. 341 Each	Fig. 372 Each	Normal Projection Inches	Diameter Wall Plate Inches	Weight Ounces
1	\$ 9.50	\$8.50	4-1/4	3-5/16	5-1/2
2	10.75	9.75	4-3/4	3-5/16	7

DOUBLE ADJUSTABLE BERTH LIGHT

Aluminum - Acry-Color Finish.

For ship and shore current. Shades are adjustable to any angle. Has two push switches, one for each socket.

No. 1 has two bayonet double contact sockets.

No. 2 has two medium screw sockets.

No.	Each	Height Overall Inches	Normal Projection Inches	Diameter Wall Plate Inches	Weight Ounces
1	\$15.00	5-1/2	4	3-3/8	10-1/2
2	16.25	7	4-3/4	3-5/8	13





Fig. 354 BK Fig. 354 BR Fig. 354 GD See Above

Color Information? - See Acry-Color Section.

MARINE SHIELDS FOR FIXTURES - Figs. 27 & 28

Translucent Plastic - Washable - Hand Laced to Brass Plated Frame - Painted or Plain

Colorful painted marine design makes these shields very decorative and appropriate for a yacht stateroom, cabin, club or marine room. Metal clip is for bulb up to 60 watts.

Painted Each \$2.60

Plain Each \$2.00 Width 4-1/2 4-5/8

Weight

Standard Package, 10 Pieces

SHIELD DESIGNS - Figs. 33, 34, & 36

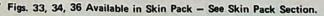
Same quality and construction as Figs. 27 and 28 above. Attractive two color marine designs suitable for hanging and upright bulb.

> Painted \$2.60

Inches 4-1/2

Standard Package, 10 Pieces







For Hanging Bulb Fig. 27



For Upright Bulb Fig. 28



Fig. 33 Fig. 34

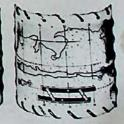
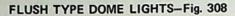


Fig. 36

PERKINS MARINE LAMP & HARDWARE GORP



Fig. 308



Brass - Chromium Plated - With Switch - With Fig. 257 Globe - Double Contact Socket

For installation into the ceiling, providing more headroom and modern lighting.

No.	Diameter Glass Inches	Each	Diameter Overall Inches	Depth Above Flange Inches	Depth Below Flange Inches	Weight Ounces
1	4	\$ 9.25	4-1/2	3/4	1-1/4	7
2	5	10.25	5-1/2	3/4	1-1/2	9
Avai	lable in Colo	rs - See A	cry-Color Se	ction.		



DOME LIGHTS - Fig. 300

Brass — Chromium Plated — With Push Switch — With Fig. 257 Globe — Double Contact Socket

	Diameter Glass		Diameter Overall	Depth Overall	Weight
No.	Inches	Each	Inches	Inches	Ounces
1	4	\$10.25	5-3/8	1-7/8	9
2	5	11.50	6-1/2	2	11



Available in Colors - See Acry-Color Section.



DOME LIGHT - Fig. 294

Wrought Brass - Chromium Plated - Toggle Switch - Double Contact Socket

With Fig. 257 Diffusing Globe.

No.	Diam. Glass Inches	Each	Base Inches Diam.	Depth Overall Inches	Weight Ounces
1	3	\$13.50	4-1/4	2	6
2	4	14.25	5-1/2	2-1/4	9
3	5	17.25	6-1/2	2-1/2	15
4	6	20.50	7-1/2	2-3/4	20



Fig. 294

DOME LIGHT - Fig. 385

Wrought Brass — Chromium Plated — Opal Globe — Toggle Switch

With Fig. 346 Medium Screw Socket

Each	Diam. Base Inches	Globe Inches	Depth Inches	Weight Ounces
\$20.00	7	5-3/8	2-5/8	16

Bulb with medium screw base for this light, see Fig. 340. Spare globes, see Fig. 133.



Fig. 300

Fig. 385

DOME LIGHT - Fig. 555

Cast Bronze — Chromium Plated — Toggle Switch — With Fig. 257 Diffusing Globe

Has Fig. 346 medium screw socket and will accommodate a 15-watt bulb. Fig. 340.

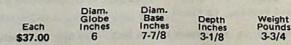




Fig. 555



PERKINS MARINE LAMP & DARDWARE CORP

SHIP-N-SHORE DOME LIGHT - Fig. 318

White Translucent Plastic Globe — 18-8 Stainless Steel Base — Brass Sockets — 3 Position Toggle Switch for Dual Voltage

Complete with 2, 12 volt and 2, 110 volt bulbs, all double contact bayonet base.

Each Inches Unches Inches Ounces \$19.00 9-3/4 3-3/4 1-7/8 14



DOME LIGHT - Fig. 753

Wrought Brass - Toggle Switch - Nickel Plated Reflector Frosted Glass Fig. 132 - Medium Screw Socket Fig. 346

Will accommodate bulbs up to 100 watts.

No. 1 has one socket and switch.

No. 2 has two sockets and switches. This light is desirable for ship and shore current.

No.	Chromium Plated Each	Diameter Base Inches	Diameter Glass Inches	Depth Overall Inches	Weight Pounds
1 2	\$47.00 49.50	9-1/2 9-1/2	8	3	2 2-1/4



Fig. 753

MODERN DESIGN DOME LIGHTS - Figs. 761 & 763

Chromium Finish — Nylon Base and Globe — With 12 Volt, 15 C.P. Fig. 70 Bulb — Impervious to Heat and Salt Atmosphere

Figs.	Each	Length Overall Inches	Width Overall Inches	Depth Overall Inches	Weight
761	\$3.00	7	2-3/4	3/4	2
763	3.25	6-1/8	2-3/4	1-1/8	2-1/2



Fig. 761



Fig. 763

WATERTIGHT DOME LIGHT - Fig. 1266

Cast Bronze - Double Contact Socket - Diffusing Globe

For small boats. Will accommodate up to a 21 C.P. bulb. With stainless steel reflector, toggle switch and one packing gland for cable.

Plain Bronze Each	Chromium Plated Each	Extreme Diam. Inches	Diam. Globe Inches	Extreme Depth Inches	Weight Pounds
\$20.00	\$27.00	3-1/2	3-1/4	2-3/4	1-3/4

Spare Sockets, \$.85 each. Spare Globes, \$1.15 each. Extra packing glands installed, \$3.00 for each gland.



Fig. 1266

PERKINS MARINE LAMP & HARDWARE GORP.



Fig. 312



Fig. 168



Fig. 141



UNIVERSAL WALL OIL LAMP - Fig. 312

Brass

Has polished reflector and gives excellent illumination. Uses No. 2 size wick. Fig. 94 clear chimney and Fig. 173 burner.

Polished Brass Each	Spare Chimneys Each	Spare Burners Each	Height of Back Inches	Diam. of Fount Inches	Weight Pounds
\$13.50	\$1.55	\$1.65	9	5	1-1/2

JUNIOR CABIN OIL LAMP - Fig. 168

Double Swing - Weighted Base - All Brass

Same construction as our well known Newport Cabin Lamp Fig. 141, but reduced in size for use where space or headroom is limited.

Polished Brass Each	Chromium Plated Each	Overall Height Inches	Exten- sion Inches	Capacity Fount Pints	Weight Ounces
\$23.00	\$25.50	9	5	1/2	19

NEWPORT CABIN OIL LAMP - Fig. 141

Double Swing - Weighted Base - All Brass

This lamp is of very sturdy construction, refined appearance and minimum practical extension from wall. Diameter of wall plate 2-1/2 inches.

No.	Polished Brass Each	Chromium Plated Each	Overall Height Inches	Exten- sion Inches	Capacity Fount Pints	Weight Pounds
1	\$27.00	\$29.50	10-1/2	5-1/2	1	1-3/4
2	28.00	31.00	12-1/2	6	1-1/4	2

SMOKE BELL AND ARM — Fig. 128

All Brass

No.	Polished Brass Each	Chromium Plated Each	Diam. Bell Inches	Extension to Center Inches	Weight Ounces
0	\$6.00	\$7.75	3-1/2	3-1/2	3-1/2
1	6.00	7.75	4	3-3/4	4
2	6.00	7.75	4	4	4

No. 0 size is for lamp Fig. 168.

No. 1 and 2 sizes are for lamp Fig. 141.

SPARE PARTS FOR CABIN LAMPS

No.	E	ach
0 and 1 5	Spare Burners Fig. 231\$1.	.90
0 and 1 5	Spare Chimneys Fig. 230 1	.10
2 Spare E	Burners Fig. 242 No. 2 4	.10
2 Spare C	Chimneys Fig. 267 No. 2	00



PERKINS MARINE LAMP & DARDWARE CORP.

PERKO STAINLESS STEEL ALCOHOL STOVE — Fig. 364 2 BURNER — PRESSURE TYPE — SATIN FINISH

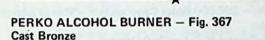
18-8 Stainless Steel Body and Tray. Cast Bronze Slotted Burners. Brass, Chromium Plated Guard Rail. Tray is removable for cleaning. Air pressure gauge shows best working pressure.

Pressure pump is brass and has back pressure valve. Fuel tank is hidden behind front apron and holds 1-1/8 gallons. Its top is lined with sheet asbestos for heat insulation.

Front section of guard rail is removable.

Perko Burners are by reputation the most dependable and fastest heating of all alcohol burners in the marine field. Using a good grade of "burning alcohol," both burners will operate for 14 hours on one gallon of fuel and one pound of pressure.

Complete Each	Extreme Length Inches	Extreme Width Inches	Extreme Height Inches	Weight Pounds
\$132.00	20-1/2	12	8-1/2	27



Complete	Each \$26.00
Wire Brush Filters Only	. 3.30
Priming Pan Only	
Packing Nut for Valve Stem	65

AIR PUMPS — Fig. 368
All Brass — For Alcohol Stoves

Each	Length	Diameter	Weight
	Inches	Inches	Ounces
\$5.00	5	3/4	6

OFFSET FUNNEL - Fig. 365

Heavy Gauge Zinc - Brass Strainer

In addition to filling stoves, this funnel is handy for many purposes on the boat or at home.

Each	Capacity Ounces	Diam. Mouth Inches	Diam. Spout Inches	Weight Ounces
\$3.60	3	3	3/8	2

ZINC MARINE OILERS-Fig. 326

Spring Brass Bottom

Complete Per Dozen	Extra Spouts Per Dozen	Capacity Ounces	Diam. Inches	Length Spout Inches	Weight Per Dozen Pounds
\$23.00	\$6.60	8	4	4	3-1/2

Standard Package, 12 Pieces. Minimum Quantity.



Fig. 364



Fig. 367



Fig. 368



Fig. 365

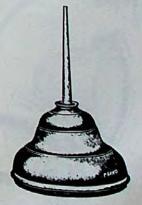


Fig. 326



ERKINS MARINE LAMP & HARDWARE CORP

PERKO SEALED BEAM SEARCHLIGHTS

All Brass - Chromium Plated - Clear Lens







Fig. 534




Fig. 440



Fig. 539

DECK CONTROL - Fig. 538

With Switch in Head

12 Volts - 50,000 Beam C.P. - Range About 1/4 Mile

Each	Diam. Lens Inches	Diam. Base Inches	Height Overall Inches	Weight Pounds
\$21.00	4-1/2	3-1/2	7-1/2	1-1/2

DECK CONTROL - Fig. 534

With Toggle Switch - 12 or 32 Volts

No. 2 - 12 Volts - 200,000 Beam Candlepower - Range About

No. 3 - 12 Volts - 250,000 Beam Candlepower - Range About 5/8 Mile.

No. 3 - 32 Volts - 260,000 Beam Candlepower - Range About

Horizontal Rotation 350 Degrees

No.	12 Volt Each	32 Volt Each	Nominal Diameter Inches	Dimensions Base Inches	* Height Above Deck Inches	Weight Pounds
2	\$65.00		6 4-7	/8 x 3-1/8 x 2	12	4-5/8
**3	66.50	\$72.00	7 4-7	/8 x 3-1/8 x 2	12-1/2	5

^{*}Height is overall, from deck to top of head. Length of head excluding handle 6 inches.

NOTE -

**This size has a larger, more powerful sealed beam unit. It does not have the lens bezel illustrated. The unit is held in by a snap ring. Easily removable for quick replacement.

HAND SEARCHLIGHTS - Figs. 440 and 539 Push Button Switch - 8 Feet of Coiled Cord

12 Volts - 50,000 Beam C.P. - Range About 1/4 Mile

No. 3 -

12 Volts - 250,000 Beam C.P. - Range About 5/8 Mile

32 Volts - 260,000 Beam C.P. - Range About 3/4 Mile

Fig. 440 has cigar lighter plug and loop in grip for hanging.

No.	12 Volt Each	32 Volt Each	Lens Inches	Weight Pounds
1	\$27.50		4-1/2	1-3/4
3	41.00	\$46.00	7	2-3/4

Fig. 539 has deck socket and is removable for portable operation.

No.	12 Volt Each	32 Volt Each	Diam. Lens Inches	Weight Pounds
1	\$30.00		4-1/2	1-7/8
3	47.00	\$52.00	7	2-1/2



EBKINS MARINE LAMP & HARDWARE CORP.

PERKO SEALED BEAM SEARCHLIGHTS

Brass Head - Cast Bronze Base - Chromium Plated -High Power - Long Distance Sealed Beam Spotlight Units

12 or 32 Volts

Size No. 2 - 12 Volts - 200,000 Beam Candlepower - Range About 1/2 Mile.

Size No. 3 - 12 Volts - 250,000 Beam Candlepower - Range About 5/8 Mile.

Size No. 3 - 32 Volts - 260,000 Beam Candlepower - Range About 3/4 Mile.

Horizontal Rotation 350 Degrees

PILOT HOUSE CONTROL - Fig. 535

With White Rubber Grip on Lever Handle

With finishing plate for underside of cabin top and position locking device.

No.	12 Volt Each	32 Volt Each	Nominal Diameter Inches	Dimensions Base Inches	*Height Above Deck Inches	Weight Pounds
3	\$80.00 81.50	\$87.00		/8 x 3-1/8 x 2 /8 x 3-1/8 x 2	12 12-1/2	5 5-1/2

**See note on fig. 534

For thickness of top or deck maximum 4-1/2 inches

*Height is overall, from deck to top of head.

Length of control below base, 7-1/4 inches.

Length of head overall, 6 inches.

For special length of control, price on application.

FLEXIBLE REMOTE CONTROL — Fig. 536 For Operation From Dash

Smooth operation in vertical and horizontal planes by single control handle on dash. Has attractive knob tightening device on dash for maintaining set position of head

	Cont			ntrol	Con	
No.	12 Volt Each	32 Volt Each	12 Volt Each	32 Volt Each	12 Volt Each	32 Volt Each
2	\$86.00		\$88.50		\$91.00	
3	87.50	\$93.00	90.00	\$95.50	92.50	\$98.00
No.	Nominal Diameter Inches	В	ensions ase ches	*Height Above Deck	Length Head Inches	Weight Pounds
2	6	4-7/8 x 3	-1/8 x 2	12	6	5
**3	7	4-7/8 x 3	-1/8 x 2	12-1/2	6	5-1/2
**See	note on fig	534				

SPECIFY SIZE NO. WHEN ORDERING

*Height is overall, deck to top of head. Above cable lengths are standard stock. Special lengths longer than above. add \$2.50 per foot or fraction thereof. Maximum length for smooth operation is 12 feet.

SPARE SEALED BEAM SPOTLIGHT UNITS - Fig. 433

No.	12 Volt Each	32 Volt Each	Watts	Amps.	Lens Inches	Beam C.P.
1	\$4.50		30	2.5	4-1/2	50M
2	7.25		100	8.3	6	200M
3	7.50		100	8.3	7	250M
3		\$12.25	200	6.4	7	260M

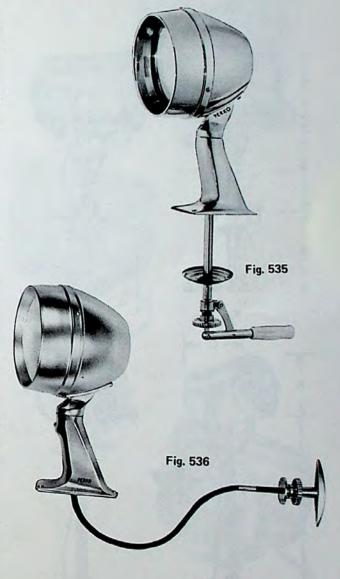



Fig. 433



SEALED BEAM YACHT SEARCHLIGHTS

All Brass Body — Cast Bronze Base and Parts — Waterproof Construction with Terminal Tube Cable Entrances — Position Holding Device — Highly Concentrated Spotlight Beam

12 or 32 Volts

12 Volts - 250,000 Beam Candlepower - Range About 5/8 Mile 32 Volts - 260,000 Beam Candlepower - Range About 3/4 Mile

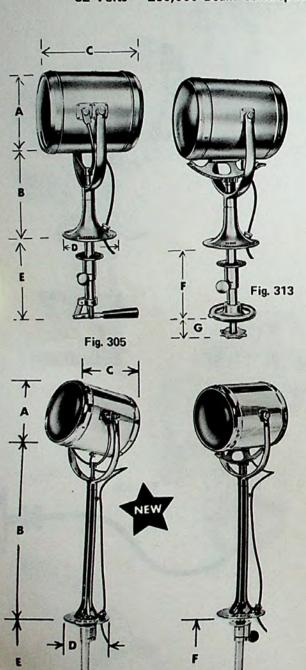


Fig. 327

CRUISER TYPE

LEVER CONTROL - Fig. 305 WHEEL CONTROL - Fig. 313

Painted	Polish	1	Chromium	
Gray	Brase		Plated	
Each	Each		Each	
\$180.00	\$180.		\$205.00	
Inches	"B" Inches 8-1/2	"C" Inches	"D" Inches 5-5/8	
"E"	"F"	"G"	Weight	
Inches	Inches	Inches	Pounds	
8-1/2	7-1/4	2	14	

For thickness of top or deck, maximum 4 inches. Spare Sealed Beam Units, see Fig. 433 No. 3.

Supplied with standard length of controls only. Special lengths in manufacturing quantity of 25 or more, price on application.

HOUSEBOAT TYPE

Chromium Plated

LEVER CONTROL - Fig. 327 WHEEL CONTROL - Fig. 348

Each \$220.00

"A" Inches	"B"	"C"	"D"
8	20	10	5-5/8
"E"	"F" Inches	"G" Inches	Weight Pounds
12	12	2	14

For thickness of top or deck, maximum 7-1/2 inches. Spare Sealed Beam Units, see Fig. 433 No. 3.

Supplied with standard length of controls only. Special lengths in manufacturing quantity of 25 or more, price on application.



PERKO "SOLAR-RAY" SEARCHLIGHTS

ALL VENTED

High Power — Mirror Reflector — 6-12-32-120 Volts — Heavy Gauge Brass Body — Cast Bronze Base and Parts — Waterproof Construction — Conventional Focusing Device

Fig. 883 DECK CONTROL

No.	Painted Gray Each	Polished Brass Each	Chromium Plated Each
1	\$200.00	\$200.00	\$235.00
2	275.00	275.00	315.00
3	320.00	320.00	370.00

Dimensions And Weight

No.	Diam. Reflector Inches	"A"	"B"	"C"	"D"	Weight Pounds
1	10	10-1/8	9	13	7	25
2	12	12-1/8	10	15	7	30
3	14	14-1/8	11	17	7	45

BULBS AND SOCKETS, SEE NOTE BELOW.

Fig. 884 LEVER CONTROL

No.	Painted Gray Each	Polished Brass Each	Chromium Plated Each
1	\$218.00	\$218.00	\$258.00
2	298.00	298.00	343.00
3	345.00	345.00	395.00

Dimensions and Weight

No.	Diam. Reflector Inches	"E"	Weight Pounds
1	10	8-1/2	30
2	12	8-1/2	35
3	14	8-1/2	50

Maximum Thickness of Deck, 4 Inches.
Other Dimensions see Fig. 883
BULBS AND SOCKETS, SEE NOTE BELOW.

Fig. 885 WHEEL CONTROL

No.	Painted Gray Each	Polished Brass Each	Chromium Plated Each
1	\$224.00	\$224.00	\$264.00
2	298.00	298.00	343.00
3	360.00	360.00	405.00

Dimensions and Weight

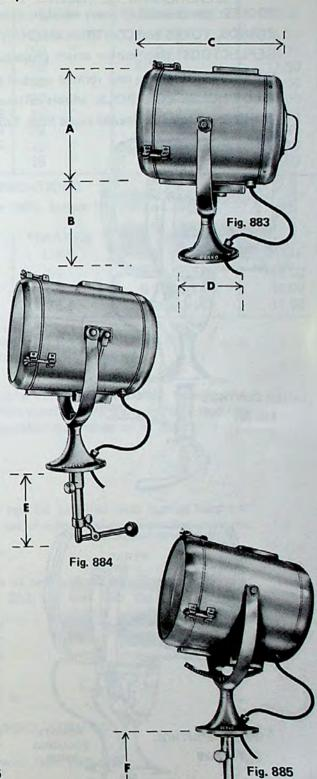
No.	Diam. Reflector Inches	"F" Inches	"G" Inches	Weight Pounds
1	10	7-1/2	1-1/2	30
2	12	7-1/2	1-1/2	35
2	14	7-1/2	1-1/2	50

Maximum Thickness of Deck, 4 Inches. Other Dimensions see Fig. 883

NOTE - WHEN ORDERING SEARCHLIGHT, GIVE FIG. NO. OF BULB OR TYPE OF SOCKET AS LISTED ON PAGE 65.

BULBS NOT INCLUDED IN ABOVE PRICES, SEE PAGE 65 FOR RECOMMENDATIONS AND OTHER INFORMATION.

10 INCH SIZE HAS SINGLE VENTILATION
12 AND 14 INCH SIZES HAVE DUAL VENTILATION





PERKO HIGH POWERED DE LUXE SEARCHLIGHTS

HEAVY DUTY - MARINE - ALL VENTED

With Mirror Reflector — 6-12-32-120 Volts — Packing Glands at Cable and Control Rod Entrances

BODIES: constructed of heavy wrought brass.

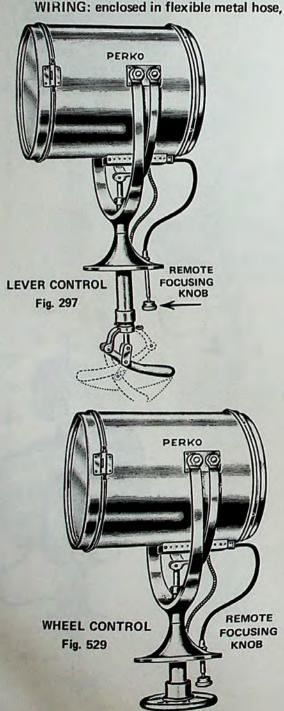
STANDS, YOKES and CONTROL MECHANISM are all cast bronze.

REFLECTORS: glass mirror which projects a highly concentrated beam of light a great distance.

FOCUSING DEVICE: new remote control type permits changing beam diameter from pilot house.

PILOT HOUSE CONTROLS: wheels or lever type. With locking device.

WIRING: enclosed in flexible metal hose, fully protected from weather.



LEVER CONTROLLED SEARCHLIGHT-Fig. 297

Size Inches	Polished Brass Each	Chromium Plated Each
8	\$345.00	\$380.00
10	380.00	415.00
12	465.00	510.00
14	555.00	600.00

WHEEL CONTROLLED SEARCHLIGHT-Fig. 529

Size Inches	Polished Brass Each	Chromium Plated Each
8	\$365.00	\$400.00
10	408.00	443.00
12	500.00	545.00
14	585.00	630.00

Size Inches	Diameter Reflector Inches	Range	Beam Candle Power
8	8	up to 3/4 mile	350,000
10	10	up to 1 mile	590,000
12	12	up to 1-1/2 miles	700,000
14	14	up to 2 miles	850,000

Size Inches	Length of Body Inches	Clearance of Glass in Door Inches	Height Above Deck Inches	Diameter of Base Inches	Weight Pounds
8	12-3/4	7-3/4	19	6-7/8	30
10	14-3/4	9-1/2	21	6-7/8	34
12	17	11-3/4	24	6-7/8	41
14	19	13-1/2	26	8-1/8	56

NOTES

Standard length of control below base; Fig. 297 all sizes. from base to fulcrum of handle is 8 inches; Fig. 529, all sizes from base to center of upper wheel rim is 6-1/2 inches. Maximum thickness of deck for standard Fig. 297 is 4-1/4 Inches. Fig. 529 is 5-1/2 Inches.

NOTE - GIVE FIG. NO. OF BULB TO BE USED - SEE PAGE 65. BULBS NOT INCLUDED IN ABOVE PRICES SEE PAGE 65 FOR RECOMMENDATIONS AND OTHER INFORMATION

8 and 10 INCH SIZES HAVE SINGLE VENTILATION 12 and 14 INCH SIZES HAVE DUAL VENTILATION



PERKO SEARCHLIGHTS IMPORTANT INFORMATION

FIG.	VOLTS	WATTS	*TYPE BASE	**RA		SEARCHLIGHT SIZE-INCHES	PRICE
800	6	108	MEDIUM SCREW	50 F	IOURS	8-10-12	\$10.75
801	12	130 C.P.	D.C. BAYONET	50	"	8-10-12	4.75
802	32	300	MEDIUM SCREW	50	"	8-10-12	17.50
805	32	500	MEDIUM PREFOCUS	50	"	8-10-12-14	27.00
806	32	900	MOGUL	100	"	12-14	37.50
807	120	500	MEDIUM PREFOCUS	25	"	8-10-12-14	9.25
809	120	750	MEDIUM PREFOCUS		"	12-14	15.00
810	120	1000	MEDIUM PREFOCUS	25 25	"	12-14	14.75
811	120	1000	MOGUL	25	"	12-14	20.00

"QUARTZ" TUNGSTEN-HALOGEN LAMP RECOMMENDATIONS

For more concentrated beam, longer distance, brighter light, longer life etc. we suggest these lamps in the following sizes.

	1			**RATED	SEARCHLIGHT	
FIG.	VOLTS	WATTS	BASE	LIFE	SIZE-INCHES	PRICE
816	12	100	2 PIN-PREFOCUS	50	8-10-12-14	\$11.00
817	32	225	2 PIN-PREFOCUS	50	8-10-12-14	18.00
820	120	600	2 PIN-PREFOCUS	75	8-10-12-14	12.50

* Illustrations of these bases are shown on page 42.

** These are the "Rated Average Laboratory Life-Hours" of the Bulb Manufacturer. No guarantee that the life is limited to the time indicated.

BULB INFORMATION NECESSARY -

To give good results the bulb and reflector must be perfectly compatible, therefore be sure to mention the Fig. No. of the Bulb desired. Peak candlepower is exceedingly sensitive to many factors, some of which are listed below, reduction may range up to 20%.

Light source out of focus by 1/32 inch.

Difference between Lamp Manufacturers

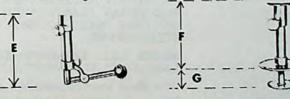
Under-voltage of only 4%.

SPECIAL CONSTRUCTION OF PEDESTAL -

Searchlights Figs. 297 - 529 - 883 - 884 - 885 can be supplied with special height of pedestal. Give overall height from deck to top of searchlight head not including controls. Supply sketch if possible. Price on application.

SPECIAL CONSTRUCTION OF CONTROLS -

We will supply special vertical length of controls to order. For Lever Controls per Figs. 297, 305 and 884 the "E" dimension, on Figs. 313, 529 and 885 the "F" and "G" dimensions below the base must be given.



LEVER CONTROL

WHEEL CONTROL

All Searchlights on Pages 63 and 64 are equipped with Halo Deflectors.

On painted searchlights, the controls below the base have brushed brass finish. Not painted.

All 12 and 14 inch searchlights have dual ventialtion, very necessary to dissipate the high heat of 500 or 1000 watt bulbs.








Fig. 778



Speedy Mounting Bracket

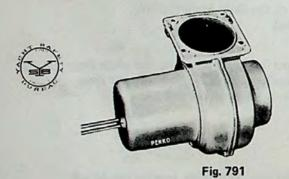






Fig. 193

MARINE EXHAUST BLOWERS-Fig. 778

HEAVY DUTY MOTOR WITH 18 - 8 NON-MAGNETIC STAINLESS STEEL SHAFT - WHITE DELRIN IMPELLER - 12 VOLTS

BOTH SIZES MEET YACHT SAFETY BUREAU STANDARD E-30 AND ARE LISTED AND LABELED BY THAT AGENCY.

For removing dangerous gasoline fumes from the bilge and engine room, exhausting excess heat and cooking odors from the galley. Getting rid of foul air or odors from cargo holds and bilges.

An absolute necessity to the motor boat because their use decreases the hazard of fires and explosions from gasoline fumes.

Size No. 1 has Zamak Housing, White Enameled Over Zinc Chromate — Supplied complete with speedy mounting bracket.

Size No. 2 has Cast Aluminum Housing, painted white.

No.	Size Intake Inches	Size Outlet Inches	Dimensions Overall Inches	Rated C.F.M.	Size Flange Inches
1 2	3 4	2-1/2 3-3/4	6-1/2 x 6 x 5 7 x 8 x 7		3 × 3 4-3/4 × 4-3/8
	No.	Each	Spare Impellers Each	Spare Motors Each	Weight Pounds
	1 2	\$23.00 47.50	\$2.50 3.00	\$12.00 15.50	3-1/2 6-1/2

IMPROVED EXHAUST BLOWERS FOR BILGE INSTALLATION—Fig. 791 12 Volts

This is our improved Fig. 778 Blower with the motor enclosed in an additional housing. The stainless steel shaft passes through a neoprene seal and the electric cable through a waterproof rubber gland.

No.	Size Intake Inches	Size Outlet Inches	Dimensions Overall Inches	Rated C.F.M.	Flange Inches
1 2	3	2-1/2	7-1/2 × 6 × 5	109	3 x 3 4-3/4 x 4-3/8
2	4	3-3/4	8 ×8×7	250	4-3/4 x 4-3/6
	No.	Each	Spare Impellers Each	Spare Motors Each	Weight Pounds
	1 2	\$25.50 50.00	\$2.50 3.00	\$12.00 15.50	3-3/4 6-3/4

BLOWER AND IGNITION SWITCH—Fig. 193
RED LEXAN PLASTIC HOUSING — VAPOR PROOF —
MULTIPLE POLE — COPPER CONTACTS — STAINLESS
STEEL SPRING.

MEETS Y.S.B. STANDARD E-37 AND IS LISTED AND LABELED BY THE YACHT SAFETY BUREAU, INC.

With these improved switches the engine cannot be started before the blower has been turned on, then before the engine can be stopped the blower must again be started thus clearing out any remaining fumes before and after engine operations.

Each	Diameter	Depth	Weight
	Inches	Inches	Ounces
\$16.50	5	1-3/4	10

erkins maring lamp & hardware corp

VENTILATION KITS - FIG. 871

KIT No. 1 - \$12.75 Each

Consists of: 2 Chrome Fig. 870 No. 1 Vents. 2 S.S. Fig. 6400 Hose Clamps. 4-1/2 Ft. Fig. 789 2-1/2" Duct.

Weight - 4-1/2 Pounds

KIT No. 2 - \$15.00 Each

Consists of: 2 Chrome Fig. 870 No. 2 Vents. 2 S.S. Fig. 6400 Hose Clamps. 4-1/2 Ft. Fig. 789 3" Duct.

Weight - 5-1/2 Pounds

KIT No. 3 - \$17.25 Each

Consists of: 2 Chrome Fig. 870 No. 3 Vents. 2 S.S. Fig. 6400 Hose Clamps. 6 Ft. Fig. 789 3-1/2" Duct. Weight - 6 Pounds

> BLOWER AND VENT KIT - FIG. 872 \$35.00 Each

Consists of: 1 Fig. 791 No. 1 - 12 Volt Blower. 1 Fig. 784 Mounting Adapter.

1 Chrome Fig. 870 Vent for 3" Duct. 4-1/2 Ft. Fig. 789 3" Duct.

2 S.S. Fig. 6400 Hose Clamps.

Weight - 8 Pounds

BLOWER TO VENT

MOUNTING ADAPTER - FIG. 790 Zamak Die Casting - Painted White

\$1.30 Each

For mounting a Fig. 778 or 791 No. 1 Blower as high as possible directly to vent without duct in between. For Vent with 3" neck. Complete with attaching screws.

Weight - 5-1/2 Ounces

MOUNTING ADAPTERS FOR EXHAUST DUCT - Figs. 784 & 787

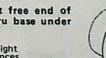
Zamak Die Casting - White Enameled


Fig. 784 for mounting blower and leading duct to outlet ventilator.

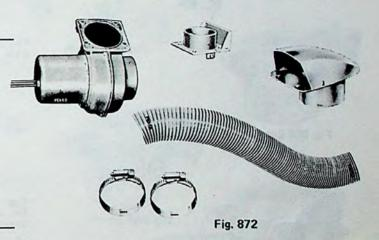
Fig. 787 for outlet end of duct or to support free end of duct in various installations. Can be fastened thru base under deck or thru side if preferred.

Each \$2.65

Dimensions Inches 3-3/4 x 3-1/2 x 1-5/8

















MINIMUM VENTILATOR REQUIREMENTS FOR MOTOR BOATS

U.S.C.G. - 290 - January 1968

At least two ventilator ducts fitted with cowls or their equivalent for the purpose of properly and efficiently ventilating the bilges of every engine and fuel-tank compartment of boats constructed or decked over after April 25, 1940, using gasoline or other fuel of a flashpoint less than 110° F.



Fig. 866 Zamak



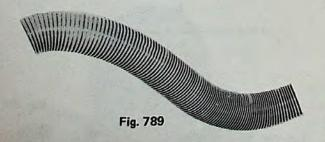


Fig. 870 Zamak

SHELL TYPE VENTILATORS

Cast Bronze or Zamak Die Castings - Chromium Plated

Zamak Dimensions

Size No.	For I.D. Duct Inches	Mouth Opening Square Inches	Length Overall Inches	Width Overall Inches	Average Weight Ounces
1	2-1/2	5	5-1/8	3-7/8	22
2	3	7	5-1/8	3-7/8	25
3	3-1/2	10	6-1/4	4-3/4	27

Bronze Dimensions

1 3 5 5-1/8 3-7/8 30

Fig. 866 has base drilled and tapped for three 1/4-20 screws.

Fig.	No. 1	No. 2	No. 3
	Each	Each	Each
866	\$2.65	\$2.90	\$3.65

Fig. 867 has three studs $12-24 \times 1-1/2$ inches long. Nuts and washers included.

Fig.	No. 1	No. 2	No. 3
	Each	Each	Each
867	\$3.40	\$3.65	\$4.40

Fig. 868 has base drilled and tapped for three 1/4-20 screws. With neck for exhaust duct.

	No. 1	No. 2 Each	No. 3 Each
Fig.	Each	Eacii	Lacij
868	\$3.95	\$4.40	\$5.75

Fig. 869 has three studs 12 - 24 x 1-1/2 inches long. With neck for exhaust duct. Nuts and washers included.

Fig.	No. 1	No. 2	No. 3
	Each	Each	Each
869	\$4.85	\$5.30	\$6.50

Figs. 654 and 870 have flange on front and hole in rear for No. 10 wood screw mounting. With neck for exhaust duct. Cowl of Fig. 654 is Bronze but flange and neck is Zamak,

Fig.	No. 1 Each	NEW No. 2	No. 3 Each
654	\$13.25	\$16.00	ec 00
870	4.40	4.85	\$6.00

Fig. 870 Available in Colors, See Acry-Color Section.

EXHAUST DUCT - Fig. 789

Vinyl — with high tensile spring wire coil non-flammable — resists many corrosive chemicals — long life under exposure to sunlight — color is blue.

Ĺ	Stock ength Feet	Inside Diameter Inches	Inside Diameter Inches	Inside Diameter Inches	Inside Diameter Inches	Lengths Per Carton
		2-1/2	3	3-1/2	4	
4-1	2 Ft. Ea.	\$3.00	\$3.50			20
6	Ft. Ea.		1	\$4.75		20
9	Ft. Ea.	5.80	6.80			10
12	Ft. Ea.			9.25		10
25	Ft. Ea.	15.00	18.00	19.50	\$22.00	2

SHIPPED ONLY IN FULL CARTONS

Special lengths available in quantity, price and delivery on application.

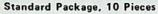


MIDGET CLAM SHELL VENTILATOR - Fig. 315

18-8 Stainless Steel - Polished - Heavy Gauge

Here's a streamlined, midget ventilator with many uses including shielding gas tank vents. Drilled for No. 6 screw.

No.	Each	Base Dimensions Inches	Height Opening Inches	Thickness Inches	Weight
1	\$.66	1-5/8×1-1/2	7/16	.045	1/2
2	.77	2 x2	9/16	.062	1-1/4



Available in Skin Pack. See Skin Pack Section.



CLAM SHELL VENTILATOR - Fig. 339

Brass — Chromium Plated

Beautifully styled to enhance the appearance of any boat. Bored and countersunk for No. 6 screw.

-★.

Each	Opening	Opening	Dimensions	Weight	
	Inches	Inches	Inches	Ounces	
\$3.90	2-1/2	1-5/8	4 x 3-3/4	5	

-*-

Standard Package, 5 Pieces

Available in Skin Pack. See Skin Pack Section.



Fig. 315

CLAM SHELL VENTILATORS - Fig. 323

Cast Bronze

No.	Chromium Plated Each	Width Opening Inches	Height Opening Inches	Size Base Inches	For Screw No.	Weight Ounces
4	\$6.00	2-5/8	1-1/2	3-1/2x3-1/4	7	10
5	8.75	3-1/2	2	3-7/8x3-1/2	7	13

Standard Package, 5 Pieces



STREAMLINE VENTILATORS - Fig. 324

Cast Bronze

No.	Chromium Plated Each	Width Opening Inches	Height Opening Inches	Size Base Inches	For Screw No.	Weight Ounces
2	\$5.30	1-3/4	1	2-5/8x3-3/8	7	6
3	7.75	2-7/8	1-5/8	3-5/8×4-3/4	7	12

Standard Package, 5 Pieces



DECK VENTILATOR - Fig. 931

Cast Bronze - Chromium Plated

A very handsome and practical fitting.

Each	Extreme Length Inches	Extreme Width Inches	Opening Inches	Weight Pounds
\$19.00	8-3/4	5-1/2	5-1/4 x 1	2-1/2
Standard			5-1/4 X 1	2

FIBRE GLASS VENTILATORS — Fig. 338

Lustrous White Outside Finish

No.	Each	Length Overall Inches	Width Overall Inches	Weight Ounces
1	\$6.90	6-3/4	5-1/2	3-1/2
2	9.20	7-1/2	7-1/8	4-1/2



Fig. 931





CRUISER VENTILATOR-Fig. 908

Cast Bronze

An extremely neat ventilator for cruiser decks and cabin roofs.

An integral water guard inside mouth prevents spray or rain from entering ventilator. A bronze screen permanently installed to keep insects out of cabin.

Brushed Bronze Each	Polished Bronze Each	Plated Each	Size Base Inches	Height Overall Inches	For Screw No.	Weight Pounds
\$24.50	\$32.50	\$35.50	6-3/8x5-3/4	3-1/4	8	4



Fig. 908








Fig. 1069



Fig. 1062



Fig. 550

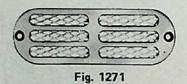




Fig. 1238



Fig. 330

JUNIOR TRANSOM VENTILATOR - Fig. 1069

Cast Bronze

Plain Chromium Size For Screw Weight Fach Each Inches No. Pounds

\$3.15 \$5.75 6-1/2x2-1/8 6 1/2

Standard Package, 5 Pieces

SENIOB TRANSOM VENTILATOR — Fig. 1062 Cast Bronze

Plain Chromium Plated Dimensions Screw No. Pounds \$5.75 \$9.50 10 x 4 8 1

Standard Package, 5 Pieces

TRANSOM OR LOCKER VENTILATOR — Fig. 550 18-8 Stainless Steel — Polished

Each Dimensions Screw No. Ounces \$1.90 7 x 2-1/2 8 3

Standard Package, 10 Pieces

TRANSOM OR LOCKER VENTILATOR - Fig. 1271 Zamak Die Casting - Chromium Plated - With Grill Type Screen

Each Dimensions Screw No. Weight Ounces \$1.75 6 x 2 8 3

Standard Package, 10 Pieces

TRANSOM OR LOCKER VENTILATOR — Fig. 1238 Zamak Die Casting — Chromium Plated — With Grill Type Screen

Each Dimensions Screw No. Ounce: \$1.60 8-3/8 x 2-1/4 8 3

Standard Package, 10 Pieces

LOCKER VENTILATORS - Fig. 330

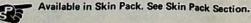
18-8 Stainless Steel - Polished

 No.
 Each
 Diameter Inches
 For Screw No.
 Weight Ounces

 1
 \$.65
 2-1/2
 6
 1

 2
 .88
 3-1/4
 6
 2

Standard Package, 10 Pieces



erkins marine lamp & hardware corp

COMBINATION TRANSOM VENT AND 135° STERN LIGHT - Figs. 980 & 984

18-8 Alloy No. 304 Stainless Steel - Polished

Fig.	No.	Complete Each	Length Inches	Width	Length Louvers Inches	Weight Ounces
980	1	\$ 8.80	8	3	2	6
980	2	9.70	10	3-1/2	3	7-1/2
984	1	10.50	13-1/4	3	2	8-1/2
984	2	11.50	17	3-1/2	3	10

Makes a very neat dual purpose installation. For details on light see Fig. 945 Stainless Steel International Light.



Fig. 980



Fig. 334

STAINLESS STEEL LOUVER VENTILATORS 18-8 Alloy No. 304 - Polished

			Fig. 334		
No.	Each		Size Inches	Length Louvers Inches	Weight Ounces
2	\$1.80	3	x 2-1/2	2	1
2-A	2.00	4	x 2-1/2	3	1-1/2
4	2.40	5-1/	2 x 2-1/2	2	2
4-A	2.65		2 x 2-1/2	3	2-1/2
6	3.15	8	x 2-1/2	2	3
6-A	3.45	11	x 2-1/2	3	4

Standard Package, 10 Pieces per size

Fig. 335

No.	Each		Size Inches	Length Louvers Inches	Weight Ounces
3	\$2.10	3	x 3	2	1-1/2
3-A	2.30	4	x 3-1/2	3	2
6	2.90	5-1	/2 × 3	2	2-1/2
6-A	3.20	7-1	/2 × 3-1/2	3	3-1/4
9	3.85	8	× 3	2	3-1/2
9-A	4.15	11	x 3-1/2	3	4
Standa	rd Package,	10 Pie	ces Per size		

-*-Fig. 336

No.	Each	Size Inches	Length Louvers Inches	Weight Ounces
4	\$2.40	3-3/4 x 3	2	1-3/4
4-A	2.65	4-3/8 x 4	3	2
5	2.90	4-1/2 x 3	2	2
5-A	3.20	5-3/8 x 4	3	2-1/4
6	3.40	5-1/4 x 3	2	2-1/2
6-A	3.65	6-3/8 x 4	3	3

Standard Package, 10 Pieces Per size



#4

#6







Fig. 335



#6

Fig. 336

ANGLE TYPE - Fig. 342

Supplied In Pairs, Port and Starboard

No.	Per Pair	Size Inches	Length Louvers Inches	Weight Pair Ounces
3	\$4.30	4-3/4 x 2-1/2	2	1-3/4
3-A	4.65	6 x3	3	2-1/4
6	6.85	7-3/4 x 2-1/2	2	2-3/4
6-A	7.50	9-3/4 x 3	3	3-1/4

#3

Fig. 342

Standard Package, 5 Pairs Per Size



Round Mouth - With Threaded Deck Plate - Sheet Steel or Sheet Brass - Cast Bronze Deck Plate

Steel ventilators are hot galvanized after fabrication.

Deck Plate Size Inches	Galv. Each	Polished Brass Each	Chromium Plated Each	Diam. Mouth Inches	Height Overall Inches	Weight Pounds
2	\$ 25.50	\$ 41.50	\$ 45.50	4	5-1/2	1-1/8
2-1/2	26.00	45.50	50.00	5	6-1/2	1-3/4
3	32.00	56.50	61.00	6	8	2-1/2
4	42.50	70.50	77.00	8	11	4
5	54.50	91.00	98.00	10	13	6
6	81.50	143.50	154.00	12	16	9
8	111.00	241.50	293.00	16	21	15-1/2



Fig. 510

COWL VENTILATORS - Fig. 513

With Swivel Deck Plate - Sheet Steel or Sheet Brass - Cast Bronze Deck Plate

Galv. Each	Polished Brass Each	Chromium Plated Each	Diam. Mouth Inches	Height Overall Inches	Weight Pounds
\$28.50	\$ 60.50	\$ 68.00	6	8	2
	72.50	82.00	8	12	3-3/4
	88.00	98.00	10	13-1/2	4-3/4
The second secon			12	17-1/2	7-1/2
91.00	228.00	284.00	16	20-1/2	11-1/2
	\$28.50 38.00 48.00 69.00	Galv. Brass Each Each \$28.50 \$ 60.50 38.00 72.50 48.00 88.00 69.00 131.00	Galv. Each Brass Each Plated Each \$28.50 \$ 60.50 \$ 68.00 38.00 72.50 82.00 48.00 88.00 98.00 69.00 131.00 144.00	Galv. Each Brass Each Plated Each Mouth Inches \$28.50 \$ 60.50 \$ 68.00 6 38.00 72.50 82.00 8 48.00 88.00 98.00 10 69.00 131.00 144.00 12	Galv. Each Brass Each Plated Each Mouth Inches Overall Inches \$28.50 \$ 60.50 \$ 68.00 6 8 38.00 72.50 82.00 8 12 48.00 88.00 98.00 10 13-1/2 69.00 131.00 144.00 12 17-1/2

When ordering Fig. 510 & 513 without deck plate, specify with or without ring on neck.

Figs. 510 and 513 sizes are standard; special heights made to order.





Fig. 571

OVAL MOUTH COWL VENTILATOR - Fig. 571

Cast Bronze - Swivel Type

	eight unds 6
--	--------------------




Fig. 783

LOCKER VENTILATORS - Fig. 783 Cast Bronze - Chromium Plated

Each	Diam. of Opening Inches	Size Plate Inches	Weight Pounds	
\$12.35	1-5/8	2-1/2 x 2-1/2	1/2	



STREAMLINE SPACE SAVER VENTILATOR — Fig. 771 Cast Bronze — Chromium Plated

Bosses for fastening are inside ventilator out of sight but angled toward mouth for insertion of wood screws. Drilled for No. 8 F.H. wood screw.

Supplied in pairs for starboard and port sides. When ordering a half pair mention side required.

Per Pair	Length	Height	Dimensions	Weight
	Overall	Overall	Mouth	Per Pair
	Inches	Inches	Inches	Pounds
\$25.00	9-3/4	4-1/2	4 x 1-3/4	2-3/4



Cast Bronze - Chromium Plated

No.	Per Pair	Diameter of Base Inches	Inside of Mouth Inches	Height Overall Inches	For Screw No.	Weight Per Pair Pounds
1	\$32.00	2-1/2	2-3/8x5	6-3/4	8	3-3/4
2	54.00	3-1/2	3-1/8x7-1/2	9	8	6

When ordering a half pair, please mention whether for port or starboard side.



For Marine Use — Improved Bearing Running in Oil — Steel or Copper

Inside Diam. Inches	Steel Each	Copper Each	Height Overall Inches	Diam. Overall Inches	Capacity C.F.M.	Weight Pounds
4	\$15.50	\$28.50	10	7	140	2-3/4
5	15.75	29.00	12	8-1/2	152	3-1/2
6	16.25	30.25	13	9-1/2	196	4-1/2
7	19.25		15	11	243	6
8	20.75		16	12-1/2	285	7
10	25.25		18-1/2	15	445	10
12	29.00		20	17-1/2	650	12

With reinforcing band around bottom of neck supplied to order, price on application.

Steel vents are painted aluminum.

TURBINE VENTILATOR WITH MOUNTING FLANGE - Fig. 748

For removing gasoline fumes from engine room and bilge, cooking odors from the galley, ventilation of the cabins, etc.


The moving breeze whirls the head and the resulting vacuum causes a powerful upward lift to the air below.

Absolutely quiet in operation, durable and rainproof.

Inside Diameter Inches	Steel Each	Copper	Base Diameter Inches	Height Overall Inches	Weight
4	\$20.50	\$32.25	6	10-1/4	3-1/2
5	21.50	34.75	7	12-1/4	4-1/2
6	24.00	37.50	8	13-1/4	6
8	30.50		10	16-1/2	9



Starboard Side Fig. 771



Starboard Side

Port Side

Fig. 782



Fig. 744




Fig. 748




Fig. 414 - Brass Fig. 414-A - Aluminum

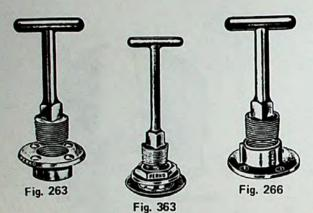




Fig. 714 No. 1



Fig. 714 No. 2



Fig. 737 No. 1



Fig. 737 No. 2







TRANSOM DRAIN PLUGS - Fig. 414 & 414-A Brass or Aluminum - Expanding Plug with Safety Chain

Tube Only Plug Only Complete Aluminum Brass Each Aluminum Each Aluminum No. Each \$.55 \$1.55 \$.65

.75

Standard Package, 10 Pieces

2.55

2.15

No.	Diam. Tube Inches	Length Overall Inches	Length Tube Inches	Weight Ounces
1	1	2-1/2	2	4-1/2
2	1	3-1/4	2-3/4	5
DE Ausi	lable in Skin	Pack - See Sk	in Pack Section	on.

GARBOARD DRAIN PLUGS - Figs. 263, 363 & 266

Figs. 263 and 266

Each	Size Inches	Flange Inches	Depth Inches	Weight Ounces	
\$5.15	3/4	2-5/8	5/8	11	

Fig. 363

For plywood, fibreglass or metal hulls.

No.	Each	Pipe Size Inches	Diam. Flange Inches	Length Threaded Neck Inches	Max. Hull Thickness Inches	Weight Ounces
1	\$7.60	3/4	2-3/8	9/16	3/16	13-1/2
2	9.50	3/4	2-3/8	1	1/2	14
2	9.50	3/4	2-3/8	1-1/4	3/4	14-1/2
4	9.50	3/4	2-3/8	1-1/2	1	15
Stan	dard Pac	kage, 5 F	ieces			

GARBOARD DRAIN PLUGS - Figs. 714 & 737

Pressure Cast Silicon Bronze

Figs. 737 No. 1 and 737 No. 2 have extra brass flange and 3 F.H. machine screws, maximum space between flanges is 7/16 inches.

Fig.	No.	Each	Size	Flange Inches	Depth Inches	Weight Ounces
714	1	\$2.65	1/2	2	5/8	3
714	2	3.00	1/2	2	5/8	4
737	1	4.00	1/2	2	5/8	6
737	2	4.40	1/2	2	5/8	7
Stand	lard Pac	kage, 5 P	ieces			

GARBOARD DRAIN PLUGS - Fig. 124

A few of these drain plugs installed in garboard allows quick drainage of boat when hauled out. Threads are tapered pipe sizes and plugs are watertight.

Each	Size	s	Flange Inches	Depth Inches	Weig	
\$8.25	1		3-1/8	1	10)
Furnished \$.85 each.	complete	with	galvanized	wrench.	Spare	wrench

Standard Package, 5 Pieces

FLUSH DRAIN PLUG - Fig. 729

Pressure Cast Silicon Bronze

Has wide slot for screw driver or large coin.

Plain Bronze Each	Chromium Plated Each	Pipe Size Inches	Flange Inches	For Screw No.	Weight Ounces
\$4.00	\$4.80	1/2	2	8	3-1/2

Standard Package, 5 Pieces



SMALL BOAT DRAINER - Fig. 386

Threaded Type - Cast Bronze

Starts draining at speed of 5 miles per hour. Install in after end of boat and be sure that mouth is toward the stern. Made for hulls 3/8 inch or thicker but may be used with thinner hulls by cutting away necessary portion of neck. Depth of mouth below hull is 3/4 inch.

Each	Height Inside Boat Inches	Width Overall Inches	Weight Pounds
\$8.00	2-3/4	2-1/2	1-1/4



Fig. 386

LIFE BOAT DRAINER - Fig. 213

Cast Bronze

Sponge rubber ball check valve closes automatically when boat is launched, opens for drainage when boat is hauled

Cover threaded 1-13/16 inches, No. 14.

Complete Each \$9.50	Caps Only With Chain Each \$2.50	Balls Only Per Dozen \$2.50	Diam. Opening Inches	Diam. Flange Inches 3-5/8	Diam. Ball Inches 1-1/2
----------------------------	--	--------------------------------------	----------------------------	------------------------------------	----------------------------------



Complete Each	With Chain Each	Balls Only Per Dozen	Opening Inches	Flange Inches	Ball Inches
\$9.50	\$2.50	\$2.50	1-1/4	3-5/8	1-1/2

BRONZE NAVY PUMP STRAINERS -

Figs. 704, 705, 721 & 722

Fig.	Each	Pipe Thread Inches	For Hose Inches	Length Inches	Width	Weight Pounds
704	\$8.40		1-1/4	7	2-3/4	1-1/2
705	7.60		1-1/4	4-3/4	2-3/4	
721	7.60	1-1/4		5	2-3/4	1-1/2
722	7.60	1-1/4		4-3/4	2-3/4	1-3/8

Standard Package, 5 Pieces.



Fig. 704





Fig. 722

JUNIOR STRAINER - Fig. 709

Cast Bronze - For 5/8 Inch Rubber Hose

Excellent for use with bilge pumps having 5/8 inch hose for intake such as our Fig. 202, etc.

Each	Length Overall Inches	Width Inches	Weight
\$3.40	4	1-3/4	6

Standard Package, 5 Pieces.



RUBBER HOSE AND STRAINER - Figs. 208 & 209 For Figs. 200 and 202 Brass Bilge Pumps

Heavy moulded rubber hose, durable and lasting. 1/2 inch inside diameter. Standard hose length is 5 feet. Other lengths of hose can be furnished. Price on application.

Fig. 208 - Standard 5 ft. length	\$1.75
Fig. 209 - Cast Bronze Strainer	\$1.40



Fig. 208



Fig. 209

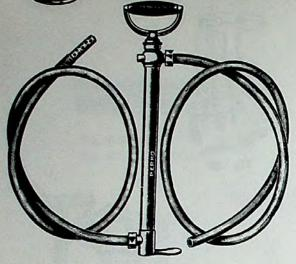


Fig. 202

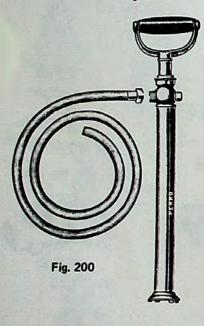


Fig. 146

BRASS BILGE PUMPS - Fig. 202

Double Action

Cast bronze foot rest and two 5 foot lengths of hose for suction and discharge.

No.	With Hose Each	Height Inches	Diameter Inches	Capacity Per Min. Gallons	Weight Pounds
5	\$26.00	18-5/8	1-1/8	5	3
6	30.00	21	1-1/2	10	4

Without hose, deduct \$1.00 for each hose

BRASS BILGE PUMPS - Fig. 200

Double Action

Heavy brass seamless tubing, cast bronze fittings, treated leather packing, hollow brass ball checks. "D" shaped handle. Moulded rubber hose 5 feet long furnished with each pump.

No.	With Hose Each	Height Inches	Diam. Inches	Capacity Per Min. Gallons	Weight Pounds
1	\$19.50	17-5/8	1-1/8	5	2-1/4
2	25.00	20	1-1/2	10	3-1/4

Without hose, deduct \$1.00 each

CRANK CASE PUMP - Fig. 146

Double Action - Brass

For draining the crank case through filler opening, with outlet spout for attaching rubber hose. Intake is bronze flexible metal hose.

Capacity - 30 strokes per gallon.

Complete Each	Spare Intake Hose Each	Length Overall Inches	Length Intake Hose Inches	Diam. Pump Inches	Weight Pounds
\$22.00	\$4.60	17-1/2	12-1/2	1-1/8	2-1/2

SPARE PARTS FOR ABOVE PUMPS

		Outside Diam. Inches	Each			Outside Diam. Inches	Each
Flange Washer	No. 1	1-1/16	\$.40	Split Washer	No. 1	13/16	\$.11
Fig. 203	No. 2	1-7/16	.45	Fig. 205	No. 2	1-13/16	.17
Cup Washer	No. 1	1-1/16	\$.40	Hollow Ball	No. 1	1/2	\$.35
Fig. 204	No. 2	1-3/8	.45	Fig. 206	No. 2	7/8	.40

CHAMPION NAVY BILGE PUMP - Fig. 1016 Brass Cylinger - Cast Bronze Parts - For Pipe - With Weighted Leather Valve

CAPACITY - 16 STROKES - 5 GALLONS

Each	Extreme Length Inches	Diameter Cylinder Inches	Inlet Pipe Thread Inches	Outlet Pipe Thread Inches	Diameter Plunger Rod Inches
\$52.50	24	2-3/4	1-1/4	1-1/2	1/2
		d leather va cked plunge			

JUNIOR NAVY BILGE PUMP - Fig. 1018 Brass Cylinder — Cast Bronze Parts — For Pipe — With Weighted Leather Valve

CAPACITY - 16 STROKES - 3 GALLONS

This is the Fig. 1016 "Champion" Pump reduced in length for installation in limited space.

Each	Extreme Length Inches	Diameter Cylinder Inches	Inlet Pipe Thread Inches	Outlet Pipe Thread Inches	Weight Pounds
\$44.00	16-1/4	2-3/4	1-1/4	1-1/2	5-1/2

SUPER NAVY BILGE PUMP - Fig. 701 For Hose - With Weighted Leather Valve

Each	Extreme Length Inches	Inlet Hose Inches	Outlet Hose Inches	Weight Pounds
\$52.50	27	1-1/4	1-1/2	9-1/2

MIDGET NAVY BILGE PUMP - Fig. 702 For Hose - With Weighted Leather Valve

Our Fig. 701 pump reduced in length for boats requiring a large capacity pump to be installed where space is limited.

Each \$44.00	Extreme Length Inches	Diameter Cylinder Inches	Inlet Hose Inches	Outlet Hose Inches	Weight Pounds
	18-1/4	2-3/4	1-1/4	1-1/2	7-5/8

COMPLETE PLUNGER ASSEMBLY ONLY - Fig. 108

No. 1 for	Figs. 702 &	1018	 10.00 Each
No. 2 for	Figs. 701 &	1016	 12.00 Each



Fig. 1016




Fig. 147 Weighted Leather Valve


Fig. 151



Fig. 1018



Fig. 702





BKINS MARING LAMP & DARDWARG GORP

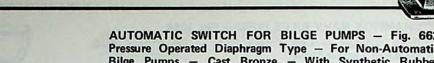




Fig. 662

AUTOMATIC SWITCH FOR BILGE PUMPS - Fig. 662 Pressure Operated Diaphragm Type - For Non-Automatic Bilge Pumps - Cast Bronze - With Synthetic Rubber Diaphragm - Heavy Duty Mechanical Switch - For All Voltages From 6 to 110

This switch will start the pump operating when the water reaches the top of the switch or 2-1/4 inches. It will turn off again when the water reaches a depth of 1 inch but by connecting 1/4 inch tubing to the 1/8 inch pipe tapped end of switch and into the discharge line of the pump. The pressure in the pump discharge line will continue to operate the switch until the pump sucks air.

Complete Each	Spare Switch Each	Spare Diaphragm Each	Height Inches	Diam. Base Inches	Weight Pounds
\$23.00	\$4.15	\$1.00	2-1/4	4-1/4	2





Fig. 681

PERKO WING PUMPS - Fig. 681

All Bronze - Double Action - Oscillating - Great Capacity Lift and Head over 35 Ft. Effortless Operation - Hardwood Handle

Constructed entirely of cast bronze, principally for use as a marine bilge pump, but is used in large quantities in the industrial field for pumping oil and gasoline, hot liquids, juices, etc. The interior consists of a cast bronze wing which oscillates on a bronze shaft connected to handle. The wing has lubricated square flax packing set in grooves which runs on interior of drum and as no metal parts rub together this pump will last for years without noticeable wear. Packing is very easily replaced. Intake valves have been greatly improved and priming is unnecessary even after several weeks of disuse.

No.	Each	Size Pipe Connec- tion Inches	Overall Diam. of Body Inches	Capacity Per Minute Gallons	Weight Pounds
0	\$ 83.00	1/2	5-1/8	5	11-1/2
1	95.00	3/4	5-3/4	7	14
2	112.00	1	6-5/8	9-3/4	19-1/2

Spare handles complete \$8.25 each. Wood only \$2.20 each.



Fig. 682 - Upper Shaft Fig. 684 - Lower Shaft

ALL BRONZE SPUR GEAR PUMPS-Figs, 682 & 684 Reversible - For Upper or Lower Shaft - Brass Grease Cups 5/8 inch Drive Shaft - Body is drop forged bronze non-porous

No.	Complete Each	Pipe Size Inches	Weight Pounds	Spare Gears Each	Spare Drive Shaft Each	Spare Idle Shaft Each
3	\$29.50	3/8	5-1/2	\$4.50	\$1.75	\$1.25
4	32.50	1/2	6	5.50	1.75	1.25

Note - When operating by belt and pulley, use intermediate bearing on shaft.

GALLEY AND LAVATORY PUMPS

Bronze - Chromium Plated

Both Feature Inlet Valve Designed to Hold Prime and Leakproof Neoprene U-Cup Seals

Fig.	Chromium Plated Each	Chromium Plated Handle Only Each	Diam. Barrel Inches	Length Neck Inches	Threaded For Pipe Inches	Weight Pounds
467	\$42.50	\$6.25	1-1/2	2-1/2	1/2	3-1/2
473	45.00	7.75	1-1/2	2-1/2	1/2	3-1/2

Repair Kit, each \$3.60



Fig. 467 Metal Handle



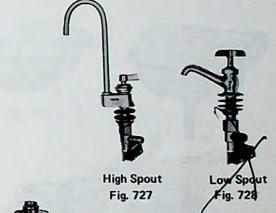
Fig. 473 Mahogany Handle

ELECTRIC WATER FAUCETS

All Cast Bronze — With Adjustable Spout — All Voltages 6 to 120 — Turn the Handle and the Water Starts to Flow — No Hand Pumping or Priming Necessary

HAND CLOSING TYPES - Figs. 727 & 728

Fig.	Chromium Plated Each	Height Above Drain Board Inches	Length Below Drain Board Inches	Weight Pounds
727	\$32.50	8-1/4	5-1/2	2-1/2
\$728	27.50	3-1/4	5-1/2	2



SPRING ACTION - SELF CLOSING TYPE - Fig. 740

Drain Board Inches	Spout Projection Inches	Weight Pounds
3-5/8	2-5/8	2-1/2
	Drain Board Inches	Drain Spout Board Projection Inches Inches



Fig. 740

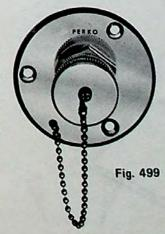
FRESH WATER INLET FITTING - Fig. 499

Cast Bronze - Chromium Plated

For obtaining fresh water under pressure at dockside. For all types and sizes of vessels but particularly useful on houseboats.

External portion has a swivel hose connector, standard size, with watertight plug and stainless steel bead chain. Internal portion has 1/2 inch female N.P. thread and 3/4 inch male N.P. thread.

Diameter
Flange Weight
Each Inches Ounces
\$9.75 2-3/4 8







FIBRE GLASS LAVATORIES

Chip Proof - Heat Resistant - Resilient - Glazed White

These sturdy basins have all the appearance of fine vitreous china and will perform all the functions of same while providing light weight and lower cost. Will accommodate regular faucets or our various lavatory pumps.

Supplied complete with 1-1/4 inch tail piece for outlet.





Fig. 825

CORNER TYPE - Fig. 823

Complete Each	Back Width Inches	Front To Back Inches	Size Basin Inches	Depth Basin Inches	Weight Pounds
\$31.00	13-1/2	15-3/4	11-3/4 x 8-1/2	5	2

Spare Tail piece and stopper - \$5.50 each.



FLAT BACK TYPE - Fig. 825

Complete Each	Back Width Inches	Front To Back Inches	Size Basin Inches	Depth Basin Inches	Weight Pounds
\$26.50	15-1/4	12-3/8	12 x 7-1/2	5	2-1/4

Spare Tail piece and stopper - \$5.50 each.



Fig. 357

DRAIN FITTING - Fig. 357

Brass - Chromium Plated

For use with sinks Figs. 356, 382, 392.

Each	Opening In Sink Inches	Diameter Tail Piece Inches	Weight Ounces
\$7.00	3-1/2	1-1/2	20




Fig. 586

DRAIN FITTING - Fig. 586

Brass - Chromium Plated

For use with sinks Figs. 240 and 391

Each	Opening In Sink Inches	Diameter Tail Piece Inches	Weight
\$4.75	2	1-1/2	10



For Flush Installation — Self Sealing — Stainless Steel Easily Installed — No Special Tools Required

Complete with mounting lugs, bolts and corner brackets.



Fig. 347

Each	Outside Dimensions Inches		
\$8.50	12	x 16	
8.50	13-1/2	x 18-3/4	
8.50		x 21-5/8	
	8.50 8.50	88.50 12 8.50 13-1/2	

RECTANGULAR STAINLESS STEEL SINKS - Fig. 356

Deep Drawn, Seamless Construction -19 Gauge 18-8 - Natural Finish

Corrosion resistant and immune to rust.

No crevices for dirt or bacteria to collect.

No painted or coated surface to crack or wear off.

Bottom is heavily undercoated for sound deadening.

Packed in individual cartons.

No.	Each	Size Inside Inches	Size Outside Inches	Depth Inside Inches	Weight Pounds
1	\$31.00	10 x 14	12 x 16	7	6
2	42.00	11-1/2 x 16-3/4	13-1/2 x 18-3/4	6	6-1/2
3	55.00	11-5/8 x 19-5/8	13-5/8 x 21-5/8	7	7-1/2

Finishing frame for above, see Fig. 347. Drain fittings not included, see Fig. 357.



Fig. 356

ROUND STAINLESS STEEL SINKS - Fig. 391

Deep Drawn, Seamless Construction — 20 Gauge 18-8 — Polished Finish — Self Rimming Bottom heavily undercoated for sound deadening. Packed in individual carton.

No.	Each	Diameter Inside Inches	Diameter Outside Inches	Depth Inside Inches	Weight
6	\$20.00	11-3/4	13-3/4	5	2

Finishing frame not required.

Drain fitting not included, see Fig. 586.



Fig. 391

STAINLESS STEEL SINKS - Fig. 392

Deep Drawn, Seamless Construction — 20 Gauge 18-8 — Natural Finish — Self Rimming Bottom heavily undercoated for sound deadening. Packed in individual carton.

No.	Each	Size Inside Inches	Size Outside Inches	Depth Inside Inches	Weight Pounds
1	\$37.00	10 x 14	13 x 17	7-1/2	7
2	46.00	14 × 1E	17 - 10	7	6.1/2

Finishing frames not required.

Drain fitting not included, see Fig. 357.



Fig. 392

Fig. 382

FIBRE GLASS GALLEY SINK — Fig. 382 Glazed White — Self Rimming

ons Dimensions Inches	Depth Inches	Weight Pounds
5-3/4 13-1/2×18-3/4	6	2-1/4
	Inches	Inches Inches

Drain fitting not included, see Fig. 357. Finishing frame not required



ROUND FIBRE GLASS SINK — Fig. 240 Glazed White — Self Rimming

Each	Inside Diameter Inches	Outside Diameter Inches	Inside Depth Inches	Weight Ounces
\$14.50	10-3/4	13	5	14

Drain fitting not included, see Fig. 586. Finishing frame not required.




Fig. 240



BRONZE ROUND WAY SEA COCKS — Figs. 834 & 835 With Drain Plugs and Removable Handle



No.	Size Inches	Fig. 834 Fig. 835 Each	With Fig. 86 Strainer Add Each	Size Strainer Inches	Without Hull Connection Deduct Each
1	3/4	\$ 25.25	\$1.75	3-1/2	\$ 3.25
2	1	38.00	1.75	3-1/2	4.65
2	1-1/4	48.50	2.50	4	6.80
4	1-1/2	56.35	4.30	5	8.40
5	2	101.20	4.55	6	12.30



Fig. 821

ECONOMY ROUND WAY SEA COCKS-Fig. 821 Cast Bronze - Drain Plug

No.	Pipe Size Inches	Each	Without Hull Connection Deduct, Ea.	Without Hose Connection Deduct, Ea.	With Fig. 86 Strainer Add, Ea.	Complete Weight Pounds
0	1/2	\$13.50	\$ 3.00	\$1.65	\$1.45	7/8
1	3/4	16.50	4.15	2.00	1.75	1-1/2
2	1	23.00	6.00	2.65	1.75	2-1/2
3	1-1/4	33.50	9.10	3.45	2.50	4
4	1-1/2	44.00	11.15	4.60	4.30	5-1/4

NOTE: The 1/2" size has connection for 5/8" hose. Other sizes use same size hose as pipe size. For Diameter Strainer, See Figs. 834-835.
1/2 Inch Size requires a 2-1/2 inch Strainer.




Fig. 331 Without Strainer

FLUSH TYPE "NO BULGE"
THRU HULL CONNECTIONS—Figs. 331 & 361
Cast Bronze



An improved thru hull fitting for all types of boats, but especially appreciated by builders and owners of fibre glass and planked sail boats. Nothing extending beyond hull to cause friction or slow boat down. The ends of these fittings have tapered threads for easy attachment of valves or other pipe fittings.

No.	Pipe Size Inches	Fig. 331 Each	Fig. 361 Each	Length Overall Inches	Inside Diameter Inches	Diameter Flange Inches	Weight Pounds
1	1/2	\$ 6.50	\$ 7.70	2-7/16	1/2	2-1/2	3/4
2	3/4	7.00	8.20	2-3/4	3/4	2-1/2	7/8
3	1	9.20	10.00	3	1	3	1-1/4
4	1-1/4	11.00	11.60	3-3/8	1-1/4	3	1-3/4



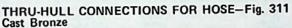


Cast Bronze — Machined Flange — Threaded to 1/8 Inch From Flange

No.	Pipe Size Inches	Each	Length Neck Inches	Diameter Flange Inches	Weight Pounds
1	3/8	\$ 2.65	2-3/8	1-1/2	1/4
	1/2	3.00	2-3/8	1-5/8	3/8
2	3/4	4.15	2-1/2	2	1/2
4	1	6.00	2-7/8	2-1/4	3/4
5	1-1/4	9.10	3-1/2	2-7/8	1-1/2
6	1-1/2	11.15	3-3/4	3	1-5/8
7	2	16.45	4	3-1/2	1-3/4
8	2-1/2	23.60	4	4-1/2	2-3/4



Fig. 322



Plain Each	Polished Chromium Plated Each	For Size Hose Inches	Inside Diameter Inches	Length Overall Inches	Diam. Flange Inches	Weight Ounces
\$2.40	\$3.80	3/4 and 1	9/16	3-1/8	2-1/8	7



THRU-HULL CONNECTIONS FOR HOSE-Fig. 350 Cast Bronze — Machined Flange

No.	For Hose Inches	Plain Each	Polished Chromium Plated Each	Diam. Flange Inches	Wood Thickness Inches	Weight Pounds
1	5/8	\$ 3.70	\$ 4.95	1-5/8	1-1/4	3/8
2	3/4	4.25	5.60	2	1-5/8	1/2
3	1	6.30	7.75	2-3/8	1-7/8	7/8
4	1-1/4	10.00	11.50	3	2	1-3/8
5	1-1/2	10.65	12.65	3-1/8	2	1-1/2



BRONZE TAIL PIECES-Figs. 67 & 78

For lead pipe or hose connections, furnished complete with

rubber	Washer. Pipe Size Inches	O.D. Tail Piece Inches	Fig. 67 Each	Fig. 78 Each
1	1/4	3/8	\$1.70	
2	3/8	1/2	1.75	
3	1/2	5/8	1.90	
4	3/4	3/4	2.30	\$2.30
5	1	1	3.45	3.45
6	1-1/4	1-1/4	4.00	4.00
7	1-1/2	1-1/2	5.75	5.75
8	2	2	6.90	6.90



Fig. 67 Straight Fig. 78, 90 Degree

FLANGED NUTS—Fig. 75 Cast Bronze — For Hull Connections

No.	Pipe Size Inches	Each	Weight Ounces
1	3/8	\$.55	1
2	1/2	.60	1-1/4
2 3	3/4	.90	2
4	1 1	1.35	2-1/2
5	1-1/4	2.30	6
6	1-1/2	2.75	6
7	2	4.15	10
8	2-1/2	4.60	15



Fig. 75



perking marine lamp & Hardware Corp.



Fig. 332

WATER OUTLETS-Fig. 332

No.	Pipe Size Inches	Diam. Flange Inches	Length of Neck Inches	Weight
1	3/4	2-5/8	2-1/4	12
2	1	2-7/8	3-1/4	16



Fig. 65

SPEEDBOAT STRAINERS-Fig. 65

Cast Bronze - Plain

No.	Size Pipe Inches	Each	Length Neck Inches	Dimensions Strainer Inches	Weight Pounds
1	1/2	\$ 5.80	2-5/8	3 x 4	5/8
2	3/4	7.60	2-9/16	3 x 4	7/8
3	1	10.00	3	3 x 4	1-1/8
4	1-1/4	14.55	3-1/2	3-1/4 x 4-1/4	1-3/4



Fig. 76

CAST BRONZE PIPE TO HOSE ADAPTER-Fig. 76

No.	Pipe Size Inches	Each	Hose Size Inches	Length Overall Inches	Weight Ounces
1	1/2	\$1.65	5/8	1-5/8	1-1/2
2	3/4	2.00	3/4	1-3/4	2-1/8
3	1	2.65	1	1-3/4	3-1/2
4	1-1/4	3.45	1-1/4	2	5-1/8
5	1-1/2	4.60	1-1/2	2-1/4	8-1/8
6	2	7.00	2	2-5/8	16



Fig. 66

SCOOP STRAINERS-Fig. 66

 Cast Bronze
 For Thru-Hull Size Weight Size Inches

 No.
 Each Inches
 3-1/2x2-1/2
 1/2
 1/4

 1
 \$ 1.60
 3-1/2x2-1/2
 1/2
 1/4

 2
 4.15
 5 x3-1/4
 1
 3/4

 3
 5.75
 6-1/4x4-1/4
 1-1/4
 1

 4
 10.00
 8 x5-1/8
 2
 2

Standard Package, 5 Pieces



Fig. 86

ROUND STRAINERS—Fig. 86 Cast Bronze

No.	Outside Diam. Inches	Each	Inside Diam. Inches	Weight Pounds
1	2-1/2	\$1.20	1-5/8	1/5
2 3	3	1.45	2	1/4
3	3-1/2	1.75	2-3/8	1/3
4	4	2.50	3	1/3
5	5	4.30	3-3/4	3/4
6	6	4.55	4-1/2	1

Standard Package, 5 Pieces



"NEPTUNE" MARKED LEAD LINES-Fig. 190

With Vinylite Plastic Markers - 5/16 Inch Diameter - Italian Hemp Line

Instead of the old cryptic markings, this line makes use of colored plastic markers printed with numerals in contrasting colors. These markers are soft and resilient, unaffected by salt, grease, oil and sunlight. The Neptune Line was widely used during the war by the Navy, Army and U. S. Maritime Commission. It is also used by skin divers with a float to mark the depth of a dive.

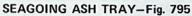
Length Fathoms	Each	Length Fathoms	Each
7	\$10.75	20	\$19.75
10	13.25	25	23.50
15	16.25	30	26.75

NOTE: Markings up to 10 fathoms inclusive marked every fathom and half fathom, the latter indicated by a yellow strip. Longer lines marked according to Navy standard . . . i.e. 2 - 3 - 5 - 7 - 10 - 13 - 15 - 17 - 20 fathoms and every 5 fathoms thereafter.



All weights from 2 to 10 pounds inclusive carried in stock.

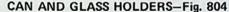
PER POUND — \$.90



All Brass - Chromium Plated

This item features a tapered, slotted wall plate which enables the tray to be easily removed for emptying. Swing mount keeps tray steady as boat rolls. Notches in removable rim grip ciragettes.

Each	Dimensions Mounting Plate Inches	Overall Height Inches	Weight Ounces
\$8.00	1-3/4 x 1-1/4	3	5-3/4



Swinging Type — All Brass — Chromium Plated Holds 12 ounce beer cans or straight sided glasses.

Each	Size Mounting Plate Inches	Inside Diam. Ring Inches	Weight
\$8.00	1-3/4 x 1-1/4	2-3/4	5
Spare Mo	unting Plates, \$1.90 eac	h.	

WIND PENNANTS-Fig. 435

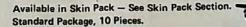
Adjustable Counterbalance — Aluminum Pennant — Brass Standard — Red Anodized Finish

Pennant swings and has an adjustable counterbalance should the weight of the pennant change from the application of paint or attachments of any kind.

Perfect balance makes this pennant instantly responsive to the lightest of winds.

For Mast 1 Inch Diam. at Top, 5/16" Hole

Each	Size of Pennant Inches	Height Overall Inches	Weight Ounces
\$5.50	6-1/2 x 3	6-1/2	2-1/2



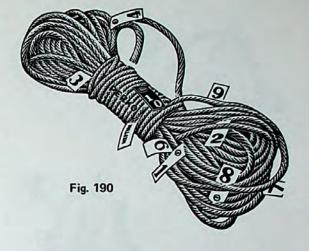




Fig. 940







Fig. 804



Fig. 435



Fig. 159



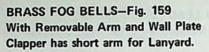






Fig. 167





Diameter Inches	Plain Brass Each	Polished Brass Each	Chromium Plated Each	Height Overall Inches	Weight Pounds
6	\$10.60	\$12.50	\$14.50	4	1
8	17.75	21.00	23.00	5	2-1/4
Wall Plate Only	1.50	1.75	2.20		
Arm Only	2,30	3.00	3.60		
Clapper Only	2.10		3.00		
Eye Bolt Only	2.10		2.50		

CAST BRONZE FOG BELLS-Fig. 420 Medium Weight - With Removable Bracket

Diameter Inches	Polished Bronze Each	Chromium Plated Each	Height Overall Inches	Weight Pounds
6 8	\$30.00	\$34.50	5	3-1/4
	56.00	61.00	6-1/8	6-1/2
Wall Plate	Only			
6 8	\$4.60	\$5.25	2-1/2	1/3
	4.60	5.25	2-1/2	1/3

CAST BRONZE FOG BELLS-Fig. 150 Heavy Weight - With Removable Bracket

Diameter Inches	Polished Bronze Each	Chromium Plated Each	Height Overall Inches	Weight Pounds
8 10 12	\$ 62.00 114.00 184.00	\$ 67.00 120.00 192.00	8 10-1/2 12	9 16-1/2 31
Wall Plate	Only			
8 10 12	\$4.60 8.00 8.00	\$5.25 9.20 9.20	2-1/2 3-7/8 3-7/8	1/3 1

FOG HORNS—Fig. 162 Galvanized Steel or Brass — Nylon Mouthpiece

Length Overall Inches	Galvanized Steel Each	Polished Brass Each	Weight Per Dozen Pounds
12-1/2	\$3.60	\$6.25	5
Standard Packa	ge, 1 Dozen		

TRIPLEX MOTOR BOAT WHISTLE-Fig. 167

nches	Overall	Weight Per Dozen Pounds
6	1-3/4	1
	nches	nches Inches 6 1-3/4

Available in Skin Pack - See Skin Pack Section.

POLICE OR SIGNAL WHISTLE-Fig. 349
Brass - Nickel Plated

Per Dozen	Length Inches	Width	Weight Per Dozen Ounces
\$27.00	2	3/4	17

Standard Package, 1 Dozen




COURSE PROTRACTOR - Fig. 706

Indicates Course and Reverse Course - Transparent

Arm has various mileage scales used on all coastal and harbor charts. Arm extended on short end to show reverse course. A precision instrument, accurate in detail. Positions, depths, etc., are clearly visible through protractor.

	Extreme Length	Diam. Compass Card
Each	Inches	Inches
\$4.40	21-1/2	6-3/8



LUCITE PARALLEL RULES-Fig. 630

Transparent - Aluminum Bars - Heavy Type

Chart data shows clearly through transparent lucite. Heavy type with finger grips, and corprene non-sliding discs.

Length Closed Inches	Each	Width Closed Inches	Thickness Inches	Weight Ounces
12	\$5.25	2-1/2	3/16	6-1/2
15	5.50	2-1/2	3/16	7-1/2
18	7.00	2-1/2	3/16	8-1/2

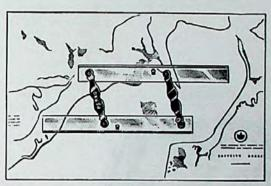


Fig. 630

PARALLEL RULES-Fig. 686

Ebony Finish — Aluminum Bars — Finger Grips and Corprene Non-Sliding Discs

Length Closed Inches	Each	Width Closed Inches	Weight Ounces
12	\$4.75	2-1/2	6
15	5.00	2-1/2	6-1/2
18	6.80	2-1/2	7

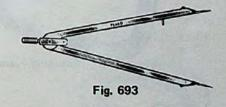


Fig. 686

DIVIDERS-Fig. 693 Brass - Chromium Plated - Navy Type

No.	Each
1 Length, 5-1/2 inches	\$2.25
2 Length, 7 inches	

No. 2 size has straightening device and reversible points. Standard Package, 10 pieces.



YACHT LOG BOOK-Fig. 708 112 Pages — Water Resistant Binding

Binding is hard Pyroxlin coated linen vellum. Water resistant and washable. Navy blue with gold lettering. In addition to pages for log data, these books contain useful information such as extracts from Bowditch Practical Navigator on symbols for weather, state of sea, cloud formations, force of wind, guest log and marine telephone log.

Weight, 20 Ounces



Fig. 708

ERKING MARINE LAMP & HARDWARE GORE



Fig. 803







Fig. 442

MARINE WINDOWS-Fig. 796

With Spigot - Plain Bronze or Aluminum - Watertight Two Fastenings

Clear Glass

Furnished Complete With Removable Screen And Outside Finishing Frame.

Designed to supply the maximum amount of air and light possible while keeping bulk and weight to a minimum. Length spigot is 2 inches. Glass thickness is 1/4 inch.

No.	Opening Inches	Bronze Each	Aluminum Each	
1 2	5×12 7×16	\$61.00 83.00	\$42.00 52.00	
	Dimensions Outside of Frame Inches	Dimensions Outside of Spigot Inches	Bronze Weight Pounds	Aluminum Weight Pounds
1 2	7-7/8×14-7/8 10×19-1/8	5-3/8x12-7/16 7-3/8x16-1/2	15 22	6-1/2 8-3/4

MARINE WINDOWS-Fig. 803

Without Spigot - Plain Bronze or Aluminum - Watertight -Two Fastenings

Clear Glass

Furnished complete with removable screen. Without finishing

No.	Size of Opening Inches	Plain Bronze Each	Plain Aluminum Each	Bronze Weight Pounds	inum Weight Pounds
3	5x12	\$48.00	\$34.00	11-1/2	5
4	7x16	64.00	42.00	16	7

SPECIAL FINISHING FRAMES FOR FIG. 803

No.					
3	5×12	\$ 8.30	\$6.00	2-1/2	1
4	7×16	13.50	7.25	3-1/2	1-1/2

NOTE - These special Finishing Frames have mounting holes drilled to line up with those in window frame. For other dimensions, see Fig. 796 above.

NOTE - Spare Screens for Figs. 796 and 803, size 5x12 inches - \$7.25 each. Size 7x16 inches - \$9.00 each.

ROUND PORTLIGHT SCREENS-Fig. 442 Bronze - Spring Type

For Figs. 157 & 317 Portlights

For Size Opening Inches	Each	For Size Opening Inches	Each
4	\$4.00	6	\$5.20
5	4.60	8	6.90

PORTLIGHT CHAINS-Fig. 441

Stainless Steel Chain - Chromium Plated Fittings.

Each	Length Inches	Size Plate Inches	Weight
\$4.20	8	1-1/4x1	3



ROUND PORTLIGHTS-Fig. 317

Cast Bronze - Glass Area Is Same Diameter As Opening

Diam. Opening Inches	Plain Bronze Each	Diam. Clear Glass Inches	Outside Diam. Frame Inches	Thickness Glass Inches	Weight Pounds
4	\$18.00	4	7	1/4	3-3/4
5	21.00	5	8	1/4	5
6	24.00	6	9	1/4	6-1/2
*8	36.00	8	11-5/8	1/4	10-1/4

*8" size has two dog bolts.



Fig. 317

MORE-AIR PORTLIGHTS-Fig. 157

Inside Pattern — For Wood Hulls — Cast Bronze — Plain Complete With Outside Finishing Ring — Glass Area Is Same Diameter As Opening — All Sizes Are Grooved for Screens

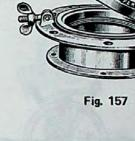
	For Thickness of Wood			
Opening Inches	1-1/2 Inch Plain Bronze Each	3 Inch Plain Bronze Each		
4	\$22.00	\$28.50		
5	27.50	34.50		
6	34.50	43.00		
8	48.50	58.00		

Opening Inches	Outside Diameter Frame Inches	Thickness Glass Inches	Weight 1-1/2 Inch Spigot In Pounds
4	7	1/4	4-3/4
5	8	1/4	7-1/4
6	9	1/4	8-1/2
*8	11-5/8	1/4	12-3/4

For 1 inch wood, use 1-1/2 inch price.
For 2 or 2-1/2 inch wood use 3 inch price, etc.
*8 inch size has two Dog Bolts.

WITHOUT OUTSIDE FINISHING RING, DEDUCT FROM ABOVE PRICES THE FOLLOWING:

	4 Inch	5 Incl	h	6 Inch		8 Inch
Plain	\$1.75	\$2.00		\$2.50		\$5.00
	SCREENS FIG. 442.	ALL	PORTL	IGHTS	ABOVE	SEE





Showing Screen in Place

DECK LIGHTS-Fig. 838

Cast Bronze - For Wood Decks

Diameter Clear Glass Inches	Plain Bronze Each	Thickness Glass Inches	Outside Diam. Frame Inches	Weight Pounds
4	\$11.50	1/4	6	1-3/4
5	13.00	1/4	7-1/2	2
6	14.50	1/4	8-1/4	2-3/4
*8	28.50	1/4	11	5-1/4

*8 inch size has Safety Glass.



Fig. 838

VINYL FOR PORTLIGHTS AND WINDOWS-Fig. 461



Supplied only in 10 foot lengths.

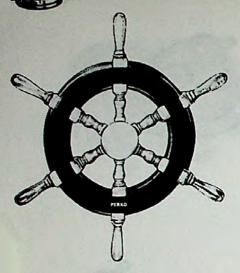


Fig. 657

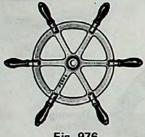
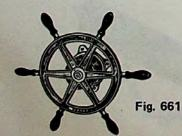


Fig. 976





MAHOGANY STEERING WHEELS-Fig. 657 With Bronze or Zamak Hub - Chromium Plated

These 6 spoke wheels are beautifully finished with four coats of marine spar varnish, hand rubbed. The mounting nut is hidden behind a chromium plated cap.

These wheels are very strong and well engineered. The spokes are held firmly within the hub by integral spacers and partitions. Packed in individual cartons.

Nominal Size Inches	Actual Diameter Overall Inches	With Zamak Hub Each	With Bronze Hub Each	For Shaft Inches	Weight Pounds
18	17-1/4	\$46.00	\$ 52.50	3/4 or 1	2-3/4
20	19-1/4	48.50	54.50	3/4 or 1	3-1/4
22	22-1/4		61.00	1	5
24	24-3/8		74.50	1	7
28	28		93.00	1	10
30	30		104.00	1	12

3/4 inch bore on 18 and 20 inch wheels is tapered. 1 inch bore is straight.

Length bore, 18", 20", 22" sizes, is 1-1/4" Length bore, 24", 28", 30" sizes, is 1-5/8"

PLEASE SPECIFY TYPE AND BORE OF HUB.

STEERING WHEELS-Fig. 976 Cast Bronze - Wood Grips - 1/4 Inch Keyway

No.	Diam. Overall Inches	Polished Bronze Each	Chromium Plated Each	For Shaft Inches	Length Hub Inches	Weight Pounds
4	16	\$44.00	\$46.50	1	2-1/8	4-1/4
5	20	60.00	62.50	1	2-1/8	7-3/4
6	24	81.00	85.00	100.11	2-1/8	11

STEERING WHEELS-Fig. 914

Brass - Wood Grips - Round Spokes - 1/4 Inch Keyway

No.	Diam. Overall Inches	Polished Brass Each	Chromium Plated Each	For Shaft Inches	Length Hub Inches	Weight Pounds
4	16	\$35.75	\$39.00	3/4 or 1	2-1/8	4-3/4
5	20	44.50	48.50	3/4 or 1	2-1/8	6-1/4
6	24	53.50	57.75	1	2-1/8	7

DRUM STEERERS-Fig. 661

Cast Aluminum - For Tiller Rope - With Die Cast Zamak Drum

Diameter Overall Inches	Each	Size Base Inches	Diameter Drum Inches	Length Drum Inches	Weight Pounds
12	\$14.00	4 × 4	2-3/8	2-1/4	3-1/4
16	18.00	4 × 4	2-3/8	2-1/4	4-1/2



HYSPEED RUDDERS- Fig. 818

Cast Manganese Bronze

Constructed in perfectly balanced proportion. Designed for express cruisers, runabouts, speedboats and all boats not carrying a skag

	3113		Dimensio	n Inches		Weight
No.	Each	Α	В	C	D	Pounds
1	\$59.50	9	12	1	16	13
2	75.00	10-1/2	14	1-1/8	18	17
3	98.50	12	16	1-1/4	18	23



Cast Bronze - Plain - With Square Flange - Four Bolt Holes

No.	For Diam. Post Inches	Each	Size Flange Inches	Length Bearing Inches	Drilled For Fastening Inches	Weight Pounds
1	1	\$20.50	3-3/4x3-3/4	5-1/4	3/8	3
2	1-1/8	24.00	3-3/4×3-3/4	5-5/8	3/8	3-1/2
3	1-1/4	28.50	3-3/4×3-3/4	6-1/4	3/8	4

RUDDER STUFFING BOXES-Fig. 1089

Cast Bronze - Plain - With Oval Flange - Two Bolt Holes

No.	Size Inches	Each	Size Flange Inches	Length Bearing Inches	Drilled for Fastening Inches	Weight Pounds
1	3/4	\$16.50	4 x2	5-1/8	5/16	3
2	7/8	17.50	4-1/4x2-1/4	5-3/8	3/8	3-1/4
3	1	18.00	4-1/4x2-1/4	5-3/8	3/8	3-1/4
4	1-1/8	20.00	5 x2-5/8	5-1/4	1/2	3-3/4
5	1-1/4	26.50	5-3/4x3	6-3/8	1/2	5-1/2
6	1-3/8	31.00	6-1/4x3-1/4	6-3/4	1/2	6-1/2
7	1-1/2	34.50	6-1/2x3-1/2	6-3/4	1/2	6-3/4

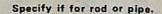
BRONZE COLLARS-Fig. 815

No.	For Diam. Stock Inches	Each	Outside Diameter Inches	Thickness Inches	Weight Ounces
1 2	3/4 7/8	\$3.60 4.00	1-1/8	13/16 7/8	2-1/4
3 4	1	4.35	1-3/4	15/16	7
5	1-1/8 1-1/4	4.75 6.90	1-3/4 2-1/8	15/16 15/16	6-1/2 11
6	1-3/8 1-1/2	7.25 7.90	2-1/2 2-1/2	1-1/8 1-1/8	19 19

BRONZE UNIVERSAL JOINTS-Fig. 93

Cast Bronze

No.	Bored Each	Tapped Each	for Rod Inches	for Pipe Inches	Length Inches	Weight Pounds
1	\$13.00	\$12.50	3/4	1/2	4-1/2	1
2	17.50	17.00	1	3/4	6	2-1/4



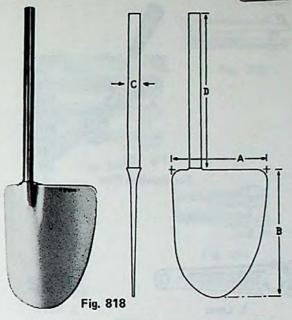










Fig. 815



Fig. 93





THROTTLE CONTROL-Fig. 730

Key feature of this control is ultra smooth operation. This is the result of balanced design and precision manufacture of all working parts. The attractive face plate and throttle handle is made of lustrous chromium plated brass. Throttle grip is polished black Bakelite. The unexposed parts are heavy bronze castings for lasting, dependable service. Tension is easily adjusted with a tightening nut. Control may be mounted either vertically or horizontally.

Each	Length Face Plate Inches	Width Face Plate Inches	Length Throw Inches	Weight Pounds
\$17.50	5-3/4	1-1/2	2-1/8	1-3/8

STEERER AND CONTROL PARTS-Fig. 865

Cast Bronze - Plain







2. Clevis



Fig. 865




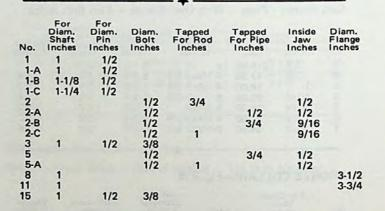
5. Angle Clevis


No.	Item	Each	Length Overall Inches	Length C to C Inches	Weight Pounds
1	Lever	\$13.00	8	6	1-3/4
1-A	Lever	15.50	10	6-7-8*	2-1/8
1-B	Lever	15.50	10	6-7-8*	2-1/4
1-C	Lever	15.50	10	6-7-8*	2-1/4
2	Clevis	4.75	2-1/2		1/2
2-A	Clevis	4.75	2-1/2		1/2
2-B	Clevis	6.90	4-1/16		3/4
2-C	Clevis	6.90	4-1/16		3/4
3	Lever	10.20	4-1/2	2-3/4	1
3	Clevis	6.50	3	10.511	3/4
5-A	Clevis	6.50	3		3/4
8	Bearing	5.50			3/4
11	Bearing	6.50			1
15	Lever	14.50	9	5-6-7	1-1/2



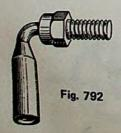








Depth of Bearing — No. 8, 5/8 Inches — No. 11, 1-3/4 Inches.
*Nos. 1-A, 1-B, 1-C Are Of Heavy Construction Like No. 1,
And With Three Pin Holes Like No. 15.





BRASS BALL JOINTS-Figs. 792 & 793

Fig. 793 is adjustable for wear. Spring tension around ball with screw for adjusting.

No.	Fig. 792 Each	Fig. 793 Each	Thread Inches	Length Thread Inches	Female End Inches	Weight Ounces
1	\$1.05	\$1.15	1/4 -20	1/2	5/16	1/2
2		1.50	5/16-18	1/2	7/16	1
3	.95	1.15	1/4 -28	1/2	5/16	1/2

CONTROL ROD SOCKETS-Figs. 328, 295 & 298 Plain Brass

Standard Fig. 328

No.	Each	Tapped For Rod Inches	Outside Diam. Inches	Length Overall Inches	Between Jaws Inches	Length Jaws Inches
1	\$ 84	1/4 -20	3/8	1-5/8	3/16	5/8
2	.96	5/16-18	7/16	1-5/8	3/16	9/16
3	1.15	3/8 -16	1/2	1-5/8	1/4	3/4
		Hea	vy Duty	Fig. 295		
4	\$1.50	1/4 -20	1/2	1-5/8	1/4	3/4
4-A	1.50	1/4 -28	1/2	1-3/4	1/4	3/4
5	1.50	5/16-18	1/2	1-3/4	1/4	3/4
		Hea	avy Duty	Fig. 298		
7	\$1.15	1/4 -20	7/16	1-3/8	1/4	7/16
	1.20	5/16-18	7/16	1-7/16	1/4	7/16
8	1.15	1/4 -28	7/16	1-3/8	1/4	7/16

Length jaws measured to center of pin. Standard Package, 10 Pieces per size.



Fig. 328



Fig. 295



Fig. 298

CONTROL WIRE SOCKETS-Fig. 679

Plain Brass

Complete with brass set screws.

No.	Each	Length	Diameter Inches	Between Jaws Inches	Length Jaws Inches	Weight
1	\$.92	1	3/8	1/8	1/2	1/2
2	1.25	1-7/8	1/2	1/4	1-1/16	3/4

Length jaws measured to center of screw. Standard Package, 10 Pieces per size



CONTROL WIRE HANDLES-Fig. 692

For Casing With Left Hand Lay - All Brass - Chromium Plated - With Phosphor Bronze Spring

Control wire and casing can be easily attached. No soldering necessary, wire held by set screw in knob. Casing threaded into tube. For use on a dash or bulkhead up to 2 inches thick.

Each	Length Overall Closed Inches	Outside Diam. Stem Inches	Weight
\$5.75	4-7/8	3/8	2
Standard Package,	10 Pieces.		

BOWDEN WIRE AND CASING-Fig. 353

Brass - 1/4 Inch O.D. Casing - Left Hand Lay - Wire Diameter .072 Inches

	50 FOOT LENGTHS ONLY	
No. 1 No. 2	Casing only per length	\$35.00 4.15



Fig. 692

BOWDEN CASING CLAMP-Fig. 352

Brass - Swivel Type - Plain

Will hold control casing firmly while swivel feature allows smooth sliding of control wire in casing at any angle.

Each	Size Base Inches	Weigh Ounce
\$1.60	2-1/4x1	3




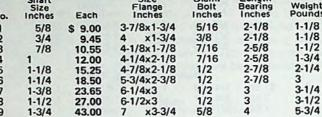
Fig. 352

erking marine lamp & hardware gorp

STUFFING BOXES-Fig. 320

Cast Bronze - Regular





EXTRA HEAVY STUFFING BOXES-Fig. 819 Rectangular Flange - Cast Bronze

No.	Shaft Size Inches	Each	Size Flange Inches	For Diam. Bolt Inches	Length Bearing Inches	Weight Pounds
1	1	\$28.00	5 x3	3/8	4	5-1/2
2	1-1/8	30.00	5-1/2x3-3/8	1/2	4-1/4	6-1/2
2	1-1/4	34.00	5-5/8x3-5/8	1/2	4-1/4	6-1/2
4	1-3/8	46.00	6 x4	1/2	5	9
5	1-1/2	53.00	6 x4-3/8	1/2	5-1/2	10
6	1-3/4	67.50	6-1/2x4-1/2	5/8	7	13-1/2
7	2	72.00	7-3/4x5	5/8	7-3/8	15-1/2

SELF-ALIGNING STUFFING BOXES-Fig. 734

Cast Bronze - Rectangular Flange

No.	For Shaft Inches	Each	Size Flange Inches	from Flange to End of Box Inches	Weight Pounds
1	3/4	\$20.00	5x3-1/4	6-1/2	5
2	7/8	22.00	5x3-1/4	6-1/2	5
3	1	23.00	5x3-1/4	6-3/4	5
4	1-1/8	28.00	6x4-1/4	7-3/4	9
5	1-1/4	30.00	6x4-1/4	7-3/4	9-1/2
6	1-3/8	45.00	7×4-1/2	8	12-1/2
7	1-1/2	45.00	7x4-1/2	8-1/4	13

Note: Length Bearing does not include packing nut or space for packing.

PACKING NUTS AND LOCK NUTS-Figs. 73 & 79

For Stuffing Boxes - Cast Bronze

1 5/8 \$ 2.20 \$1.15 320 - 672 No. O-L 2 3/4 2.20 1.15 320 & 672 No. 1-L 3 3/4 2.85 1.15 672 No. 1-H & 1089 4 7/8 2.85 1.15 320 & 1089 5 7/8 2.85 1.15 672 No. 2-H	
2 3/4 2.20 1.15 320 & 672 No. 1-L 3 3/4 2.85 1.15 672 No. 1-H & 1089 4 7/8 2.85 1.15 320 & 1089	
4 7/8 2.85 1.15 320 & 1089	
4 7/8 2.85 1.15 320 & 1089	
6 1 3.00 1.35 320 672 No. 3-H 819 108	88, 1089
7 1-1/8 4.25 1.80 320, 672 No. 4, 819, 1088	
8 1-1/4 4.25 1.90 672 No. 5 9 1-1/4 5.50 2.30 320, 819, 1088, 1089	ACC H
9 1-1/4 5.50 2.30 320, 819, 1088, 1089	
10 1-3/8 5.85 2.40 320, 672, No. 6, 819, 1089	9
11 1-1/2 5.85 2.40 672 No. 7	
12 1-1/2 6.85 2.80 320, 819, 1089	
13 1-3/4 12.50 4.85 320, 819	
14 2 13.20 5.75 819	

BRASS GREASE CUPS-Fig. 961

No.	Each	Height Closed Inches	Outside Diam. Inches	Pipe Thread Inches	Capacity
1	\$.90	1-7/16	7/8	1/8	1/4
2	1.15	1-3/4	1-3/16	1/8	1/2
3	1.95	2	1-7/16	1/8	2/3
Stand	ard Dankana	10 Dinnes			



Fig. 320





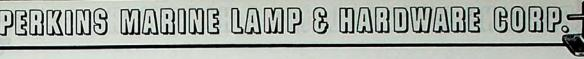




Fig. 79







SELF ALIGNING SHAFT LOGS-Fig. 671 **Cast Bronze**

1	IGHT\	NFI	GHT	TYPE
-	IGHI			

No.	Each	Size Shaft Inches	Size Base Inches	Overall Inches	of Angle	Wt. Lbs.
0-L	\$17.00	5/8	8-5/8×2-1/2	15	12	3-1/2
1-L	17.25	3/4	9-3/8x2-3/4	15	12	3-1/2
3-L	20.00	1	9-3/8×2-3/4	15	12	3-3/4
		HEA	VYWEIGHT	TYPE		
No.	Each	Size Shaft Inches	Size Base Inches	Length Overall Inches	Degrees of Angle	Weight Pounds
1-H	\$24.65	3/4	11-3/8x3-1/2	18	12	5-1/4
2-H	24.65	7/8	11-3/8x3-1/2	18	12	5-1/4
3-H	24.65	1	11-3/8x3-1/2	18	12	5-1/4
4	49.50	1-1/8	16-1/2×4-1/4	23-1/2	10	10-1/4
5	49.50	1-1/4	16-1/2×4-1/4	23-1/2	10	10-1/4
6	64.00	1-3/8	19x5	28	10	17-3/4
7	64.00	1-1/2	19x5	28	10	17-3/4

NOTE — Sizes Nos. 0-1-2-3 in both the lightweight and heavyweight types are drilled for screws. Balance of sizes are spotted but not drilled.



Fig. 671

SELF ALIGNING SHAFT LOGS-Fig. 589 Cast Bronze - Allows Installation of Engine Well Aft Base is drilled for bolts or screws.

No.	Each	For Size Shaft Inches	Size Base Inches	Length Overall Inches	Degrees of Angle	Wt. Lbs.
3	\$24.00	1	11x5	12-1/4	13	6
4	39.50	1-1/8	13x5-1/2	14-1/2	14	10
5	41.00	1-1/4	13x5-1/2	14-1/2	14	10

Stuffing Box only for above, see Fig. 672 heavy pattern such as No. 1-H, 2-H, etc.



Fig. 589



Fig. 672

STUFFING BOX, EXTRA HOSE AND CLAMPS -Figs. 672, 673 and 1092 For Self Aligning Shaft Log

For Log No.	Size Shaft Inches	Fig. 672 Stuffing Box Each	Fig. 673 Hose Each	Fig. 1092 Hose Clamps Per Pair	I.D. Hose Inches	Length Hose Inches	
0-L	5/8	\$ 7.25	\$1.10	\$1.20	1-1/4	3-1/4	
1-L	3/4	7.25	1.10	1.20	1-1/4	3-1/4	
3-L	1	8.50	1.25	1.25	1-1/2	3-1/2	
1-H	3/4	10.00	1.45	1.25	1-3/4	4	
2-H	7/8	10.00	1.45	1.25	1-3/4	4	
3-H	1	10.00	1.45	1.25	1-3/4	4	
4	1-1/8	14.50	3.65	1.35	2-3/8	5	
				1.35	2-3/8	5	
5	1-1/4	14.50	3.65		2-5/8	5	
6	1-3/8	23.00	3.65	1.40	2-5/8	5	
7	1-1/2	23 00	3 65	1.40	4-0/8	0	



Fig. 673



Fig. 1092

ADJUSTABLE STRUTS-Fig. 1019

Cast Bronze — For Cutless Rubber Bearings

For Diam. Shaft Inches	Width Flange Inches	Length Flange Inches	For Cutless Bearing Code	Length Bearing Inches	Weight Pounds
1	3	5-1/2	Kayak	4	6-3/4
1-1/8	3	5-1/2	Kersey	4-1/2	6-3/4
1-1/4	3-1/2	6-1/2	Kidnap	5	12
1-3/8	3-1/2	6-1/2	Kin	5-1/2	12

PRICES BELOW DO NOT INCLUDE RUBBER BEARING

Lgth.	Size Shaft Inches				
Drop.	1	1-1/8	1-1/4	1-3/8	
5	\$28.50				
6	29.75	\$29.75	\$41.00	\$42.00	
7	32.00	32.00	43.00	44.00	
8	33.00	33.00	46.00	48.00	
9		36.00	48.00	52.00	
10		37.50	49.50	53.00	

Specify size of shaft and length of drop, when ordering.



Fig. 1019

UNIVERSAL STRUTS-Fig. 1055

Cast Manganese Bronze - For Cutless Rubber Bearings

These struts can be made any length shorter than standard by sliding the shank up through the base to the required length. The necessary angle for the shaft is also obtained in the same way.

Two Everdur Hex Head Bolts are furnished. Extreme drop to center of shaft is 7 inches. Base drilled for 5/16 inch bolts. Dimensions of base 5-3/8 x 3-1/8 inches.

PRICES BELOW DO NOT INCLUDE RUBBER BEARING

No.	Each	For Diam. Shaft Inches	For Cutless Bearing Code	Length Bearing Inches	Weight Pounds
1	\$36.50	3/4	Kale	3	6
2	36.50	7/8	Katy	3-1/2	6
3	36.50	1	Kayak	4	6
4	42.00	1-1/8	Kersey	4-1/2	7-1/2
5	42.00	1-1/4	Kidnap	5	7-1/2




Fig. 1055




Fig. 504

INTAKE WATER STRAINER-Fig. 504

Cast Bronze Body

Monel Center Post - Stainless Steel Basket

Transparent Lexan Cover

A new shallow design for installation where vertical space is limited or top transparency is preferred. Especially desirable for marine air conditioning installations. Has side mounting bracket and lower side drain plug.

This new strainer is easily and quickly serviced.

	Pipe Size	Diameter Body	*Height	Weight
Each	Inches	Inches	Inches	Pounds
\$45.00	3/4	7-1/2	3-1/2	7-3/4

^{*}Height Does Not Include Nut or Bracket.

PERI

PERKINS MARINE LAMP & DARDWARE CORP.

FUEL FILTER AND SEPARATOR-Fig. 299

Tested and accepted for labeling and listing by the Yacht Safety Bureau, Inc.

Cast Bronze Housing — With "Kwick Klean" Filter Element — "O" Ring Gasket — For Gasoline — Diesel Fuel — Lubricating Oil — Air — Water

The filter elements are guaranteed to strain water from gasoline. They have a high flow rate. They can also be replaced in a few minutes by the removal of one nut. This special highly engineered filter element is not ordinary wire mesh but a wound microcarbon ribbon, phenolic resin impregnated. Easily cleaned by reverse flow or back flushing of compressed air.

Size No.	Complete Each	*Spare Elements Each	Length Overall Inches	Diam. Inches	For Pipe Inches	Weight Pounds
1-A 1-B 1-1/2-A 1-1/2-B	\$25.75 25.75 37.50 37.50	\$1.10 1.10 1.20 1.20	5-1/2 5-1/2 6-1/4 6-1/4	2-3/8 2-3/8 3-1/8 3-1/8	1/4 3/8 3/8 1/2	3-3/4 3-3/4 5-1/2 5-1/2

*No. 1 Element is 1-3/4" O.D. x 1-3/4 long. No. 1-1/2 Element is 2-1/4" O.D. x 2" long.

FUEL FILTER-Fig. 303

Cast Bronze with Mounting Bracket - Brass Bowl - "Kwick

Complete Each	Tapped For Pipe Inches	Length Overall Inches	Width Overall Inches	Weight
\$17.00	3/8	4	3-1/4	1-1/2
Spare Element	s - \$1.10 each	Spare Gaskets	- \$.35 each	

INTAKE WATER STRAINER-Fig. 493-A

Cast Bronze — Stainless Steel Strainer — Transparent Lucite Cylinder

No.	Pipe	Complete Each		Size ylinder Inches	Height Inches	Width Overall Inches	Weight Pounds
0	3/8	\$22.50	2-1	/2×2-3/4	4-1/4	3-1/4	1-5/8
00	1/2	22.50		/2x2-3/4	4-1/4	3-1/4	1-5/8
Snar	e Cylinders	- 63 00 0	ach	Spare Ga	skets -	\$.40 ead	h

INTAKE WATER STRAINERS-Fig. 493

Cast Bronze — Stainless Steel Strainer — Transparent Lucite Cylinders — Brass Or Monel Inside Tie Rod

Two Bronze Outside Tie Rods


Spare Strainers - \$2.25 each

No.	Complete Each	Spare Lucite Cylinders Each	Spare Cylinder Gaskets Each	Spare Strainers Each	With Monel Tie Rod Add Each
1	\$ 36.75	\$ 6.00	\$.35	\$ 3.30	\$ 2.30
	46.00	7.50	.45	5.00	4.60
2	48.50	8.00	.45	5.50	5.00
4	51.75	9.00	.45	6.25	5.00
5	79.00	13.00	.75	7.25	9.00
6	97.00	20.00	.75	10.75	12.50
7	130.00	20.00	.75	10.75	12.50

Spare Nylon Wing Nut Gaskets

Nos. 1 Thru 4...... \$.35 each. Nos. 5, 6, 7..... \$.50 each.

No.	Pipe Size Inches	Size Cylinder Inches	Height Inches	Overall Inches	Weight Pounds
1	1/2	3-1/2x4	5-3/4	4-1/2	3-3/4
2	3/4	4-1/2x5	7-3/8	5-1/4	5
3	1	4-1/2x5-1/2	8-1/8	5-1/2	5-1/2
4	1-1/4	4-1/2x6	8-3/4	5-1/2	5-3/4
5	1-1/2	6 x8	11-1/2	7	10-1/2
6	2	6 x12	16	7-1/4	12-3/4
7	2-1/2	6 x12	16	7-1/2	17



Improvements-Threaded here instead of at top flange. This prevents escape of foreign matter into filtering chamber. A universal mounting bracket is supplied.



Fig. 303



Fig. 493-A




Fig. 493

Height does not include top nut or drain plug.



1-1/4 and 1-1/2 Inch Sizes Are Slotted



Other Sizes are Not Slotted




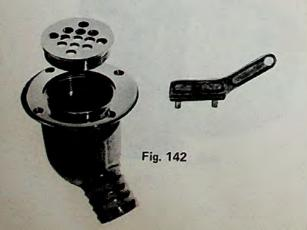


Fig. 528



Fig. 526





PIPE DECK PLATES-Fig. 528

Cast Bronze — With Key — I.P.S. Thread Flange crowned with bevelled edge, no cutout necessary.

Unmarked or marked "GAS", "FUEL", "WATER" in flange, all sizes except 3/4 inch.

Marking must be specified otherwise unmarked will be shipped.

Pipe Size Inches	Machine Finish Complete Each	Polished Chromium Plated Complete Each	Keys Only Each	Outside Diam. Plate Inches	Standard Package	Weight Pounds
* 3/4	\$ 4.85	\$ 7.30	\$.32	2-5/8	5	1/2
*1	5.75	8.00	.32	2-7/8	5	5/8
1-1/4	7.20	9.75	.32	3-5/16	5	7/8
*1-1/2	8.45	10.90	.32	3-5/8	5	1
*2	13.25	16.35	.46	4-1/4	5	1-1/2
2-1/2	17.85	20.70	.69	4-5/8	1	2
3	24.20	27.20	.80	5-3/8	1	2-1/2

Caps only, price is 50% of complete plate. *Supplied with key Fig. 1248.

REGULAR DECK PLATES-Fig. 526

Cast Bronze - With Key

Diam. Opening Inches	Machine Finish Complete Each	Polished Chromium Plated Complete Each	Keys Only Each	Outside Diam. Plate Inches	Standard Package	Weight Pounds
*1-1/2	\$ 6.25	\$ 8.75	\$.32	3-3/16	5	3/4
*2	7.30	10.15	.46	3-5/8	5	3/4
*2-1/2	9.50	12.65	.46	4-1/2	1	1
3	10.85	16.00	1.00	4-7/8	1	1-1/2
4	16.80	20.85	1.10	5-3/4	1	2
5	24.15	28.50	1.25	7-1/16	1	2-3/4
6	33.35	43.00	2.35	8-1/4	1	5
8	54.40	60.00	3.35	10-1/4	1	7

Caps only, price is 50% of complete plate. *Supplied with key Fig. 1248.

NEW "WASTE" FITTINGS - Fig. 524

FOR USE IN EMPTYING HOLDING TANKS

CAST BRONZE - FLUSH TYPE - FOR PIPE - 1-1/2 INCH I.P.S. THREAD - WITH KEY

AIRTIGHT WHEN CLOSED

Complies with adopted standard on "Fittings" A.B.Y.C. recommended practices and standards covering sewage holding and/or treatment devices for marine toilet waste.

Machine Finish Complete Each	Polished Chromium Plated Complete Each	Keys Only Each	Outside Diam. Plate Inches	Standard Package	Weight Pounds
\$8.45	\$10.90	\$.32	3-5/8	5	1

COCKPIT SCUPPER-Fig. 142

Cast Bronze - With Rubber Ball Back Water Check

Expecially needed in sailboats when outlet is below the waterline. With key for removing cap.

Angle of outlet is 45 degrees.

No.	Plain Each	Chromium Plated Each	Diameter Flange Inches	Diameter Grate Inches	For Diam. Hose Inches	Weight Pounds
1	\$10.75	\$13.50	3-1/4	1-13/16	1	1-1/4
2	15.50	18.70	3-3/4	2-1/4	1-1/2	2 "

NEW

"WASTE" FITTING OR TANK FILLER - Fig. 1270

Zamak Die Casting — Chromium Plated Flush Deck Plate Type — With Key

Cap with holes and slot for key, screw driver or large coin. Markings on Cap and Flange as Illustrated.

Fig. 1270 marked "WASTE" - no chain
Fig. 1270—A Plain, no marking - with chain
Fig. 1270—B marked "FUEL" - with chain
Fig. 1270—C marked "WATER" - with chain

No.	Each	Diameter Neck Inches	For Hose Inches	Length Neck Inches	Diameter Flange Inches	Weight Ounces
1	\$5.00	1-3/8	1-1/2	2-3/4	3-1/4	14
2	5.00	1-5/8	1-7/8	2-3/4	3-1/4	15

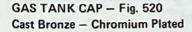


With Deck Flange And 15 Inches Of Bead Chain - Zamak Die Castings - Chromium Plated

	Threaded	Height	Diam. Deck Flange	For	Weight
Each	Pipe Inches	Inches	Inches	No.	Ounces
\$3.30	1-1/2	1-1/8	3-1/8	7	9-1/2

Spare caps only with chain, \$2.40 each.

Standard Package, 5 Pieces.



No.	Each	Threaded for Pipe Inches	Height Overall Inches	Diam. Deck Flange Inches	Screw No.	Weight Ounces
1	\$10.50	1-1/2	13/16	3-1/4	8	9-1/2
2	13.50	2	13/16	3-7/8	8	15

Standard Package, 5 Pieces.

GAS TANK FILLER WITH THREADED CAP—Fig. 1251 Zamak Die Casting — Chromium Plated

Inches	s Inches	Pounds
2-7/8		1-1/8

Chain is attached to inside tube.

FUEL TANK FILLER WITH SPLASH GUARD—Fig. 1276 Zamak Die Casting — Chromium Plated

Splash guard directs spilled fuel over the side. Cap is fitted with 15 inches of bead chain which runs through filler pipe.

No.	Each	Inside Diam, Neck Inches	For Hose Inches	Length Neck Inches	Plange Dimensions Inches	Weight Pounds
1	\$6.60	1-3/8	1-1/2	2-7/8	4x4	1-1/4
2	6.60	1-11/16	1-7/8	3-1/8	4×4	1-5/8

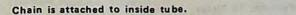




Fig. 1270

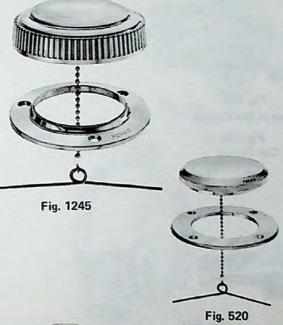




Fig. 1251




Fig. 1276





Fig. 505




Fig. 506 Zamak Die Casting

Fig. 509 Cast Bronze





Fig. 503




Fig. 515



GAS TANK VENT-Fig. 505

Cast Bronze

With Brass Wire Mesh Flame Arrester.

Made to meet the requirements of the National Fire Protection Assn. Booklet No. 302 Section No. 323 on vent pipe outlets.

The Flame Arrester is 30 x 30 mesh. The 1/2" I.P.T. is off center to create a water baffle.

Plain Each	Chromium Plated Each	Diameter Flange Inches	O.D. Neck Inches	Length Neck Inches	Weight Ounces
\$4.20	\$5.25	2-1/2	1-3/16	1-1/2	6-1/2

Standard Package, 5 Pieces.

GAS TANK VENTS-Figs. 506 & 509

Natural or Chromium Plated Finish — With Copper Wire 30 Mesh Screening

Natural finish is desirable when fitting is to be painted to match color of hull or transom.

Fig.	Size No.	Natural Finish Each	Chromium Plated Each	Pipe Size Inches	Hose Size Inches	Max. Wood Thickness Inches	Weight Ounces
506		\$1.80	\$2.10	3/8	9/16	1	2
509	1	3.45	4.55	3/8	9/16		4
509	2	4.10	5.75	1/2	5/8	7/8	6

Standard Package, 10 Pieces.

GAS TANK VENTS-Fig. 503

Cast Bronze — With Flanged Elbow — With Copper Wire 30 Mesh Screening

No.	Plain Each	Chromium Plated Each	Neck Pipe Size Inches	Pipe Size Inches	Max. Wood Thickness Inches	Weight Ounces
1 2 3	\$4.15 4.15 5.00	\$5.20 5.20 6.60	3/8 3/8 1/2	3/8×3/8 3/8×1/2 1/2×1/2	1 1 7/8	5-1/2 5-1/2 6
Stan	dard Pa	ckage, 5 Pie	ces.		,,0	Ů

GAS TANK VENTS-Fig. 515

Cast Bronze - With Copper 30 Mesh Screening

No.	Natural Finish Each	Chromium Plated Each	Pipe Size Inches	Max. Wood Thickness Inches	Weight Ounces
1 2	\$3.45 4.10	\$4.70 5.75	3/8 1/2	7/8 7/8	3-3/4 5-1/4
Ctone	land Danker	- 40			

Standard Package, 10 Pieces.

OUTBOARD GAS TANK CLAMPS-Fig. 1275

Zamak Die Casting

Made to fit most gas tanks now in use, by turning the top portion 180 degrees it will fit tanks with the seam folded either vertically or horizontally.

Each	Length Inches	Width	Weight
\$.80	1-1/2	1	2

Standard Package, 10 Pieces

EXHAUST FLANGES-Figs. 214 & 738

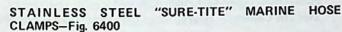
Cast E	Bronze	Fig. 214	for Pipe		
Size	Plain Each	Chromium Plated Each	Inside Diameter Inches	Outside Diameter Inches	Weight Pounds
1-1/2 2 2-1/2 3 3-1/2	\$2.75 3.30 4.10 5.25 5.45	\$3.75 4.65 5.65 6.55 6.90	1-7/8 2-13/32 2-29/32 3-17/32 4-1/32	3-1/4 4 4-1/2 5-1/2 6	1/8 1/3 1/2 3/4
		Fig. 738 fe	or Tubing		
2 2-1/2 3 3-1/2 4 5 6	\$ 3.30 4.10 5.25 5.40 5.40 7.60 11.00 12.35	\$ 4.60 5.70 6.55 6.75 6.75 9.10 12.90 17.80	2-1/16 2-9/16 3-1/16 3-9/16 4-1/16 5-1/16 6-1/16 8-1/16	4 4-1/2 5 5-1/2 6 7-1/16 8-1/16 10-1/16	1/3 1/2 5/8 3/4 3/4 1 1-3/8 1-7/8



With "No Stain" Collar - Cast Bronze - For Hose

The outside diameter of the neck is for 1-7/8 inch hose which fits over 1-1/2 inch pipe.

Plain Each	Chrome Plated Each	Length Overall Inches	Inside Diameter Inches	Diameter Flange Inches	Weight Pounds
\$6.10	\$8.85	3-1/4	1-9/16	3-1/2	1-1/8



No Rivets - Welded

Part			Hose hes	Clamp D		Box	Weight Per 100 in
Number	Each	From	To	Min.	Max.	Quantity	Pounds
4	\$.51	1/4	5/8	3/8	11/16	10	2
10	.61	3/8	5/8	5/8	1-1/16	10	6
12	.61	5/8	3/4	11/16	1-1/4	10	6
16	.61	3/4	1	13/16	1-1/2	10	7
*20	.63	1	1-1/4	13/16	1-3/4	10	7
*28	.63	1-1/4	1-3/4	1-5/16	2-1/4	10	8
*36	.66	1-3/4	2-1/4	1-13/16	2-3/4	10	9
44	.69	2-1/4	2-3/4	2-5/16	3-1/4	10	9
52	.73	3	3-1/4	2-13/16	3-3/4	10	11
56	.73	3-1/4	3-1/2	3-1/16	4	10	11
64	.75	3-1/2	4	3-9/16	4-1/2	10	12

*The most popular stock sizes.

DECK PLATE KEY-Fig. 827

Stainless Steel

Will fit various sizes of deck plates up to 3 inches.

Each	Length Overall Inches	Diameter Metal Inches	Weight Ounces
\$1.30	5-3/4	3/16	1-3/4

Standard Package, 10 Pieces.

Available in Skin Pack. See Skin Pack Section



DECK PLATE KEY-Fig. 826

Cast Bronze - Adjustable to all sizes of Deck Plates - Improved Unbreakable Pins - Heavy Duty

Will fit all sizes of deck plates up to 8 inch diameter.

Each	Length Overall Inches	Weight Pounds
\$4.60	8-1/2	1

Standard Package, 5 Pieces.



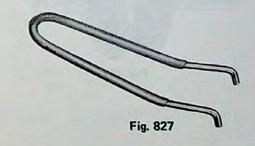
Fig. 214 for Pipe Fig. 738 for Tubing



Fig. 755



Fig. 6400 100% ALL 18-8 STAINLESS STEEL BAND. HOUSING AND SCREW.



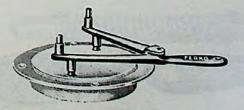


Fig. 826


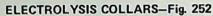


Fig. 252



Streamlined Zinc Die Casting - Precision Made And Balanced - For Shaft - Silicon Bronze Bolts And Nuts

The electrolysis collar is the least expensive way of protecting the most expensive parts of any boat against electrolytic action. It is a precision made collar of pure zinc designed to fit properly on any propeller shaft regardless of the shaft R.P.M. These collars can be easily and almost instantly installed by anyone. They are doweled, so the two halves will always locate themselves. These collars not only protect vital underwater fittings such as propellers, struts, shafts, strut bolts, but stop pitting of all underwater fastenings.

Sizes No. 1 thru 5 have 2 bolts, larger sizes 4 bolts.

No.	Each	Shaft Size Inches	Length Overall Inches	Diam. Overall Inches	Weight Pounds
1	\$1.90	3/4	2	2	3/4
	1.90	7/8	2	2	3/4
2	2.00	1	2-1/4	2-1/4	1-1/8
4	2.00	1-1/8	2-1/4	2-1/4	1-1/8
5	2.00	1-1/4	2-1/4	2-1/4	1-1/8
6	2.75	1-3/8	2-3/4	2-1/2	1-3/8
7	2.75	1-1/2	2-3/4	2-1/2	1-3/8
8	3.60	1-3/4	2-7/8	3-1/4	2-1/2
9	3.60	2	2-7/8	3-1/4	2-1/2



Fig. 253

ELECTROLYSIS COLLARS-Fig. 253

Zinc Die Castings - Heavy Duty Commercial Type - For Shaft

No.	Each	Shaft Size Inches	Length Overall Inches	Diam. Overall Inches	Weight Pounds
1	\$3.50	2	1-1/8	3-3/4	1-1/2
2	3.50	2-1/4	1-1/8	3-3/4	1-1/2
3	5.60	2-1/2	1-5/8	5	3-1/2
4	5.60	3	1-5/8	5	3
5	9.75	3-1/2	1-11/16	6	6
6	9.75	4	1-11/16	6	5



Fig. 407

ELECTROLYSIS ELIMINATORS-Fig. 407

For Rudders

Smooth Zinc Die Castings — Silicon Bronze Flush Bolts And Nuts

No.	Per Set as Illustrated	Diameter Inches	Thickness Each Half Inches	Length Bolt Inches	Weight Complete Pounds
2	\$2.10	2-7/8	5/8	1-1/2	1
2-A	3.30	3-3/4	9/16	2	1-3/4
3	5.00	5	5/8	2	3





Fig. 244

ELECTROLYSIS ELIMINATORS—Fig. 244
For Small Boat Hulls
Zinc Die Castings

No.	Each	Length	Width	Depth	Weight
1	\$.85	3-1/2	1-3/4	5/8	6-1/2 oz.
2	1.60	5-1/4	2-1/8	1	1-1/4 lb.



ELECTROLYSIS ELIMINATORS—Fig. 247

For Small Boat Hulls

Zinc Die Castings

Each Length Inches \$1.30 4-3/4 Width Inches 2 Thickness Inches 3/4 Weight Ounces



Fig. 247

NEW ELECTROLYSIS ELIMINATORS - Fig. 241

For Yacht Hulls Zinc Die Castings

Each Inches \$3.95 9-1/4 Width Inches 3-3/8 Thickness Inches 3/4 Weight Pounds 3-1/4





ELECTROLYSIS ELIMINATORS—Fig. 345 Die Cast Zinc — For Commercial Hulls

Each Inches Vidth Thickness Weight Pounds \$2.90 6-1/4 2-3/4 5/8 2-1/4



Fig. 345

ELECTROLYSIS ELIMINATORS—Fig. 254 For Marine Engines — Pure Zinc With Forged Bronze Plug

Zinc Dimensions Inches Spare Zincs Each Plug I.P.S. Inches Complete Each Weight No. \$.75 \$2.00 3/8×1-3/4 3/8 1 2.30 3.00 41/2 23 1.00 1/2 5/8x2 1.20 3/4 3/4x2 8-1/2 3.20 3/4x3-1/4 1.45 3/4 Standard Package, 5 Pieces per size.



DOCK LINE SPRINGS-Fig. 759

Steel - Zinc Plated

A very strong compression spring for dock and mooring lines. It cushions the strain and contributes greatly to the life of the line. Size No. 1 will accommodate 1/2 inch diameter rope, No. 2 for 3/4 inch rope.

No.	Each	Length Overall Inches	Diameter Spring Inches	Diameter Metal Inches	Compression Inches	Weight Pounds
1	\$2.10	10	1-1/2	3/16	4-1/2	7/8
2	6.35	18	2	1/4	8	2-3/4

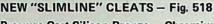


Fig. 759





Fig. 518



Pressure Cast Silicon Bronze - Chromium Plated

A new cleat of unusual and attractive design, slim lines but

Length Inches 6-1/2	Each \$4.90	Base Dimensions Inches 3 x 1-1/8	Diam. Rope Inches 3/4	For Screw 1/4"	Weight Ounces 7
---------------------------	-------------	---	--------------------------------	----------------------	-----------------------

Standard Package, 5 pieces





Zamak Die Castings - Chromium Plated

ight nces
-1/2
-1/2
-1/2
-1/2
3
3



Available in Skin Pack. See Skin Pack Section.



MODERN DESIGN CLEATS - Fig. 1250

Zamak Die Castings - Chromium Plated

Length Inches	Each	Size Base Inches	Diam. Rope Inches	For Screw No.	Packed Per Box	Weight Ounces
3	\$1.15	1-1/2×1-1/4	3/8	8	10	2
4-1/2	1.70	1-7/8x1-1/2	1/2	8	10	5-1/2
6	2.75	2-1/4x2-1/8	3/4	10	5	10-1/2



Fig. 566

Fig. 1250



Available in Skin Pack. See Skin Pack Section.

STURDY CLEATS - Fig. 1200

Zamak Die Castings - Chromium Plated

No.	Length Inches	Each	Size Base Inches	For Rope Inches	For Screw No.	Weight Ounces
1	2-3/8	\$.98	7/8 x1/2	3/8	8	1
2	3-1/2	1.20	1-3/16x11/16	1/2	8	2-1/4
3	5	1.80	1-7/16x1	5/8	10	4-3/4
4	6-1/2	2.65	1-3/4 x1-3/16	3/4	10	7

Standard Package, 10 Pieces.





Fig. 1204

STURDY CLEATS WITH STUDS - Fig. 1204 With Nuts and Washers

Zamak Die Castings - Chromium Plated

Nos. 3 and 4 are 1/4-20 x 1-1/4.

No.	Length Inches	Each	Size Base Inches	For Rope Inches	Weight
2	3-1/2	\$1.75	1-3/16x11/16	1/2	3-1/4
3	5	2.20	1-7/16x1	5/8	7-1/2
4	6-1/2	3.20	1-3/4 x1-3/16	3/4	11-1/2
			eces Per Size.		11-1/2



SOLID BASE BOAT CLEATS-Fig. 544-A Cast Bronze

Length Inches	Polished Bronze Each	Chromium Plated Each	For Screw No.	Standard Package	Weight Ounces
3	\$2.65	\$2.80	8	10	2-1/2
4	3.15	3.45	10	10	4
5	4.55	5.00	1/4"	10	5-1/2
6	5.45	5.75	1/4"	10	8

Available in Skin Pack. See Skin Pack Section



Fig. 544-A

OPEN BASE BOAT CLEATS—Fig. 544 Galvanized Iron Or Cast Bronze

Length Inches	Cast Iron Each	Polished Bronze Each	Chromium Plated Each	Galv. Weight Pounds
3-1/2	\$.50			3/16
4	.58	See Figure		1/4
5	.80	544 A		3/8
6	1.10			1/2
8	1.98	\$ 8.35	\$ 8.75	1-1/4
10	3.30	12.65	13.25	2-1/4
12	4.95	20.75	21.85	3-3/4
14	7.25			6-1/4



Fig. 544

CAST ALUMINUM CLEATS—Fig. 545 Plain Finish

Length Inches	Each	Size Base Inches	For Screw No.	Weight Ounces
3	\$.70	1-1/2×5/8	8	1-1/2
4	.82	1-5/8×3/4	10	2
5	.90	2 x7/8	1/4"	3
6	1.10	2-1/4×7/8	1/4"	4
*8	1.45	2-5/8×1-1/8	1/4"	5
*10	2.75	3-5/8x1-1/4	5/16"	9
*12	3.75	4 x1-1/2	5/16"	14

*These sizes are open base type. Balance of sizes are solid base type.



Fig. 545



YACHT CLEATS

Cast Bronze - Fig. 572

Length Inches	Chromium Plated Each	For Screw No.	Standard Package	Weight Pounds
4-1/2 5-1/2	\$ 6.00 6.60	10 10	10 5	1/2 5/8
6-1/2 *8	8.00 9.80	12 1/4" 5/16"	5	3/4 1-1/4 2
*10	15.85 23.00	5/16"		3

*These Sizes Are Hollow, Balance Of Sizes Are Solid.

Zamak Di	e Castings -	Chromium	Plated	_ FI	g. 1188

Length Inches	Each	Width Base Inches	For Screw No.	Standard Package	Weight Ounces
4	\$2.35	1-5/8	10	10	3-1/2
6	2.85	1-3/4	10	10	7-1/2

Available in Skin Pack. See Skin Pack Section



Fig. 572—Bronze Fig. 1188—Zamak

CAST ALUMINUM SHIP'S CLEATS-Fig. 530

Plain Fir	nish		Holes for	
Length Inches	Each	Size of Base Inches	Diam. Bolts Inches	Weight Each Pounds
8 10 12 15	\$ 4.00 5.50 8.60 12.50	4 x2-1/4 4-1/2x3 6-1/2x2-7/8 7 x3-1/4	1/2 1/2 5/8 3/4	1-1/8 1-3/4 3-1/2 4-7/8



Fig. 530









Fig. 1253






Fig. 1223



Fig. 1292



Fig. 546





MODERN DESIGN BOW CHOCKS WITH STUDS-Fig. 1257

Zamak Die Castings - Chromium Plated

Studs are 12/24 x 1-5/8" long - with nuts and washers

Per Pair	Length Overall Inches	Width Inches	For Diam. Rope Inches	For Screw No.	Weight Per Pair Ounces
\$2.75	4	15/16	1/2	8	9
Standar	d Package,	10 Pairs.			

MODERN DESIGN BOW CHOCKS —Fig. 1253 Zamak Die Castings — Chromium Plated

For 1/2 inch diameter rope.

Per Pair	Length Overall Inches	Width Inches	For Screw No.	Weight Per Pair Ounces
\$2.20	4	15/16	10	7

Standard Package, 10 Pairs.

Available in Skin Pack. See Skin Pack Section

SKENE BOW CHOCKS-Fig. 1223 Zamak Die Casting - Chromium Plated

	Per Pair	Length Overall Inches	Width	For Diam. Rope Inches	For Screw No.	Weight Per Pair Ounces
	\$1.65	3-1/2	7/8	1/2	8	4
	Standar	d Package,	10 Pairs.			
88	Available	e in Skin Pack	. See Skin P	ack Section		

"STURDY" CHOCKS - Fig. 1292 Chromium Plated

For 1/2 inch diameter rope.

Per Pair	Length Overall Inches	Width Inches	For Screw No.	Weight Per Pair Ounces
\$2.65	4-1/2	1	10	8

Standard Package, 10 Pairs.

BOW CHOCKS-Fig. 546 Cast Bronze

Lgth.	Polished Bronze Per Pair	Chrome Plated Per Pair	Width Inches	For Diam. Rope Inches	For Screw No.	Wt. Per Pair Lbs.
3	\$ 4.40	\$ 5.00	5/8	3/8	8	1/4
4	5.70	6.10	3/4	5/8	10	1/2
5	10.75	11.50	7/8	7/8	10	1
6	15.00	15.75	1	1	14	1-1/2
8	19.50	20.70	1-1/4	1-1/8	14	3

Standard Package, 5 Pairs.


Available in Skin Pack. See Skin Pack Section

STRAIGHT STERN CHOCKS-Fig. 119 Cast Bronze

Length Inches	Polished Bronze Each	Chrome Plated Each	Width Inches	For Diam. Rope Inches	For Screw No.	Wt. Each Lbs.
4	\$ 4.85	\$ 5.20	7/8	3/4	8	1/4
5	6.45	6.80	1	7/8	10	1/2
6	7.35	7.70	1-1/8	1	12	3/4
8	12.20	13.20	1-5/8	1-1/8	14	1-1/2

Standard Package, 4, 5 & 6 inches. 5 Pieces.

Available in Skin Pack. See Skin Pack Section





STREAMLINE CHOCKS-Fig. 1240

For Bow Or Stern - Zamak Die Castings - Chromium Plated

The bow line can pass through these chocks at the usual angle without wear as the vertical part of each jaw is rounded for that purpose.

Per Pair	Length Inches	Extreme Width Inches	For Diameter Rope Inches	For Screw No.	Weight Per Pair Ounces
\$2.40	4	1	1/2	10	3-1/2
Standa	rd Package	10 Pairs.			

SKENE BOW CHOCKS—Fig. 160 Cast Bronze — Chromium Plated

Size No.	Per Pair	Length Inches	Width	Rope Inches	Per Pair Pounds
1	\$11.50	4-1/2	3/4	5/8	3/4
2	17.00	5-1/8	1-1/8	3/4	1-1/2
3	31.60	7-1/4	1-3/8	7/8	4

SKENE STERN CHOCKS—Fig. 161 Cast Bronze — Chromium Plated

Size No.	Each	Length Inches	Width	For Diam. Rope Inches	Weight Each Pounds
11	\$ 6.00	4	7/8	5/8	1/2
12	11.20	5-3/4	1-1/4	3/4	1
13	15.80	7	1-5/8	7/8	2

HAWSE HOLE PLATE—Fig. 752 Cast Bronze

Generally used in the covering board or gunwale deck for passing a dock line to a cleat under the deck.

Chromium Plated Each	Dimensions Overall Inches	Dimensions Inside Inches	Length Spigot Inches	Weight Pounds
\$11.50	4-1/4x6-1/4	2-1/16x4	1-1/16	1-1/4
	Plated Each	Plated Overall Each Inches	Plated Overall Inside Each Inches Inches	Plated Overall Inside Spigot Each Inches Inches Inches

COMBINATION BITT AND ROPE DECK PIPES—Fig. 431 Cast Bronze — With Stainless Steel Cross Pin

No.	Chromium Plated Each	Size Base Inches	Height Inches	For Diam. Rope Inches	Weight Pounds
2	\$19.50	4-1/4×4-1/4	3-1/2	3/4	1-3/4
2-1/2	30.00	5 x5	4-3/4	1	3-1/4
3	35.50	6 x6	5	1	4
4	76.00	7 x7	6-1/2	1-1/4	12

No. 2 Drilled for 1/4 inch bolt.
No. 2-1/2 Drilled for 3/8 inch bolt.
No. 3 Drilled for 3/8 inch bolt.
No. 4 Drilled for 1/2 inch bolt.

MOORING BITTS—Fig. 608 Cast Bronze — With Stainless Steel Cross Pin

No.	Chromium Plated Each	Size Base Inches	Height Inches	For Screw No.	Weight Pounds
1 2 2-1/2	\$10.75 18.20 28.75	3 x3 4-1/4x4-1/4 5 x5	2-1/2 3-1/2 4-3/4	10 1/4" 3/8"	7/8 1-7/8 3-1/2
3 4	34.00 73.50	6 x6 7 x7	5 6-1/2	3/8" 1/2"	4-1/2



Fig. 1240





Fig. 161



Fig. 752




Fig. 431



Fig. 608





Fig. 750



Fig. 742 — Bronze Fig. 757 — Zamak



Fig. 741



Fig. 1299



Fig. 1246





Fig. 1309

ROPE AND CHAIN DECK PIPE-Fig. 750

For Lightweight Anchors Using Chain — Cast Bronze — Chromium Plated

When lightweight anchors are used a short length of chain is generally shackled to the rope line.

This deck pipe will accommodate 3/4 inch line on a thimble, the shackle and 1/4 inch chain. It has a hook for hanging the chain, the weight of which holds the cover down.

Each	Dimensions of Flange Inches	Dimensions Inside Inches	Height Inches	Weight Pounds
\$19.25	5-1/4×4	3-3/4×2-1/2	1-3/8	2
Spare Co	ver With Hook	and Chain, \$11.2	25	

ROPE DECK PIPE-Figs. 742 and 757

With Hinged Cover - Chromium Plated — Zamak Die Casting or Cast Bronze

Fig. 742	Fig. 757	For Diam.	Inside	Diameter	Bronze	Zamak
Bronze	Zamak	Rope	Diameter	Flange	Weight	Weight
Each	Each	Inches	Inches	Inches	Pounds	Pounds
\$9.50	\$3.75	1	1-3/4	3-3/8	3/4	1/2

ROPE DECK PIPES-Fig. 741

Cast Bronze - Chromium Plated

No.	Each	For Diam. Rope Inches	Diam. Inches	Flange Inches	Screw No.	Weight Pounds
0	\$ 9.75	5/8	1-1/4	3	8	3/4
1	15.80	3/4 & 1	1-5/8	4-1/4	8	1-5/8

Spare caps with Chain, half of above prices.

FENDER LOCK-Fig. 1299

Zamak Die Casting - Chromium Plated

Attach and detach fenders instantly, eye is permanently fastened to fender line, it quickly engages the deck flange and stays there until its job is done.

Each	Diameter Flange Inches	I.D. Eye Inches	Weight Ounces
\$1.15	1-1/2	3/8	1

Standard Package, 10 Pieces.

Available in Skin Pack. See Skin Pack Section

FENDER HOOKS-Fig. 1246

Zamak Die Casting - Chromium Plated

Each	For Rope Diameter Inches	Size Plate Inches	For Screw No.	Weight Ounces
\$.66	3/8	1-3/4×1-1/4	6	1-1/4

Standard Package, 10 Pieces.

Available in Skin Pack. See Skin Pack Section.

NEW

SNAP TYPE FENDER HOOK - Fig. 1309

Zamak Die Casting — Chromium Plated. No more lost fenders, the snap does the job.

Each	For Rope Diameter Inches	Size Plate Inches	For Screw No.	Weight Ounces
\$1.00	1/4	1-9/16x1-3/8	6	1-1/2

Standard Package, 10 Pieces.

LADDER HOOKS—Fig. 717 For Folding Boarding Ladders Cast Bronze — Chromium Plated

Length Size Weight Per Set Pounds C D Inches A Inches Inches Inches 2-1/2 7 2-1/2×3-1/4 7/8 6-1/8 4 2-1/2 COMPLETE PLATES ONLY PER SET PER SET \$9.75 \$29.50

LADDER LOCKS-Fig. 669

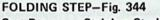
For Companionway or Upper Berth - Pressure Cast Silicon Bronze

Height Socket Bracket Per Set Inches Inches 1-1/4 1 1-3/4 12

Complete Spare Sockets Only

Plain Chromium Plain Chromium Bronze Plated Bronze Plated Per Set Per Pair Per Pair S4.40 S8.85 \$2.50 \$4.00

A set consists of four pieces illustrated. Standard Package, 5 Sets.



Cast Bronze - Stainless Steel Spring

For mounting on hull or transom, folds up out of way when not in use. Spring holds step in position.

Mounting Holes for 5/16 Inch Bolt.

Plain Chromium Size Size Base Folded Inches Inches S6.30 \$13.25 4x2 4-1/4x1-3/4 7/8 1-1/8

Standard Package, 5 Pieces.

BOARDING STEP-Fig. 351 Cast Bronze

Designed for mounting on transom, permitting easy access to or from the water or for mounting on bulkhead for climbing to the flying bridge.

All high spots are polished.

Plain Chromium Dimensions Mounting Bronze Each Plated Inches Plated Inches S6.90 \$9.25 6x4-1/4 6x2 1-5/8

BOARDING STEP-Fig. 501

Cast Bronze

Designed for mounting on transom, permitting easy access to or from the water or for mounting on bulkhead for climbing to the flying bridge.

All high spots are polished.

Plain Chromium Dimensions Mounting Branze Each Each Inches Inches Pounds

\$11.30 \$14.80 \$11x4-1/2 \$11x2 \$2-7/8\$

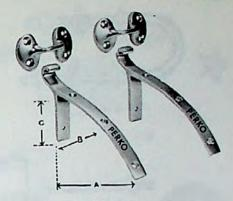


Fig. 717


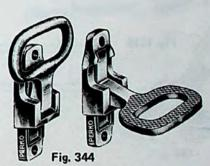


Fig. 669



FOLDED

OPEN




Fig. 351



Fig. 501

3







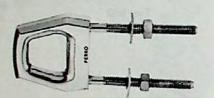
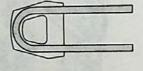



Fig. 1235







BOW EYES-Fig. 237

18-8 Stainless Steel - Polished

No.	Each	Length Shank Inches	Diameter Metal Inches	Length Thread Inches	Inside Eye Inches	Weight Ounces
0	\$2.50	2-1/4	5/16	1-1/8	1	3
1	3.00	3	5/16	3	1	4
	3.85	6	5/16	4-5/8	1	5-1/2
2	4.25	3	3/8	3	1-1/8	5
4	8.00	3	1/2	3-3/8	1-1/2	12

Standard Package, Nos. O thru 3, 10 Pieces. No. 4, 5 Pieces.

Available in Skin Pack. See Skin Pack Section.

BOW EYES-Fig. 1232

Die Cast Zamak Eye - Chromium Plated - Forged Steel Shank, Nut and Washer

Eye is die cast around the square head of shank as illustrated. Cannot pull out. Very strong.

No.	Each	Length Shank Inches	Length Thread Inches	Diameter Shank Inches	Eye Inside Inches	Weight Ounces
1	\$2.10	3	2-1/2	3/8	1	10
3	2.20	3	2-1/2	1/2	1	10-1/2

Standard Package, 10 Pieces Per Size.

Available in Skin Pack. See Skin Pack Section.

BOW EYES-Fig. 1235

Die Cast Zamak Eye - Chromium Plated - Forged Steel Shanks, Nut and Washer - Shanks Are One Continuous "U" **Bolt Cast Inside Eye**

No.	Each	Sha Inch	nk	Threa Inch	d	Diameter Shank Inches	Inside Eye Inches	Weight Ounces
1	\$2.30	3		2-3/	4	5/16	1	11
Note	illustrat	ion	of	"U"	bolt	which	provides	greater

Standard Package, 10 Pieces.

Available in Skin Pack. See Skin Pack Section.

BOW EYES-Fig. 239

Drop Forged Bronze - Extra Strong Shank

Dull Bronze Each	Chromium Plated Each	I.D. Eye Inches	Lgth. Shank Inches	Diam. Shank Inches	Weight Ounces
\$3.10	\$3.80	1	3-1/8	3/8	5-1/2

Standard Package, 10 Pieces.

TRANSOM EYES-Fig. 236

18-8 Stainless Steel - Polished

For use as towing or lashing eye, has heavy gauge stainless steel finishing plate, stainless steel nuts and washers.

No.	Each	Diameter Metal Inches	Length Shank Inches	Eye Inches	Dimensions Plate Inches	Weight Ounces
0	\$2.50	5/16	2-1/4	1	3 x 1-3/4	4
1	3.25	5/16	3	1	3 x 1-3/4	6
3	4.25	3/8	3	1-1/8	3 x 1-3/4	10
4	8.45	1/2	3-1/2	1-1/2	4 x 1-3/4	14-1/2
Stan	dard Pac	kage, No. 0,	1 - 10 Pie	ces. Balar	nce 5 Pieces.	

BUY STANDARD PACKAGES



NEW

LIFTING EYE AND CLEAT-Fig. 434

Cast Manganese Bronze - Chromium Plated For 5/8 Inch Rod

Production Samples Were Laboratory Tested and Broken at Over 23,000 Pounds.

Each Each	I.D. Eye Inches	Length Cleat Inches	Dimensions Base Inches	Weight Ounces
\$11.75	1-1/16	5-1/2	3×2-1/2	18



Fig. 434

HEAVY DUTY LIFTING EYES-Figs. 429 & 430

Cast Manganese Bronze - Chromium Plated

A good strong eye made to do the job and designed to conform in styling with other fittings on the modern boat.

Production samples were laboratory tensile tested and broken at over 8500 lbs.

Fig.	Each	For Rod Inches	I.D. Eye Inches	O.D. Eye Inches	Weight Ounces
429 430	\$11.20 12.65	5/8 5/8	1-1/2	2-1/4	19 17





Fig. 430 LOOSE FLANGE

HEAVY DUTY ANGULAR KEEL PLATES-Fig. 447

Cast Manganese Bronze - Plain - For 5/8 Inch Rod

Each	Dimensions Base Inches	For Diam. Bolt Inches	Weight Ounces
\$5.15	3-7/8×1-1/2	1/4	15

Standard Package, 5 Pieces.




Fig. 447

NEW COMBINATION KEEL PLATE & BOWEYE-Fig. 486 Stainless Steel Plate and Bow Eye Manganese Bronze Connecting Rod

Bow Eye is 1/2 Inch Diameter With 3-1/2 Inch Shank, 2-1/2 Inch Thread. S.S. Nuts.

Connecting Rod Tapped 5/8 Inch.

Each	Length Plate Inches	Width Plate Inches	Weight Pounds
\$14.00	5-1/2	1-1/2	1-3/4



Fig. 486

PAD OR LASHING EYES-Fig. 423 CAST MANGANESE BRONZE

No.	Burnished Each	Polished Chrome Each	Size Plate Inches	Size Eye Inches	Size Bolt Inches	Weight Ounces
1	\$2.85	\$5.35 7.45	4x2-1/2 5x3-1/8	1 1-1/2x1	1/4 5/16	8 14-1/2



Fig. 423








Fig. 1225

STEP PLATES-Fig. 1225

Zamak Die Casting - Chromium Plated - With White Moulded Step Pads

No.	Complete Each	Overall Dimensions Inches	Screw No.	Weight Ounces
	\$1.80	8-3/8x2-1/4	8	5
0	2.20	8-3/4x3-1/4	8	8
2	4.55	11-1/2×5-3/4	8	12


Standard Package, 10 Pieces.



Available in Colors, See Acry-Color Section.



Available in Skin Pack. See Skin Pack Section.



STEP PLATES-Fig. 1043

Cast Bronze Frame - Chromium Plated - With White Moulded Step Pads

No.	Complete Each	Overall Dimensions Inches	Screw No.	Weight Pounds
0	\$ 5.00	8 x2-1/4	4	1/2
1	7.50	8-3/4x3-1/4	6	3/4
2	11.80	11-1/2×5-3/4	8	1-3/4

Standard Package 10 Pieces.




Fig. 1050

STEP PADS ONLY-Fig. 1050 Without Frame - For Figs. 1225 & 1043

No.	Each
0	\$.85
1	1.10
2	2.00



Fig. 1224

TRANSOM PLATES-Fig. 1224

Zamak Die Castings - Chromium Plated

Available in Skin Pack. See Skin Pack Section.

CURVED REAR VIEW MIRRORS

For outboard motor brackets, saves wear and tear on transom and helps to prevent loss of motor.

No.	Per Pair	Overall Inches	Inside Diameter Inches	Weight Per Pair Ounces	Standard Package
1	\$1.65	3-1/2	1-7/8	2-3/4	10
2	2.40	3-1/2	2-1/16	3	10



Fig. 400

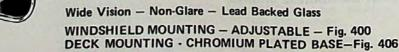


Fig.	Each	Width Mirror Inches	Height Mirror Inches	Size Base Inches	Height Overall Inches	Weight Ounces
400	\$ 7.90	11-3/8	2-1/2			1/2
406	10.25	12	2-3/4	3-3/4x3/4	4-1/2	3/4




Fig. 406

BOW HANDLE-Fig. 1244

Zamak Die Casting – Chromium Plated

Chromium	Length	Above	For	Weight
Plated	Base	Deck	Screw	
Each	Inches	Inches	No.	
\$4.65	12	1-3/4	8	13

Standard Package, 5 Pieces.



BOW HANDLE— Fig. 1221 Zamak Die Casting — Chromium Plated

Weight Ounces
-1/2
u

Standard Package, 10 Pieces.



BOW HANDLE-Fig. 1234

Zamak Die Casting - Chromium Plated

Chromium Plated Each	Length Overall Inches	Above Deck Inches	For Screw No.	Weight Ounces
\$2.10	6-1/2	2	8	5-1/2

Standard Package, 10 Pieces.



TRANSOM HANDLE-Fig. 1229 Zamak Die Casting - Chromium Plated

Chromium	Length	Length	For	Weight	
Plated	Overall	Inside	Screw		
Each	Inches	Inches	No.		
\$1.10	5-1/4	3-1/2	6	2-1/4	

Standard Package, 10 Pieces



Fig. 1229

ROUND GRIP TRANSOM HANDLE—Fig. 1231 Zamak Die Casting — Chromium Plated

Extra strong for heavy boats. The round grip has no sharp edges and is ample to accommodate a man size hand.

Each	Length Overall Inches	Length Inside Inches	Height Inside Inches	For Screw No.	Weight Ounces
\$1.50	6	3-1/2	1-5/16	1/4"	7-1/4

Standard Package, 10 Pieces.

Available in Skin Pack. See Skin Pack Section.



TRANSOM HANDLES—Figs. 775 & 1222 Pressure Cast Silicon Bronze Or Zamak Die Casting

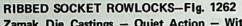
Fig.	No.	Burn. Bronze Each	Polished Bronze Each	Chrome Plated Each	Length Overall Inches	Length Inside Inches	For Screw No.	Wt. Ozs.
775	1	\$1.95	\$2.35	\$2.65	4-1/4	2-5/8	6	2
775	2	3,10	3.45	3.90	5-3/4	3-3/4	8	4
1222				1 30	5-3/4	3-3/4	8	3-1/2

Standard Package, 10 Pieces Each Size.
Fig. 775 #2 Available in Skin Pack. See Skin Pack Section.



Bronze Fig. 775 Zamak Fig. 1222

BUY STANDARD PACKAGES



Zamak Die Castings - Quiet Action - With Delrin Bearing in Socket - Long Wear

Between Horns, 1-3/4 Inches - Weight Per Pair, 12 Ounces

	Complete Per Pair	Horns Only Per Pair	Sockets Only Per Pair
Natural Finish Burnished Chromium Plated	\$2.65 4.40	\$1.20 2.35	\$1.45 2.05

RIBBED SIDE PLATE ROWLOCKS-Fig. 1263 Zamak Die Castings - With Delrin Bearing in Socket Between Horns, 1-3/4 Inches - Weight Per Pair, 17 Ounces

	Complete Per Pair	Horns Only Per Pair	Sockets Only Per Pair
Natural Finish Burnished Chromium Plated	\$3.00 5.45	\$1.20 2.35	\$1.80 3.10
Available in Skin Pack. See S	Skin Pack Section	1.	




Fig. 1263

RIBBED SIDE PLATE ROWLOCKS-Fig. 1285 Zamak Die Castings - Delrin Bearing In Socket

Between Horns, 1-3/4 Inches — Weight Per Pair, 15 Ounces

	Complete Per Pair	Horns Only Per Pair	Sockets Only Per Pair
Natural Finish Burnished	\$2.75	\$1.20	\$1.55
Chromium Plated	4.95	2.35	2.60



Fig. 1262

Fig. 1285

NORTH RIVER ROWLOCKS - Fig. 1227

Zamak Die Casting - With Delrin Bearing in Socket Between Horns, 1-3/4 Inches - Weight Per Pair, 15 Ounces

Complete Per Pair	Horns Only Per Pair	Sockets Only Per Pair
\$2.90 4.70	\$1.50 2.65	\$1.40 2.05
	Per Pair \$2.90	Complete Only Per Pair \$2.90 \$1.50

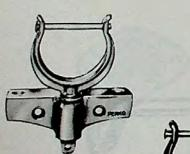


Fig. 1228

NORTH RIVER ROWLOCKS - Fig. 1228 Zamak Die Casting - With Delrin Bearing in Socket Between Horns, 1-3/4 Inches - Weight Per Pair, 18 Ounces

diverse section of	Complete Per Pair	Horns Only Per Pair	Sockets Only Per Pair
Natural Finish Burnished	\$3.30	\$1.50	\$1.80
Chromium Plated	5.75	2.65	3.10

Available in Skin Pack. See Skin Pack Section.

NORTH RIVER ROWLOCKS-Fig. 1286 Zamak Die Castings - Delrin Bearing In Socket Between Horns, 1-3/4 Inches. Weight Per Pair, 15 Ounces

	Complete Per Pair	Horns Only Per Pair	Sockets Only Per Pair
Natural Finish Burnished	\$3.00	\$1.50	\$1.55
Chromium Plated	5.25	2.65	2.65



Fig. 1227

NOTE-ALL PERKO ZAMAK ROWLOCKS ARE INTERCHANGEABLE. SHANK IS 1/2 INCH DIAMETER, 1-3/4 INCHES LONG.

STANDARD PACKAGE ALL ABOVE STYLES 10 PAIRS, COMPLETE OR IN PARTS.



ROUND ROWLOCK WITH REGULAR SOCKET—Fig. 1267 Zamak Die Castings — Delrin Bearing in Socket — Inside Diameter Horns, 2 Inches — Weight Per Pair, 14 Ounces

	Complete Per Pair	Horns Only Per Pair	Sockets Only Per Pair	
Natural Finish Burnished	\$2.75	\$1.30	\$1.45	
Chromium Plated	4.50	2.45	2.05	

Standard Package, 10 Pairs.

ROUND ROWLOCK WITH FANCY SOCKET-Fig. 1268

Zamak Die Castings – Delrin Bearing in Socket – Inside Diameter Horns, 2 Inches – Weight Per Pair, 18 Ounces

	Complete Per Pair	Horns Only Per Pair	Sockets Only Per Pair
Natural Finish Burnished	\$3.10	\$1.30	\$1.80
Chromium Plated	5.55	2.45	3.10

Standard Package, 10 Pairs.

Available in Skin Pack. See Skin Pack Section.



Fig. 1267



Fig. 1268



	Complete Per Pair	Horns Only Per Pair	Sockets Only Per Pair
Natural Finish Burnished	\$2.85	\$1.30	\$1.55
Chromium Plated	5.05	2.45	2.60

Standard Package, 10 Pairs.



Fig. 1269



Fig. 638

RIBBED SOCKET ROWLOCKS-Fig. 638

Galvanized - Cast Iron

Size No.	Complete Per Pair	Horns Only Per Pair	Sockets Only Per Pair	Opening Inches	Weight Per Pair Pounds
0	\$2.05	\$1.25	\$.80	1-3/4	1-1/8
1	2.20	1.40	.80	2	1-1/4

STANDARD SOCKET ROWLOCKS-Fig. 639

Galvanized Malleable Iron

Size No.	Complete Per Pair	Horns Only Per Pair	Sockets Only Per Pair	Opening Inches	Weight Per Pair Pounds
0	\$2.85	\$1.95	\$.90	1-3/4	1-1/8
1	3.60	2.70	.90	2	1-1/4

BOSTON SIDE PLATE ROWLOCKS-Fig. 646

Galvanized Malleable Iron

Size No.	Complete Per Pair	Horns Only Per Pair	Sockets Only Per Pair	Opening Inches	Weight Per Pair Pounds
0	\$4.30	\$2.10	\$2.20	1-3/4	1-1/4
1	4.50	2.30	2.20	2	1-1/2



Fig. 639





Fig. 643





Fig. 641





Fig. 233



Fig. 648

NORTH RIVER ROWLOCKS-Figs. 643 & 644

Galvanized Malleable Iron

Fig.	Complete Per Pair	Horns Only Per Pair	Sockets Only Per Pair	Opening Inches	Weight Per Pai Pound:
643	\$3.30	\$2.50	\$.80	2-1/8	1-1/2
644	4.40	2.50	1.90	2-1/8	1-1/2

DAVIS PATTERN ROWLOCKS-Fig. 641

Galvanized Malleable Iron

Per Pair	Opening Inches	Weight Per Pair Pounds
\$5.80	1-3/4	2
6.00	2	2
	\$5.80	Per Pair Inches \$5.80 1-3/4

ROUND SOCKET ROWLOCKS-Fig. 642

Galvanized Malleable Iron

Size No.	Complete Per Pair	Horns Only Per Pair	Sockets Only Per Pair	Inside Diam. Inches	Weight Per Pair Pounds
0	\$3.00	\$2.20	\$.80	2	1-1/8
1	3.55	2.75	.80	2-1/4	1-1/4

OAR LEATHERS AND BUTTONS-Fig. 233

Russet Leather


2	Complete, Leathers and Buttons	. 1.50
Sta	ndard Package, 10 Pairs.	

"SAV-OR" COMBINATION OAR SLEEVE AND STOP-Fig. 648

Black Moulded Natural Rubber

An excellent item for adding years of life to a pair of oars plus noiseless operation when fishing. Also serves as a sleeve for outrigger or fishing pole socket.

Each	Length	Diameter	Diameter	Weight
	Inches	Inches	Inches	Ounces
\$4.00	9	1-3/4 to 2	1-1/2 to 1-3/4	6-1/2



RING BUOY HOLDERS-Fig. 1017

Cast Bronze

		Width	Hgt.		
Plain Bronze Each	Chromium Plated Each	Mounting Plate Inches	Over- all Inches	For Screw No.	Wt.
\$3.15	\$6.60	3	4-1/2	8	1/2

Standard Package, 5 Pieces.



Fig. 1017

BOAT HOOKS-Fig. 224

Ball Points - Galvanized Malleable Iron

Size No.	Each	For Diam. Pole Inches	Length Inches	Weight Ounces
4	\$2.90	1-1/4	8-1/4	12
5	4.00	1-1/2	9-3/8	18

NOTE — Pole end is measured by outside diameter to fit flush with surface of pole.



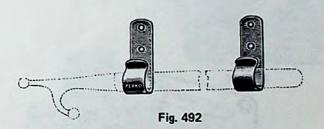
Fig. 224

BOAT HOOK HOLDERS-Fig. 492

18-8 Stainless Steel - Polished

Will accommodate poles up to 1-1/2 inch in diameter, and hold them firmly in place.

Length Inches	Width Inches	For Screw No.	Packed Per Box	Weight Ounces
3-1/2	1	6	10 pr.	1-1/2
	Inches	Inches Inches	Length Width Screw Inches Inches No.	Length Width Screw Per Inches Inches No. Box



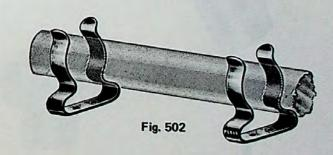
"HOLDALL" SPRING CLAMPS-Fig. 502

18-8 Stainless Steel - Polished

Excellent for stowing fishing rods, boat hooks, oars, swab, broom, flashlight, flagstaff, pump, etc.

No.	Per Pair	Adjust- ability Inches	Length From Wall Inches	Width of Metal Inches	For Screw No.	Weight Per Pair Ounces
1	\$1.10	5/8 to 1-1/4	1-1/2	1/2	6	2
2	1.25	1 to 1-3/4	2-1/4	5/8	6	2-1/2

Standard Package, 10 Pair Per Size.



"HOLDALL" SPRING HOLDERS-Fig. 525

No. 316 Stainless Steel - Non-Corrosive Stainless Steel Spring - Stainless Steel Rivet

These are especially made for marine use. Not to be confused with the ordinary hardware store variety.

Spread Wall Inches Unches \$1.25 up to 1-1/4 2-3/8 1

Standard Package, 10 Pieces.



Fig. 525

KINS MARINE LAMP & HARDWARE GORE

HINGES FOR WOOD RAILS - Fig. 180



No.	Each	Size Rail Inches	Length Overall Inches	Weight Pounds
1	\$14.75	2-3/8x1-3/8	5	3/4
2	15.75	2-7/8×1-1/4	5-1/2	1

Cast Bronze - Chromium Plated - Stainless Steel Pins

LATCHES FOR WOOD RAILS-Fig. 185

Cast Bronze - Chromium Plated - Stainless Steel Pins

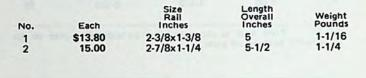




Fig. 185

Fig. 148

TABLE BRACKETS-Fig. 148

18-8 Stainless Steel - Satin Finish

For removable tables in cabin or cockpit.

A pair of angle brackets attached to table and several pairs of wall plates mounted in cabin and cockpit allows placing of table as desired.

Angle bracket cannot jump out of wall plate when table leg is firmly placed on deck.

Per Set	Angle Brackets Only Per Pair	Wall Plates Only Per Pair	Bracket	Dimensions Wall Plate Inches	Weight Bracket Ounces	Weight Wall Plate Ounces
\$6.00	\$3.00	\$3.00	2-3/4×1-11/16	3-3/8x2	3	3

Standard Package, 5 Sets. A set consists of 2 brackets and 2 plates.

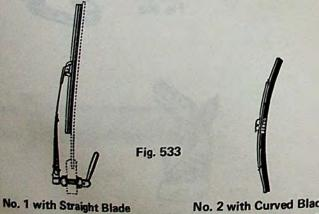


For Straight or Curved Windshields - Stainless Steel Extensible Arm and Blade Holder - Other Parts Chromium Plated - Rustproof - Leakproof - With 12 Inch Blade

The arm is extensible from 9 to 12 inches, spring tension is adjustable for best wiping pressure.

No. 1 Each	No. 2 Each	Overall Inches	Shaft Inches	Handle Inches	Weight Ounces
\$8.25	\$9.00	15 to 18	3/8	2-3/8	8
For thick	eness of wo	nd up to 1-1/8	inches		

roi u	ICKIIESS OF MOOD (vμ	4	·	4	a	ш	4	4	щ	C	ш	62								
Spare	Arm																		\$2.65	each	
Spare	Straight Blade																		1.15	each	
Spare	Curved Blade .															ì			2.40	each	





"PERKO" RAIL FITTINGS Cast Bronze - Polished Chromium Plated With Stainless Steel Allen Set Screws - Drilled and Countersunk 1/4"

ROUND ANGLE BASE-Fig. 992

Each	For Tubing Inches	Diameter Base Inches	Height Inches	Weight Ounces
\$7.65	7/8	2-5/8	1-3/4	8
Included	angle - 60°.			

ROUND STRAIGHT BASE-Fig. 973

Each	For Tubing Inches	Diameter Base Inches	Height Inches	Weight Ounces
\$7.35	7/8	2-5/8	1-5/8	7

RECTANGULAR ANGLE BASE-Fig. 981

Each	For Tubing Inches	Dimensions Base Inches	Height Inches	Weight Ounces
\$8.00	7/8	2-7/8×1-3/4	1-3/4	8
Included	angle - 60°.			

RECTANGULAR STRAIGHT BASE-Fig. 977

Each	For Tubing Inches	Dimensions Base Inches	Height Inches	Weight Ounces
\$7.50	7/8	2-3/4×1-3/4	1-5/8	6-1/2

ANGLE TEE-Fig. 990

Right or Left Hand

Each \$6.65	For Tubing Inches 7/8	Length Inches	Height Inches 2-3/16	Weight Ounces 6
	angle - 60°			

STRAIGHT TEE-Fig. 989

Each	For Tubing Inches	Length Inches	Height Inches	Weight Ounces
\$6.65	7/8	2	2	6

BOW FORM-Fig. 993 With 3/4" Flag Pole Socket

Each \$11.00	For Tubing Inches 7/8	Width Overall Inches 4-1/4	Angle Degree 110	Weight Ounces 12-1/2
NOTE -	STANDARD	PACKAGE,	ENTIRE PAGE,	5 PIECES.



Fig. 973





Fig. 981




Fig. 977



Fig. 990



Fig. 989









Fig. 1207 End Posts Fig. 1208 Center Posts



STREAMLINE GRAB RAIL POSTS—Figs. 1207 & 1208

Zamak Die Castings — Chromium Plated — For 3/4 Inch
O.D. 20 Gauge Brass Tubing

Fig.	Each	Height Overall Inches	Dimensions Base Inches	For Screw No.	Weight Ounces
1207 \$1.60	\$1.60	1-3/4	1-7/8×1-5/8	10	6-1/2
	1.50	1-3/4	1-1/2×1-1/8	10	5

Standard Package, 10 Pieces.







Fig. 432 End Posts Fig. 432-A Center Posts

GRAB RAIL POSTS-Fig. 432 & 432-A

Cast Bronze — Chromium Plated — For 5/8 Inch O.D. 22 Gauge Brass Tubing

Fig.	Each	Height Overall Inches	Dimensions Base Inches	For Screw No.	Weight Ounces
432 432-A		1-5/8 1-5/8	2-1/16x1-9/16 1-5/8 x1-1/4	6	5 2-3/4







Fig. 413 End Posts
Fig. 413-A Center Posts

GRAB RAIL POSTS-Figs. 413 & 413-A

Cast Bronze — Chromium Plated — For 1 Inch O.D. 20 Gauge Brass Tubing

Fig.	Each	Height Overall Inches	Dimensions Base Inches	For Screw No.	Weight
413	\$7.60	2-1/4	3 x2	8	10
413-A	6.30	2-1/4	2-3/4×1-1/2	8	7-1/4





Fig. 380 End Posts Fig. 380-A Center Posts

GRAB RAIL POSTS—Figs. 380 & 380-A Cast Bronze — Hollow — Chromium Plated

GRAB RAIL POSTS-Figs. 1297 & 1298

Zamak Die Castings — Chromium Plated

No.	Each	Diameter Hole Inches	Height Overall Inches	Diameter Base Inches	Weight Ounces
1	\$7.60	1	3-3/8	2-1/2	10

Fig. 1297 End Posts Fig. 1298 Center Posts





Each Overall Inches
\$1.30 1-3/4
Standard Package, 10 Pieces.

For 3/4 inch rod or tubing

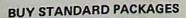
Diameter Base Weight Inches Ounces 1-5/8 2-3/4

GRAB RAIL POSTS-Figs. 215 & 215-A

Cast Bronze — Chromium Plated

Each	Diam. Rail Inches	Height Overall Inches	Size of Base Inches	Weight Ounces
\$6.00	1	1-3/4	3-1/2x5/8	5


Fig. 215 End Posts Fig. 215-A Center Posts



GRAB RAILS-Fig. 936

18-8 Stainless Steel 7/8" Tubing - Chromium Plated Brass Ends — Chromium Plated Cast Bronze Bases — Stainless Steel Screws.

No.	Each	Length Overall Inches	Height Under Tubing Inches	Weight Pounds
1	\$15.50	12	1-1/4	1
2	17.00	18	1-1/4	1-3/8
3	18.50	24	1-1/4	1-3/4
4	21.50	36	1-1/4	2-1/2



GRAB RAILS-Fig. 379

Cast Bronze Posts - Brass Tubing - Chromium Plated

No.	Each		Length Between Posts Inches	-	Tu	meter bing ches		Diameter Base Inches
1	\$19.50		12			1		2-1/2
2	21.00		18			1		2-1/2
Longer Thereof		Add	\$3.60	for	Each	Foot	or	Fraction

NOTE — Lengths longer than these listed above are made to order only and are not returnable. Not supplied in lengths longer than 6 feet.





Fig. 379

STAINLESS STEEL TUBING-Fig. 916

For Bow, Hand and Grab Rails — 18-8 Non Magnetic — Polished — 7/8" O.D. — .049 Wall

No.	Each	Length Feet	Weight Pounds
1	\$11.85	4	1-1/2
2	23.60	8	3
3	35.50	12	4-1/2




BRASS-CHROMIUM PLATED TUBING-Fig. 498

No.	*Each	Outside Diameter Inches	Length Feet	B & S Gauge
1	\$12.00	5/8	6	22
2	14.50	3/4	6	20
3	17.00	1	6	20

*Applies to 6 foot lengths only.

Not supplied in lengths longer than 6 feet. Large O.E.M. quantities, price on application.




ANODIZED ALUMINUM TUBING-Fig. 497
For Grab Rails - Polished - 3/4" Outside Diameter

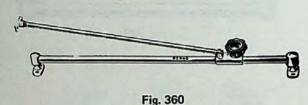
Length Feet Each Ounces 6 \$5.00 10





Fig. 497














WINDSHIELD ADJUSTERS-Figs. 1290 & 1291

Zamak Die Castings - Chromium Plated

	Per Pair	Spare Knobs Each	Length Overall Inches	Length Adjustment Inches	Diam. Knob Inches	Weight Per Pair Pounds
\$10.25 \$1.00 12 9-1/2 1-3/4 1-1/2	\$10.25	\$1.00	12	9-1/2	1-3/4	1-1/2

NOTE - When ordering 1/2 pair, specify whether for port or starboard side. Illustration is port side.

WINDSHIELD ADJUSTERS-Fig. 82

Cast Bronze

No.	Polished	Chromium	Length	Length	Weight
	Bronze	Plated	Overall	Adjustment	Per Pair
	Per Pair	Per Pair	Inches	Inches	Pounds
3	\$19.50 25.85	\$21.50 28.15	9	7 9-1/2	1-3/4 2-3/8

NOTE - When ordering 1/2 pair, specify whether for port or starboard side.

"SKIPPER" WINDSHIELD ADJUSTER-Fig. 360 Chromium Plated - For Heavy Cruiser Windshields

Enables the skipper to adjust the windshield with one hand without leaving the wheel. The large bakelite knob is used for pushing, pulling, tightening or loosening in one operation.

Each	OV	ngth lase eral ches	1	A	igth shield rm hes	Lengt Adjust Inc	tment	Weight Pounds
\$20.50	27	-1/2	2	2	3	22-	1/2	3-3/4
Special	sizes	to	order,	in	manuf	ecturing	quantit	ies only.

DOUBLE ARM WINDSHIELD ADJUSTER-Fig. 359 Brass — Chromium Plated — For Heavy Windshields

The arms are double jointed at both ends for attachment and smooth operation of windshield at any practical angle. The large knob is used for pushing, pulling or tightening with one hand.

Each	Length Base Overall Inches	Length Windshield Arm Inches	Length of Adjustment Inches	For Screw No.	Weight Pounds
\$35.25	28	24-1/2	24	8	3-3/4

WINDSHIELD ADJUSTERS-Fig. 1179

Heavy Pattern - Chromium Plated

Illustration shows swivel base on left side and swinging base on right.

No.	Each	Length Closed Inches	Length Open Inches	Outside Tube Inches	Weight Ounces
1	\$10.25	10	18	1/2	9
2	10.85	12	20	1/2	11
Stand	ard Package -	- 10 Pieces.			

WINDSHIELD ADJUSTERS—Fig. 1180 Chromium Plated

Chromium Flateu

A powerful non-slip grip keeps this adjuster in desired position.

Diam.

Diam.

Outside

Each	Length Closed Inches	Length Open Inches	Outside Tube Inches	Weight Ounces
\$10.50	12	21	1/2	10

Standard Package - 10 Pieces.



WINDSHIELD ADJUSTERS-Fig. 1116

Chromium Plated

No.	Each	Length Inches	Rod Inches	Weight Ounces
1	\$7.35	8	3/8	11
2	7.65	10	3/8	12
3	8.00	12	3/8	13

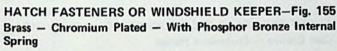
WINDSHIELD KEEPER OR HATCH FASTENER-Fig. 967 Cast Bronze - Chromium Plated

Per Set	Base Of Keeper Inches	Base of Plate Inches	Length Bolt Inches	Standard Package	Weight
\$7.85	1-9/16x1	1-7/8×7/8	1-1/4	10	6

WINDSHIELD KEEPER OR HATCH FASTENER-Fig. 697 **Chromium Plated**

Per Set	Base of Keeper Inches	Base of Plate Inches	Standard Package	Weight Ounces
\$4.00	1-1/2×5/8	1-1/2×3/4	10	3

A set consists of parts illustrated.



This fastener has strong spring action providing quick grip or release and more than adequate holding power.

Each	Length Overall Inches	Size of Mounting Inches	Standard Package	Weight
\$8.50	3-7/8	1-1/2x9/16	10	3-1/4

HATCH FASTENER OR WINDSHIELD KEEPER-Fig. 769 **Chromium Plated**

Each	Dimensions For Each Base Inches	Standard Package	Weight Ounces
\$6.00	1-1/2x5/8	10	4-1/2

WINDSHIELD MOUNTING BRACKETS-Fig. 1247 Zamak Die Casting - Chromium Plated

These are used to fasten the bottom of plexiglass windshields to the deck.

Each	Length Overall Inches	Size Thread No.	Depth Thread Inches	Standard Package	Weigh
\$.60	2-5/8	10-32	3/8	10	1





Fig. 1116



Fig. 967



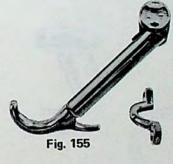


Fig. 1247


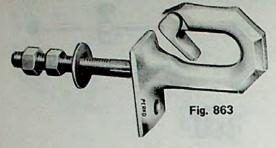
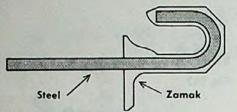



Fig. 769









For Mounting Through Transom - Zamak Hook - Steel Bolt - All Chromium Plated

Designed for both strength and looks. Zamak is die cast around the steel core as illustrated. Polished chromium plated hook provides a good looking fitting and the steel core provides the necessary strength for enjoyable skiing.

Each	Length Overall Inches	Diameter Bolt Inches	Length Bolt Inches	Length Thread Inches	Weight Ounces
\$3.50	6	5/16	3-1/4	2-1/2	10

Standard Package, 6 Pieces.



Available in Skin Pack. See Skin Pack Section.



Fig. 861

WATER SKI TOWING HOOK-Fig. 861

Cast Bronze - Chromium Plated

Link prevents tow line from jumping out. This unit also serves as a chock or hook for dock line.

Each	Length Overall Inches	Width Inches	For Screw No.	Weight Pounds
\$7.50	3-1/4	1-3/4	12	1/2

Standard Package, 6 Pieces.





Fig. 219

FLUSH TYPE FLAG POLE SOCKETS-Figs. 218 & 219

Cast Bronze - Chromium Plated

No.	Diam. Inches	Fig. 218 Each	Fig. 219 Each	Flange Inches	Socket Inches	Weight Ounces
1	3/4	\$3.25	\$3.70	2	1-1/2	4-1/2
2	1	4.30	5.00	2-3/8	1-3/4	5
3	1-1/4	5.00	5.60	2-5/8	2	9
4	1-1/2		7.70	3-1/8	2-3/8	15

Standard Package, 5 Pieces.







Stern Fig. 221

UPRIGHT TYPE FLAG POLE SOCKETS-Figs. 220 & 221 Cast Bronze - Chromium Plated

No.	Diam. Inches	220 Each	221 Each	Base Inches	Height Inches	Weight Ounces
1	3/4	\$5.00	\$5.15	2-1/8	1-3/4	5-1/4
2	1	6.30	6.45	2-1/2	2	6-3/4
3	1-1/4	7.35	7.50	2-3/4	2-1/8	10-3/4
-duck		ALL DE LA COLOR				

Standard Package, 5 Pieces.

UPRIGHT TYPE FLAG POLE SOCKETS-Fig. 343 Zamak Die Castings - Chromium Plated - Drilled For No. 6 Screw

Each	Inside Diam. Inches	Size Base Inches	Height Overall Inches	Weight Ounces
\$1.70	3/4	3x2-1/8	2	4-1/2

Standard Package, 5 Pieces.





TILLER ROPE GUIDES-Fig. 1256

Zamak Die Casting - Chromium Plated

Size Hole Inches	Size Base Inches	For Screw No.	Weight Ounces	Standard Package
5/16	1-1/4×3/4	6	1/2	25
	Inches	Hole Base Inches Inches	Hole Base Screw Inches Inches No.	Hole Base Screw Weight Inches Inches No. Ounces



Fig. 1256

TILLER ROPE GUIDES-Fig. 1261

Zamak Die Casting - Chromium Plated

Each	Size Hole Inches	Size Base Inches	For Screw No.	Weight Ounces	Standard Package
\$.40	5/16	1-1/4×3/4	6	1/2	25
				HUBU -	



Fig. 1261

TILLER ROPE GUIDES-Fig. 1243

Zamak Die Casting - Chromium Plated - With Nylon Sheave

Each \$1.30	For Diam. Rope Inches	Size Base Inches	Weight Ounces	Standard Package
	1/4	2 x 3/4	1-3/4	10



Fig. 1243

SHEAVES-Fig. 154

Drilled for No. 8 screw

White Nylon - Common Bushed

No. 20 27	Each \$.20 .30	Diam. Inches 7/8 1-3/4	Thickness Inches 3/8 3/8	For Rope Inches 1/4 1/4	Size Pin Inches 3/16 1/4
28	.35	2-5/16	3/8	1/4	1/4



Fig. 154

RINGS-Fig. 417

Polished Brass

The state of the s				
/8 \$1.68	4 5	1-1/4	3/16 7/32	\$4.68 5.52
/16 3.96	6	1-3/4	1/4	6.60 9.12
	/8 2.40	/8 2.40 5	/8 2.40 5 1-1/2	/8 2.40 5 1-1/2 7/32 /16 3.96 6 1-3/4 1/4



Fig. 417

RING ON PLATE—Fig. 607 Galvanized Drop Forged Steel

No. Each Inches Size Plate Screw Per 100

1 \$2.05 5/16x1-1/2 2-1/8x2-1/8x1/4 12 33
2 2.55 3/8 x2 2-1/8x2-1/8x1/4 12 50



Fig. 607

RINGS WITH STRAPS-Fig. 1020

Cast Bronze

Plain Bronze Each	Chromium Plated Each	Size Strap Inches	For Screw No.	Weight Ounces
\$1.90	\$4.00	4-1/8x3/4	8	4-1/2

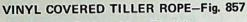


Fig. 1020





Fig. 857



7x8 Aircraft Cable - Very Flexible

The vinyl coating cushions the wires against abrasion and protects them against oils, detergents, alkalies and oxidizing acids.

Outside Diameter Per Inches 100 Feet		Core	Breaking	Weight	
		Diameter	Strength	Per 100 ft.	
		Inches	Pounds	Pounds	
3/16	\$15.00	3/32	1000	3	

Supplied only in 250 foot reels.



Fig. 1226

TILLER ROPE CLAMPS-Fig. 1226

Zamak Die Castings - Brass, Chromium Plated Phillips Head Screws

For Rope Diam. Inches	Natural Finish Each	Chromium Plated Each	Length Inches	Width	Weight
1/8 & 3/16	\$.34	\$.48	1-1/4	11/16	1

Standard Package, 50 Pieces.

Available in Skin Pack. See Skin Pack Section.



Fig. 358

TILLER ROPE CLAMPS-Fig. 358

Pressure Cast Silicon Bronze
With Brass, Chromium Plated Phillips Head Screws.
Smaller and Stronger.

For Rope Diameter Inches	Natural Finish Each \$.70	Chromium Plated Each \$.82	Length Inches 1-1/4	Width Inches 11/16	Weight Ounces
	Each	Each	Inches		Ounce:

Standard Package, 20 Pieces.

STAINLESS STEEL



Fig. 732-SS



TILLER ROPE TIGHTENERS—Fig. 732-SS 18-8 S.S. — Max. Pull 100 Pounds

Each	Normal Length Inches	Length Compressed Inches	Outside Diameter Inches	Weight Ounces
\$1.05	4	5	1	2-1/4

Standard Package, 10 Pieces.

Available in Skin Pack. See Skin Pack Section.



Fig. 732-C

STEEL TILLER ROPE TIGHTENERS Cadmium Plated — Maximum Pull, 100 Pounds

Fig.	Each	Normal Length Inches	Length Compressed Inches	Outside Diameter Inches	Weight Ounces	
732-C	\$.46	4	5	1	3-1/2	
754	.37	4-3/4	6-1/2	7/8	3	

Standard Package, 25 Pieces.







Fig. 732-C Available in Skin Pack. See Skin Pack Section.



EYE STRAPS-Fig. 562

18-8	Stainless	Steel
------	------------------	-------

Each	Length Inches	Size Eye Inches	Screw No.	Weight Ounces	Standard Package
\$.12	1-5/8	1/4	8	1/8	50



Fig. 562

EYE STRAPS-Fig. 1242

Zamak Die Casting - Chromium Plated

Each	Length Inches	Size Eye Inches	Stock in Eye Inches	For Screw No.	Weight Ounces	Standard Package
\$.22	1-7/8	5/16	1/4	8	1/4	50



Fig. 1242

EYE STRAPS-Fig. 881

Forged Bronze - Very Strong

No.	Natural Bronze Each	Chromium Plated Each	Length Inches	Size Eye Inches	in Eye Inches	Screw No.	Wt. Ozs.
0	\$.70	\$1.35	1-7/8	1/4	1/4	8	1/2
1 2	1.05 1.15	1.90 2.20	2-1/4 2-3/4	5/16 1/2	9/32 5/16	10 10	1-1/2

Standard Package, Nos. 0 and 1, 50 pcs. No. 2, 25 pcs.



Fig. 881

DECK STRAPS-Fig. 882

Cast Bronze

No.	Plain Bronze Each	Chromium Plated Each	Length Inches	Size Eye Inches	Stock in Eye Inches	Wt. Ozs.
1 2	\$1.40 1.40	\$3.15 3.15	3-1/2 4-1/4	1/2 9/16	5/16 3/8	2-1/2 2-1/2
					11.000	

Standard Package, No. 1, 25 pcs. No. 2, 10 pcs.



Fig. 882

FLANGE EYES-Fig. 877

Cast Bronze

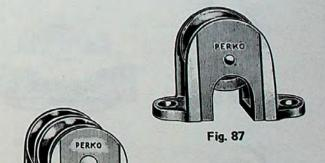
No.	Plain Bronze Each	Polished Chromium Plated Each	Size Opening Inches	Size Base Inches	Weight Ounces
1	\$.65	\$2.55	5/8	2-1/8x 15/16	1
2	1.25	3.25	3/4	2-1/4x1-3/16	2



DECK BLOCKS-Fig. 87

Open Pattern - Galvanized Cast Iron - Single

No.	Each	For Diam. Rope Inches	Size of Sheave Inches	Weight Pounds
0	\$.85	5/16	1-3/8x7/16	3/16
1	.90	3/8	1-1/2x1/2	3/8
3	1.55	1/2	2 x5/8	13/16



DECK BLOCKS-Fig. 88 Open Pattern - Galvanized Cast Iron - Double

The state of		For Diam. Rope	Size Sheave	Weight
No.	Each	Inches	Inches	Pounds
	\$1.60	3/8	1-1/2×1/2	1
2	\$1.00	1/2	2 x5/8	1-1/2



BRIONS MARINE LAMP & HARDWARE GORP



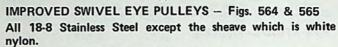


Figs. 564 & 565

TILLER ROPE PULLEYS

SWIVEL TYPE WITH WHITE NYLON SHEAVE - FOR **TILLER ROPE UP TO 1/4 INCH DIAMETER**

STAINLESS STEEL USED IN THESE PULLEYS IS TYPE NO. 304 **NON-MAGNETIC 18-8.**



The Eye, Rivet and Pin have been greatly strengthened.

Fig.	Complete Each	Length Overall Inches	Overall Inches	Strap Inches	Standard Package	Weight Ounces
564	\$1.30	3	1-3/4	1-5/8	25	1-1/2
565	1.45	3-3/4	2-5/16	1-5/8	25	2

Without strap, deduct \$.10 each. Available in Skin Pack. See Skin Pack Section



\$

SWIVEL EYE PULLEY-Figs. 1241 & 1277 Zamak Body, Eye and Strap - Chromium Plated

Fig.	Complete Each	Overall	Overall Inches	Strap	Standard Package	Weight Ounces
1241	\$1.30	3-1/4	1-3/4	1-7/8	25	3
1277	1.65	4	2-5/16	1-7/8	25	3-1/2

Without strap, deduct \$.18 each.



Figs. 1241 & 1277



Figs. 611 & 634

IMPROVED SNAP HOOK PULLEYS-Figs. 611 & 634 All 18-8 Stainless Steel except the sheave which is white

*

The Hook, Spring, Rivet and Pin are much stronger. The Hook is 1/4" Diameter Stainless Steel.

Zamak Body and Improved Snap - Chromium Plated

Length Snap Throat Overall Opening Inches Inches

SNAP HOOK PULLEYS-Figs. 1288 & 1296

Fig.	Complete Each	Overall	Opening Inches	Overall	Standard Package	Wt. Ozs.
611	\$1.90	3-7/8	1/2	1-3/4	25	2-1/4
634	2.05	4-5/8	1/2	2-5/16	25	2-1/2
Avai	lable in Skir	Pack, S	ee Skin Pack S	ection.		

The improvement in the snap is an interlocking tongue and body when closed, less chance of hook opening or spreading

Diam. Sheave Standard Overall Inches Package

1-3/4

2-5/16

Wt. Ozs.

3-1/2

Package

25



Figs. 1288 & 1296



Fig. 1255

COAMING PULLEYS-Fig. 1255

5

4-1/8

under strain.

\$2.10

2.35

Fig. 1288

1296

Zamak Die Casting - Chromium Plated - White Nylon

No.	Each	Diam. Sheave Inches	Diam. Rope Inches	Dimensions of Plate Inches	Standard Package	Weight Ounces
1	\$1.50	1-3/4	1/4	3-1/2×1-5/16	25	2
2	1.75	2-3/8	1/4	4-7/8×1-1/4	10	2-1/2



Fig. 95

CHEEK BLOCKS-Fig. 95 Galvanized Cast Iron - Single

Size No.	Each	Diam. Rope Inches	Size Sheave Inches	Standard Package	Weight Pounds
0	\$1.25	1/4	1-1/8x3/8	10	3/16
1	1.32	5/16	1-3/8x7/16	10	1/4
2	1.50	3/8	1-1/2x1/2		3/8
3	2.15	1/2	2 x5/8		3/4



FAST EYE BLOCKS-Fig. 43

Galvanized	Malleable	Iron Or	Bronze -	Single
------------	-----------	---------	----------	--------

Size No.	Galv. Each	Plain Bronze Each	For Diam. Rope Inches	Size Sheaves Inches	Standard Package	Weight Pounds Each
1	\$.52	\$1.03	3/16	3/4x5/16	10	3/32
3	.84	1.33	1/4	1 x3/8	10	3/16
5	.94	2.40	5/16	1-3/8x7/16	10	1/4
7	1.13	2.76	3/8	1-1/2×1/2	10	3/8
9	1.52		7/16	1-3/4x9/16		1/2
11	2.15		1/2	2 x5/8		5/8
13	3.63		5/8	2-1/2x3/4		1-7/16
15	5.34		3/4	3 x7/8		1-5/8



Galvanized Malleable Iron - Double

Size No.	Each	For Dlam, Rope Inches	Size Sheaves Inches	Standard Package	Weight Pounds Each
2	\$1.00	3/16	3/4x5/16	10	3/16
4	1.15	1/4	1 x3/8	10	1/4
6	1.65	5/16	1-3/8x7/16	10	3/8
8	2.00	3/8	1-1/2×1/2	10	5/8
	- 1777				



Galvanized Malleable Iron Or Bronze - Single

Size No.	Galvanized Iron Each	Plain Bronze Each	For Diam. Rope Inches	Diameter Sheave Inches	Standard Package	Weight Per Doz. in Lbs.
0	\$.60	\$2.58	3/16	1/2	10	1/2
1	.68	2.68	3/16	3/4	10	1-1/4
3	.87	3.45	1/4	1	10	2
5	1.20	4.25	5/16	1-3/8	10	2-7/8
7	1.50	4.88	3/8	1-1/2	10	4-7/8

SWIVEL EYE BLOCKS-Fig. 101

Galvanized Malleable Iron - Double

Size No.	Each	For Diam. Rope Inches	Diameter Sheave Inches	Standard Package	Per Doz. in Lbs.
00	\$1.00	3/16	1/2	10	1-1/16
2	1.18	3/16	3/4	10	2-1/4
4	1.45	1/4	1	10	3-3/8
6	2.12	5/16	1-3/8	10	4-1/2
8	2.91	3/8	1-1/2	10	7

WIRE ROPE PULLEYS—Figs. 194, 279 and 280

Galvanized Malleable Iron

Fig. 194 Single		For Diam.	Size	
Size No.	Each	Rope	Sheave Inches	Weight Pounds
1	\$3.96	3/16	2-1/2x3/8	1/2
2	4.67	1/4	3-1/4x1/2	1-1/4
3	7.00	5/16-3/8	4-1/2x5/8	2-1/2

Fig. 279 Single

Size No.	Each	For Diam. Rope Inches	Size Sheave Inches	Weight Pounds
10	\$3.96	3/16	2-1/2x3/8	5/8
20	4.67	1/4	3-1/4×1/2	1-1/2
30	7.00	5/16-3/8	4-1/2x9/16	2-1/2

Fig. 280 Double - Upright Pattern Only

110	\$ 5.60	3/16	2-1/2x3/8	1-1/8
120	6.40	1/4	3-1/4×1/2	2
130	10.45	5/16-3/8	4-1/2x5/8	4-3/4



Fig 43



Fig. 51



Fig. 100



Fig. 101




Fig. 194 Side Pattern Single



Fig. 279
Upright Pattern Single





Fig. 1249

LASHING HOOK-Fig. 1249

For Boat Covers - Zamak Die Casting - Chromium Plated

Chromium Plated Each	Length Overall Inches	Width Overall Inches	Inside Hook Inches	For Screw No.	Standard Package	Weight Ounces
\$.26	15/16	1/2	1/4	6	50	1/2



BOAT COVER SOCKETS-Fig. 578 Zamak Die Casting - Chromium Plated

Sockets will accommodate a piece of wood lattice 3/8 inches thick and up to 1-3/4 inches wide.

Per Pair	Length Overall Inches	Size Opening Inches	Width Overall Inches	For Screw No.	Weight Per Pair Ounces
\$1.05	3-1/4	1-7/8×7/16	5/8	8	2

Standard Package, 10 Pairs.

Available in Skin Pack. See Skin Pack Section.







IMPROVED CONVERTIBLE TOP FITTINGS—Fig. 395 Zamak Die Castings — Chromium Plated

Improvements include more modern design, heavier sections and much better finish.





Side Plate No. 8

Fig. 395

No.	Each	Item
1	\$1.20	Deck Hinge or Bracket
2	1.10	Socket for 3/8 inch pipe
3	1.10	 Socket for 3/4 inch tubing
4	.90	Eye End for 3/4 inch tubing
5	1.60	Slide for 3/8 inch pipe
6	1.60	Slide for 3/4 inch tubing
7	.95	Deck Socket for Brace
8	.95	Side Mounting Plate

Standard Package 10 pieces.

Average Weight - 2 ounces each.

No. 8 tapped for 1/4 - 20 screw.

NOTE — We have retooled for these fittings. Interesting prices on application to large quantity users or buyers. State quantity per order and delivery requirements.



Flanged Stud Single Fig. 994 Double Fig. 995







Washer Fig. 997

ALL BRASS CURTAIN FASTENERS Nickel Plated

Stud Fig. 991, has brass 3/8" No. 7 wood screw.

Single Studs used with one Fig. 996 and one Fig. 997.

Double Studs used with two Fig. 996 and two Fig. 997.

Fig.	Per 100
991	\$41.50
994	31.00
995	34.15
996	6.85
997	3.40

Standard Package 100 Pieces.

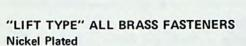


ALL BRASS "DURABLE TYPE" FASTENERS **Nickel Plated**

Stud Fig. 900 has brass 3/8" No. 7 wood screw. Stud Fig. 906 has steel 3/8" No. 7 self-tapping screw. Stud Fig. 917 has brass 8-32 machine screw 3/8" long. For canvas to wood, use Figs. 896, 898 and 900. For canvas to canvas, use Figs. 896, 898, 901 and 907.

Fig.	Per 100
896	\$ 4.05
898	3.40
900	11.00
901	2.10
906	7.60
907	2.10
917	8.95

Standard Package, 100 Pieces.



Stud Figs. 114 & 115 have brass 3/8 inch No. 8 wood screw. Stud Fig. 156 is tapped for No. 6-32 screw.

Stud Fig. 90 has steel 3/8 inch No. 8 self tapping screw. Single Studs are used with one Fig. 116 and one Fig. 118. Double Studs are used with two Fig. 117 and two Fig. 118.

Fig.	Per 100
60	\$ 8.65
61	26.75
62	2.65
90	9.50
114	12.50
115	13.65
116	12.50
117	13.65
118	3.15
156	15.75

Note - Price of Fig. 156 does not include machine screw, just the tapped stud only.

Standard Package, 100 Pieces.

HAND SCREW DRIVER-Fig. 290 For "Lift Type" Studs - Steel With Wood Handle

Each \$7.50

HAND PUNCH-Fig. 285

For "Lift Type" Fasteners - Cast Iron With Steel Cutters

Each \$13.00

HAND SET TOOL-Fig. 905 For "Durable Type" Buttons and Eyelets - Steel Each \$4.75



Button Fig. 896













With Wood Screw Fig. 900

Fig. 906

With Tapping Screw With Machine Screw



With Wood Screw Single Fig. 114 Double Fig. 115





With Tapping Screw For Machine Screw Single Fig. 90 Single Fig. 156





Single Fig. 60 Double Fig. 61

Clinch Washer Fig. 62



SOCKET Single Fig. 116 Double Fig. 117



Clinch **Plate** Fig. 118





Fig. 285




Fig. 905

ebkins marine lamp & hardware cor





Fig. 612



Fig. 613



Fig. 1289



Fig. 659



Fig. 1041



Fig. 842



Fig. 1042



Fig. 606

FAST EYE BOAT SNAPS-Fig. 612 Galvanized Malleable Iron Or Bronze

Size No.	Galv. Each	Plain Bronze Each	Inside Diam. Eye Inches	Extreme Length Inches	Standard Package	Weight Per 100 Pounds
0	\$.77	\$1.05	3/8	2-1/16	24	6-1/4
1	.99	1.25	5/8	2-7/8	24	12
2	1.15	1.55	3/4	3	24	13-1/2
2	1.30	2.20	3/4	3-7/8	12	24
4	1.75		7/8	4-1/2	12	40
5	2.20		1-1/8	5	12	50
6	2.75		1-1/8	5-1/4	12	68-3/4

SWIVEL EYE BOAT SNAPS-Fig. 613 Galvanized Malleable Iron Or Bronze

Size No.	Galv. Each	Plain Bronze Each	Inside Diam. Eye Inches	Extreme Length Inches	Standard Package	Weight Per 100 Pounds
1	\$1.32	\$2.10	9/16	3-1/4	24	12-1/2
2	1.60	2.55	11/16	3-5/8	24	16
3	2.10	3.50	3/4	4-5/8	12	30
4	2.50		13/16	4-7/8	12	42
5	3.10		1-1/16	5-3/4	12	61

SWIVEL EYE SNAP-Fig. 1289

Zamak Die Castings - Chromium Plated - Stainless Steel **Spring**

Has an interlocking device on tongue and hook, adding considerable strength.

Each	Inside Diam. Eye Inches	Extreme Length Inches	Standard Package	Weight Per 100 Pounds
\$1.20	5/8	3	25	12-1/2
Available	in Chin Pack	See Skin Pack Section	n	

SWIVEL EYE SNAP-Fig. 659

Cast Bronze

Each	Extreme Length Inches	Inside Eye Inches	Inside Hook Inches	Standard Package	Weight Ounces
\$.70	3-1/2	3/4	7/16	25	2-1/2

FAST EYE BABY SNAPS-Figs, 842 & 1041

Cast Brass

Fig.	Each	Size of Eye Inches	Length	Standard Package	Weight
842	\$.40	3/8	1-7/8	50	1/2
1041	.39	5/8x3/16	1-5/8	50	1/2

SWIVEL EYE BABY SNAPS-Fig. 1042

Cast Brass

Each	Length Inches	of Eye Inches	Standard Package	Weight Ounces
\$.49	2-5/8	3/8	50	1/2
		STATE OF THE PARTY.		

SAFETY MOORING HOOKS-Fig. 606 Galvanized Drop Forged Steel - Stainless Steel Spring

These hooks, although light in design, have exceptional

streng	jth.	I.D. of Eye	Length Overall	Throat Opening	Standard	Weight Per 100
No.	Each	Inches	Inches	Inches	Package	in Lbs.
1	\$1.15	3/4	4	3/4	10	25
1-1/2	1.60	1-1/8	4-3/4	3/4	10	32
2	4.50	1	5-3/8	13/16	5	100



No.1 Available in Skin Pack, See Skin Pack Section.



WIRE ROPE CLIPS-Fig. 333

Malleable Iron Saddle - Steel U-Bolt And Nuts

No.	Size Wire Rope Inches	Cadmium Plated Per 100	Est. Wt. Per 100 in Lbs.	No.	Size Wire Rope Inches	Cadmium Plated Per 100	Est. Wt. Per 100 in Lbs.
1 2 3 4	1/8 3/16 1/4 5/16	\$22.00 22.00 24.00 27.50	4-1/4 7 14-1/2 16	5 6 7	3/8 1/2 5/8	\$36.00 47.00 61.50	24 37 59


AXE BRACKETS-Fig. 325

18-8 Stainless Steel - Polished

A set consists of one blade socket and one handle bracket as illustrated.

Complete Per Set	Blade Sockets Only Each	Handle Brackets Only Each	For Blade Width Inches	Weight Per Set Ounces
\$2.40	\$1.80	\$.70	6	4-1/2

Standard Package, 10 Sets.



BRASS ACORN NUTS-Fig. 465

Milled Finish

No.	Size Thread	Plain Each	Brass Each	Plated Each	Hexagon Inches	Weight Ounces
1	8 -32	\$.11	\$.17	\$.32	5/16	1/8
2	1/4 -20	.13			7/16	1/4
2	5/16-18	.45	.58	.75	5/8	5/8
5	3/8 -16	.60			5/8	1
7	1/2 -13	1.00			3/4	2
8	1/2 -13	1.20	1.50	1.70	1	2-1/2
9	5/8 -11	1.90	2.40	2.60	1-1/4	5

BRASS WING NUTS-Fig. 453

U. S. S. Thread

No.	For Diam. Bolt Inches	Threads Per Inch	Plain Brass Each	No.	For Diam. Bolt Inches	Threads Per Inch	Plain Brass Each
1	3/16	24	\$.18	4	3/8	16	\$.36
2	1/4	20	.18	5	1/2	13	1.20
3	5/16	18	.24				

ASSORTED BRASS PINS - Fig. 1176

Flat He	ad	Diam. Pin	Length Under Head	Diam. Head
No.	Each	Inches	Inches	Inches
1	\$.46	3/16	5/8	1/4
2	.46	3/16	3/4	1/4
1 2 4	.55	3/16	1	1/4
	.55	1/4	5/8	5/16
5 6 7	.58	1/4	3/4	5/16
7	.61	1/4	7/8	5/16
8	.67	1/4	1-1/16	5/16
10	.67	1/4	1-1/4	5/16
11	.67	5/16	7/8	3/8
15	.69	5/16	1-1/4	3/8
16	.69	5/16	1-1/2	3/8
18	.92	3/8	15/16	7/16
27	1.38	1/2	1-1/4	5/8



Fig. 333







Fig. 680



Fig. 465



Fig. 453




Fig. 1176



Fig. 314

ANCHOR SHACKLES — Fig. 314 Galvanized Drop Forged Steel Or Bronze — Screw Pin Type

No.	Size Inches	Galvanized Each	Bronze Each	Weight Per 100 in Pounds
1	3/16	\$.78	\$2.00	7
2	1/4	.93	2.75	11
2	5/16	1.00	3.40	20
4	3/8	1.15	4.35	31
5	7/16	1.45		47
6	1/2	1.73		68
7	5/8	2.80		137
8	3/4	3.85		220
9	7/8	4.95		320
10	1	7.15		500

WIRE ROPE THIMBLES—Fig. 466 Galvanized Steel, Brass Or Stainless Steel

No.	For Size Rope Inches	Galv. Each	Brass Each	Stainless Steel Each	Galv. Wt. Per 100 in Lbs.
1	1/8	\$.16	\$.27	\$.27	2-5/8
2	3/16	.16	.28	.27	2-5/8
3	1/4	.16	.35	.33	4-3/8
4	5/16	.20	.46	.46	5-1/2
5	3/8	.20	.88	.77	10-5/8
6	1/2	.26	1.20	1,10	15-1/2
7	5/8	.61			27-1/2
8	3/4	.82			40
9	7/8	1.20			55
10	1	1.30			79



Fig. 466

60

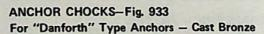
Fig. 319

CONNECTING OR MISSING LINKS-Fig. 319 Drop Forged Steel - With Interlocking Lugs

No.	Size	Galv. Each	Dimensions Inches	Per 100 Pounds
1	3/16	\$.59	1-3/16x 3/4	3-3/4
2	1/4	.61	1-1/2 x1	7-1/2
3	5/16	.66	1-3/4 x1-3/16	10-3/4
4	3/8	.73	2-1/8 ×1-3/8	18-3/4

NAVY TYPE ANCHORS—Fig. 45 Drop Forged Shank — Galvanized

Weight Pounds	Each	Weight Pounds	Each
5	\$ 7.00	20	\$18.75
10	11.00	25	25.50
15	14.75	30	29.25



Consists of four parts illustrated. Head of shank is held fast by slotted casting and thumb screw.

	No. 1		No. 2	
	Plain Bronze	Plain Chromium Plated	Plain Bronze	Chromium
Complete, per set	\$9.90	\$11.00	\$11.50	\$12.35
Shank support only, ea.	4.00	4.50	5.00	5.25
Fluke supports only, pair	3.00	3.50	3.50	3.90
Crown support only, ea.	3.00	3.50	3.50	3.90

Standard Package, 5 Sets. Weight per set, 2 pounds.

No. 2 size for anchors 30 lbs. and larger.

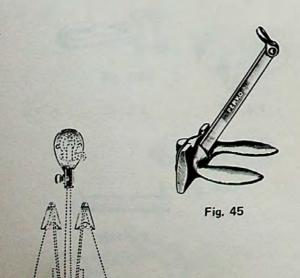


Fig. 933



erkins waring lamp & dardware corp

Weight

OPEN TURNBUCKLES-Figs. 390 & 394 Drop Forged Steel - Hot Galvanized

All turnbuckles have right and left hand threads.

Diameter and Take-Up Inches	Fig. 390 Each	Fig. 394 Each	Length Closed	Approx Weight Pounds
1/4 x4	\$2.20	\$3.00	100000000000000000000000000000000000000	3/8
5/16x4-1/2	2.45	3.25		1/2
	3.10	4.20	11	1
1/2 x6	4.00	4.70	12	1-3/4
	and Take-Up Inches 1/4 x4	and Take-Up Fig. 390 Fach 1/4 x4 \$2.20 5/16x4-1/2 2.45 3/8 x6 3.10	and Take-Up Fig. 390 Fig. 394 Fach 1/4 x4 \$2.20 \$3.00 5/16x4-1/2 2.45 3.25 3/8 x6 3.10 4.20	and Take-Up Fig. 390 Fig. 394 Closed Inches 22.20 S3.00 7-1/2 5/16x4-1/2 2.45 3.25 8-1/2 3/8 ×6 3.10 4.20 11



Fig. 390 HOOK AND EYE



JAW AND JAW Fig. 394



Bronze - S.A.E. Threads - Eye and Eye

PETITE TURNBUCKLES-Fig. 396

No.	Each	Inches	Extended	Takeup	Per 100 in Lbs.
1	\$1.20	1/8	3	3/4	3
2	1.25	5/32	4	1-1/8	6-1/4
3	1.75	3/16	5	1-1/2	11-1/2
4	2.10	1/4	5-3/4	1-7/8	15
5	2.75	5/16	6-7/8	2-1/4	24-1/2




Fig. 396

Standard Package 10 Pieces.

PETITE TURNBUCKLES-Fig. 398 Bronze - S.A.E. Threads - Jaw and Jaw

No.	Each	Diameter Thread Inches	Length Extended Inches	Takeup Inches	Width Jaws Inches	Weight Per 100 in Lbs.
4	\$4.20	1/4	5-3/4	1-7/8	1/4	19
5	5.20	5/16	6-7/8	2-1/4	1/4	28

Standard Package, 10 Pieces.



BRONZE RIGGING TURNBUCKLES-Fig. 459 S.A.E. Threads

No.	Size Inches	Each	Jaw Opening Inches	Diam. Pin Inches	Weight Each Pounds
1	1/4	\$ 6.25	1/4	1/4	3/8
2	5/16	8.25	5/16	5/16	1/2
3	3/8	9.00	3/8	3/8	3/4
4	1/2	19.00	1/2	1/2	1-1/2

Check nuts are not included or available.

Fig. 459

LAP LINKS-Fig. 785 **Galvanized Wrought Steel**

No.	Size Inches	Each	Inside Dimensions of Link Inches	No.	Size Inches	Each	Inside Dimensions of Link Inches
1	3/16	\$.18	1 x1/2	4	3/8	\$.50	1-9/16x13/16
2	1/4	.22	1-1/2x1/2	5	1/2	.90	2 x1
3	5/16	.37	1-1/2×7/8				0.00



Fig. 785



PERKINS MARINE LAMP & HARDWARE CORP.

SCREW EYE BOLTS-Fig. 500

Without Shoulder - Galv. Drop Forged Steel - Large Eye



F	in	500

Size Inches	Each	Inside Diam. Eye Inches	Galv. Weight Per 100 in Lbs.
1/4x2	\$.65	1/2	6
5/16x2-1/4	.75	5/8	9
3/8x2-1/2	.80	3/4	16
1/2×3-1/4	1.20	1	35
	1/4x2 5/16x2-1/4 3/8x2-1/2	Inches Each 1/4x2 \$.65 5/16x2-1/4 .75 3/8x2-1/2 .80	Size Each Inches 1/4×2 \$.65 1/2 5/16x2-1/4 .75 5/8 3/8×2-1/2 .80 3/4

NUT EYE BOLTS-Fig. 523

Galv. Drop Forged Steel Or Bronze - Large Eye

Sizes are diameter and length of shank.



With Shoulder - Fig. 523

No.	Size Inches	Galv. Each	Plain Bronze Each	Diam. Eye Inches	Weight Per 100 in Lbs.
1	1/4 x2	\$.64	\$1.75	1/2	7
2	1/4 x4	.75	1.90	1/2	10
3	5/16x2-1/4	.80	2.25	5/8	13
4	5/16x4-1/4	.93	2.55	5/8	17
5	3/8 x2-1/2	.88	2.85	3/4	21
6	3/8 x4-1/2	1.05	3.25	3/4	27
7	1/2 x3-1/4	1.30		1	45
8	1/2 x6	1.70		1	65

Incido

SWIVELS-Fig. 622 Drop Forged Steel

No.	Size Inches	Galv. Each	Length	Width Inside Inches	Weight Each in Lbs.
1	1/4	\$2.15	3-3/8	3/4	1/4
2	5/16	2.25	4-1/8	15/16	3/8
3	3/8	3.00	5-1/4	1-3/8	3/4
4	1/2	3.75	6-3/16	1-1/2	1-1/4



Fig. 622

SWIVEL WITH JAW END-Fig. 623 Drop Forged Steel

No.	Size	Galv. Each	Length Inches	Width Between Jaws Inches	Inside of Bail Inches	Weight Each in Lbs.
1	1/4	\$3.05	4	9/16	1-1/8 x 15/16	3/8
2	5/16	3.05	4-1/8	9/16	1-1/4 x1	1/2
3	3/8	3.45	5	5/8	1-5/16x1-1/16	3/4
4	1/2	4.30	6	13/16	1-9/16x1-1/16	1-3/8



Fig. 623

SWIVELS-Fig. 624 Galvanized Malleable Iron Or Bronze





Fig. 624



PERKINS MARINE LAMP & DARDWARE CORP.

PAINT SCRAPER SET-Fig. 1015

Set consists of handle with 3 blades illustrated, and nut to change and attach blades.

Packed, 1 set to a box.

No. 1 Blade, Triangular-2-3/8x2-3/8 inches.

No. 2 Blade, Triangular-3x3 inches

No. 3 Blade, Oval-2-1/2x1-1/4 inches.

Length Handle-8-1/2 inches. Weight Per Set, 9 Ounces

Per Set - \$6.50

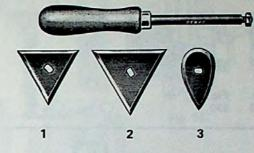



Fig. 1015

DOUBLE END SCRAPERS-Fig. 1175 Fine Grade Tool Steel - Heat Treated

Each	Length Inches	Width Inches	Thick- ness Inches	Width Blade Inches	Weight Pounds
\$2.20	15	1	1/4	1-3/4	1



CAULKING IRONS-Fig. 307

Malleable Iron

Size No.	Per Dozen	Thickness Inches	Length Inches	Blade Inches	Per Dozen in Lbs.
00	\$40.92	1/32	5	2	7-1/2
0	40.92	1/16	5-5/8	2-1/2	7-1/2
1	40.92	1/8	5-7/8	2-1/4	7-1/2

Standard Package, 1 Dozen.



Fig. 307

SAIL MAKERS PALMS—Fig. 411 Hide Mounted — Right Hand Only

Per Dozen \$36.00 Weight Per Dozen in Pounds 2

Fig. 411

Standard Package, 1 Dozen.

MARLINE SPIKES—Fig. 921 Polished Steel — For Wire Rope

Length Inches	Each	Weight Pounds
10	\$ 7.00	1/2
12	7.25	5/8
14	8.80	1
16	10.25	2-1/4
18	12.25	2-1/4



Fig. 921

MAPLE HAND FIDS-Fig. 923


For use in splicing ropes and light flexible cables, has a rounded end for hand use; varnished finish.

No.	Each	Size	Per Dozen Pounds
0	\$2.10	12x1-3/4	5-1/4
1	2.40	14x1-3/4	5-1/4
2	2.80	16x2	6-3/4
3	3.25	18x2	6-3/4
4	5.00	20x2-1/4	12



Fig. 923

PERKINS MARINE LAMP & DARDWARE CORP.



RIM LATCH SETS-Figs. 928 & 930


Zamak Die Casting - Chromium Plated

With round knob and lever handle, no keys. Locked by thumb bolt inside. For doors 3/4 to 1-1/2 inches.

Fig. 928-Regular Bevel With Box Strike.

Fig. 930-Reverse Bevel With Flush Strike.

Per Set	Size Case Inches	Size Escutcheon Inches	Knob Inches	Backset Inches	Weight Pounds
\$11.50	2-1/8×1-3/4	4-3/8×1-1/4	1-3/4	1-3/8	3/4



RIM LOCK SETS-Figs. 918 & 919

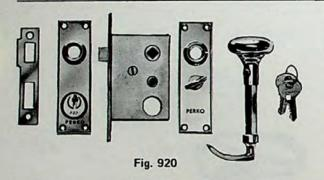
Zamak Die Casting - Chromium Plated

Five disc tumbler type with dead bolt for inside. With round knob and lever handle, two keys. For doors 3/4 to 1-1/2 inches.

Fig. 918-Regular Bevel With Box Strike.

Fig. 919-Reverse Bevel With Flush Strike.

Per Set	Size Case Inches	Size Escutcheon Inches	Diameter Knob Inches	Backset Inches	Weight Pounds
\$18.00	3-7/8×2	4-3/8×1-1/4	1-3/4	1-3/8	1-1/4



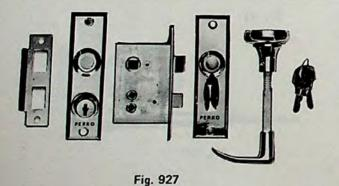
"PICK PROOF" MORTISE LOCK SET-Fig. 920
"Cylinder Type - Pin Tumbler - All Cast Brass - Chromium

Cylinder Type — Pin Tumbler — All Cast Brass — Chromium Plated — Reversible — Two Keys

A good sturdy lock design and built for marine use and the better class craft. For doors 3/4 to 1-3/8 inches thick. Backset 1-5/8 inches.

Per Set Inches Inches Size Escutcheon Inches Pounds

\$38.75 3x2-1/8 4-1/2x11/16 4x1-3/16 1-5/8 1-1/4




MORTISE LOCK SETS-Fig. 927

Zamak Die Casting - Chromium Plated - Reversible

Five disc tumbler type with dead bolt for inside. With round knob and lever handle, two keys. For door 1 to 1-1/2 inches thick. Backset 1-3/8 inches.

Per Set	Size Case Inches	Size Facing Inches	Size Escutcheon Inches	Diameter Knob Inches	Weight Pounds
\$16.00	2-3/4x2	4x13/16	4-3/8×1-1/4	1-3/4	1-1/4



MORTISE LATCH SETS-Fig. 960

Zamak Die Castings - Chromium Plated - Reversible

Locked by dead bolt inside, no keys, with round knob and lever handle. For door 1 to 1-1/2 inches thick. Backset 1-3/8 inches.


	Size Case	Size Facing	Size	Diameter Knob	Weight
Per Set	Inches	Inches	Inches	Inches	Pounds
\$11.25	2-1/4x1-13/16	3-1/2×13/16	4-3/8×1-1/4	1-3/4	1

PERKINS MARINE LAMP & DARDWARE GORP.

TUBULAR LATCH SETS-Fig. 567

Brass — For Small Cabin Doors — With Screws — Polished Or Chromium Plated

For Thickness Doors Inches	Size Escutcheon Inches	Size Knob Inches	Back- set Inches
7/8 to 1-3/8	4x1-1/2	2-1/16	1-1/4
	Thickness Doors Inches	Thickness Size Doors Escutcheon Inches Inches	Thickness Size Size Doors Escutcheon Knob Inches Inches Inches



ONE-WAY NIGHT OR SAFETY LATCH-Fig. 948

Zamak Die Casting - Chromium Plated - With Sliding Safety Catch

	Dimensions Without Strike	Weight
Each	Inches	Ounces
\$4.65	2-1/8×1-3/4	5

Standard Package, 10 Pieces.




Fig. 567

Fig. 948

CUPBOARD TURNS-Fig. 949

Cast Brass

No.	Polished Brass Each	Chromium Plated Each	Without Strike Inches	Weight Ounces
1	\$5.75	\$6.90	1-3/4×1-1/16	4
2	7.25	8.50	2-1/4×1-9/16	7

Standard Package, 10 Pieces.




Fig. 949

HEAVY DUTY CUPBOARD TURNS-Fig. 978

Zamak Die Casting - Chromium Plated

High Quality in Design and Smooth Operation

Each	Dimensions Without Strike Inches	Weight
\$4.65	2-1/8x1-3/4	5

Standard Package, 10 Pieces.




Fig. 978

CUPBOARD CATCHES-Fig. 1102

Die Cast Zamak - Chromium Plated

	Dimensions	
	Without Strike	Weight
Each	Inches	Ounces
\$4.40	1-1/2x1-3/8	3

Standard Package, 10 Pieces. Supplied complete with flush and 3/8 inch offset strike.

Available in Skin Pack. See Skin Pack Section.


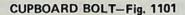


Fig. 1102



Die Cast Zamak - Chromium Plated

Dimensions
Without
Strike
Inches
0unces
1-1/2x1-1/2
2

\$2.75 1-1/ Standard Package, 10 Pieces.

Each




Fig. 1101

Available in Skin Pack. See Skin Pack Section.







Fig. 947



Fig. 1053







Fig. 1199





BARREL BOLTS—Fig. 947 Pressure Cast Silicon Bronze

No.	Polished Each	Chromium Plated Each	Length Rod Inches	Without Strike Inches	Weight Ounces
1	\$3.75	\$4.00	2-3/4	2-1/4×1-3/8	4
2	4.00	4.25	3	3 x1-1/4	4
3	4.50	4.80	4	4 x1-3/8	5

Standard Package, 5 Pieces.

SHIP BOLTS-Fig. 1053 Pressure Cast Silicon Bronze

Burnished Each	Polished Each	Chromium Plated Each	Without Strike Inches	Weight Ounces
\$3.60	\$4.15	\$4.65	2-3/8×1-1/4	1-3/4
Standard F	Package 5 Pi	eces.		

CABIN DOOR HOOKS-Fig. 956

Pressure Cast Silicon Bronze

			a management and a second					
Lgth. Hook In.	Polished Bronze Each	Chromium Plated Each	Wt. Ozs.	Lgth. Hook In.	Polished Bronze Each	Chromium Plated Each	Wt. Ozs.	
1-1/2	\$2.20	\$2.40	1	3-1/2	\$2.45	\$2.75	2-1/2	
2	2.25	2.45	1-1/2	4	3.45	3.75	3	
2-1/2	2.30	2.50	1-3/4	5	3.65	4.15	3-1/2	
3	2.40	2.60	2	6	3.90	4.50	5	

Standard Package, 10 Pieces.

CABIN DOOR HOOKS-Fig. 957

Double Jointed - Cast Brass

No.	Length Overall Inches	Polished Brass Each	Chromium Plated Each	Weight Ounces
1	2-1/2	\$5.00	\$6.10	2-1/2
2	3-1/2	5.90	7.15	3

Standard Package, 5 Pieces.

CABIN DOOR HOOKS-Fig. 1199

Zamak Die Castings - Chromium Plated

No.	Length Hook Inches	Each	Weight Ounces
1	1-3/4	\$1.25	1-1/4
2	2-1/4	1.32	1-3/8
3	3	1.40	1-1/2
4	4	1.45	1-3/4

Standard Package, 20 Pieces.

Available in Skin Pack. See Skin Pack Section.

MODERN DESIGN CABIN DOOR HOOKS-Fig. 1287 Patent Applied for #75,268

Zamak Die Castings - Chromium Plated

No.	Length Hook Inches	Each	Dimensions Eye Plate Inches	Weight Ounces
1	2	\$1.25	1-1/4x11/16	1-1/4
2	2-1/2	1.30	1-1/4×11/16	1-1/2
3	3	1.40	1-1/4x11/16	1-3/4

Standard Package, 20 Pieces.

DOOR STOP AND HOLDER-Fig. 574

Pressure Cast Silicon Bronze

No.	Polished Each	Chromium Plated Each	Length Inches	Diameter Base Inches	Weight Ounces
1	\$8.60	\$9.20	2-3/8	1-3/4	4-1/2
2	8.85	9.45	3-1/4	1-3/4	5-1/2
Stand	ard Package	, 5 Pieces.			



PERKINS MARINE LAMP & NARDWARE CORP.

DOOR STOP-Fig. 1177

Rubber Bumper with Zamak Die Cast Holder - Chromium Plated

Each	Diameter Inches	Length Inches	Standard Package	Weight
\$1.25	1-1/4	1	10	1



Stainless Steel Clip - Chromium Plated Arrow

Per Set	Base of Arrow Inches	Base of Clip Inches	Projec- tion Inches	Weight Ounces
\$3.00	1-5/8×3/4	1-3/8×7/16	1-3/4	2

Standard Package, 10 Sets.



Stainless Steel No. 316 18-12 - Chromium Plated.

Designed for marine use — holds door firmly in place — no loose parts to rattle or mar finish of door or bulkhead. Complete with Stainless Steel Mounting Screws.

Each	Projection	Weight	Standard	
Complete	Inches	Ounces	Package	
\$3.00	2-1/2	1-3/4	5	

DOOR STOP-Fig. 577

Stainless Steel No. 316 18-12 - Chromium Plated

Many other uses may be found for this item i.e., anti-rattle if ordinary hook and eye already installed, vibration or shock mount, bumpers for sliding doors, etc.

Each	Projection Inches	Weight Ounces	Standard Package	
\$1.60	2-1/2	3/4	5	
A CONTRACTOR OF THE PARTY OF TH				

ELBOW CATCHES-Fig. 1056

Zamak Die Casting - Chromium Plated

Each	Size Base Inches	Standard Package	Weight Ounces
\$1.90	1-1/8×9/16	25	3/4
	Available in 5	Skin Pack, See Skin P	ack Section.

"FLEXA" DOOR CATCHES-Fig. 554

White Nylon Catch — Stainless Steel Spring — With Brass, Chromium Plated Screws — Positive Grip — 18 Pound Pull

Each Complete	Length Catch • Inches	Length Ball Head Screw Inches	Standard Package	Weight Ounces
\$.65	1-3/16	3/4	25	1/4

"POLYDEL" DOOR CATCHES-Fig. 559

Grey Delrin Ball Stud — Polyethylene Catch — Holds Door Firmly in Place Against Vibration and Motion

Each	Stud Size Inches	Catch Size Inches	Standard Package	Per 100 Pounds
\$.40	1-1/8x3/8	1-3/8x7/8	25	1
		Available in Skin	Pack. See Skin Pa	ack Section.

FRICTION CATCHES-Fig. 178

All Brass - Adjustable Tension

Illustrations are full size. Supplied complete with oblong strike.

Per Set - \$.40

Standard Package, 25 Sets.



Fig. 1177



Fig. 1065

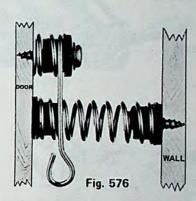




Fig. 577





Fig 554





Fig. 559



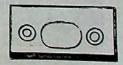


Fig. 178



is marine lamp & hardware cor

HATCH HOLD-DOWN CLAMPS

Pressure Cast Silicon Bronze - Polished Chromium Plated

An excellent item with many uses, on hatch covers, windshields, windows, bait and fish boxes, etc.



Each	Length Inches	Width Inches	Standard Package	Weight Ounces
\$7.85	3	1-1/2	5	5-1/2
Angle Mo	unting	Fig. 1113		
Each	Length Inches	Width	Standard Package	Weight
A7 0F				5-1/2
\$7.85	2-1/2	1-1/2	5	5-1/2



Fig. 1112




Fig 1108

ANTI-RATTLE DOOR OR HATCH FASTENER-Fig. 1108

Pressure Cast Silicon Bronze

Burnished Each \$6.25	Polished Each \$7.25	Chromium Plated Each \$8.25	Size Base Inches 2-3/4x1-3/4	Standard Package 5	Weight Ounces 4
Has 1/4 inc	ch hole in I	ever for padio	ock.		





Fig. 1216-B Without Spring



Fig. 1216 With Spring

SPRING TYPE DOOR BUTTON-Fig. 1216

Zamak Die Casting - Chromium Plated

Eliminates rattling doors. Phosphor bronze coil spring under knob holds button snugly against the plate. Nylon tips under button prevent marring of chrome surface. Drilled and countersunk for #6 screw.

	Each	Diameter Inches	Less Keeper Inches	Standard Package	Weight
Fig. 1216	\$1.70	1-11/16	1-3/16	10	1-1/2
Fig. 1216-B	1.65	1-11/16	1-3/16	10	1-1/2



Available in Skin Pack. See Skin Pack Section.



Fig. 1051

FLUSH RING CATCHES-Fig. 1051

Die Cast Zamak - Chromium Plated - Phosphor Bronze Spring

Each	Size Inches	Standard Package	Weight
\$3.25	1-3/4x1-3/8	10	1-1/2



FLUSH RING PULLS-Fig. 841

Die Cast Zamak - Chromium Plated

Each \$1.90 1-3/4x1-3/8 10

Weight 1

Available in Skin Pack. See Skin Pack Section.



FLUSH RING PULLS-Fig. 1103

Pressure Cast Silicon Bronze

Polished Each Burnished \$3.50 \$4.00

Chromium Plated Each \$4.50

Size Plate Inches 2-9/16x2

Standard Weight 3-1/2



Fig. 841



Fig 575



Fig. 1103

FLUSH HATCH LIFTING RING-Fig. 575

Safety Type - Pressure Cast Silicon Bronze

No recess to catch heels, chair or table legs, etc.

Burnished Polished Each Each \$3.50 \$4.00

Chromium Plated Each \$4.50

Size Plate Inches 2-5/8x2

Inside Ring Inches 1

Standard Package 5 3

Available in Skin Pack. See Skin Pack Section.

FLUSH HATCH LIFTING HANDLE-Fig. 1220

Zamak Die Casting - Chromium Plated

No large recess to catch chairs, heels, table legs, etc.

Each	Dimensions Plate Inches	Inside Handle Inches	Standard Package	Weight Ounces
\$2.50	3x2-1/4	1-7/8×1	5	3




Fig. 1220

HEAVY DUTY FLUSH HATCH LIFTING HANDLE-Fig. 776

Pressure Cast Silicon Bronze With Stainless Steel Pin

No.	Burnished Each	Polished Each	Chromium Plated Each	Dimensions Plate Inches	Inside Handle Inches
1	\$4.40	\$5.00	\$5.70	3 x2-1/4	1-7/8 ×1
2	5.90	6.70	7.60	3-3/4x2-3/4	2-3/16x1-3/16

-★-

Weight - No. 1, 3-1/2 Ozs. No. 2, 5-1/2 Ozs.

Standard Package, 5 Pieces.

Available in Skin Pack. See Skin Pack Section.



Fig. 776

HATCH SUPPORT HINGES-Fig. 762

Brass - Chromium Plated

Open Inches	Per Pair	Screw No.	Per Pair Ounces
10	\$12.00	8	10
12	12.35		12
14	12.70	8	14
	Open Inches 10 12	Opén Per Pair 10 \$12.00 12 12.35	10 \$12.00 8 12 12.35 8



HATCH ADJUSTERS-Fig. 797

Chromium Plated - Improved With Stop Teeth in Back of Slide.

Chromium Plated Each	Length Arm Inches	Length Adjust- ment Inches	Length Slide Inches	Weight Ounces
\$10.00	10	9-1/2	10-3/4	13




Fig. 797

PERKINS MARINE LAMP & HARDWARE GORE





SLIDING WINDOW HANDLE-Fig. 954

18-8 Stainless Steel — Polished — For 1/4 Inch Glass

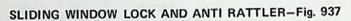
A useful handle made for easier operation of sliding windows.

Each	Length	Standard Package	Weight Ounces
\$1.30	3	10	M During

SLIDING WINDOW STOP-Fig. 935

Zamak Die Casting - Chromium Plated

Each	Mounting Plate Inches	Stopping Plate Inches	Standard Package	Weight Ounces
\$2.20	1-7/8×3/4	1-1/2×3/4	10	2



Zamak Die Casting - Chromium Plated - Bakelite Knob Plastic Tip

Each Inch	rall nes	Plate Inches	Screw	Standard Package	Weight
\$2.15 1-5	/8	1x5/8	1-1/8	10	1-1/4

Available in Skin Pack. See Skin Pack Section.

SLIDING WINDOW LOCK AND ANTI-RATTLER—Fig. 934

Zamak Die Casting — Chromium Plated — Bakelite Knob Plastic Tip

Each	Height Overall Inches	Dimensions Base Inches	*Length Screw Inches	Standard Package	Weight Ounces
\$1.80	1	2x5/8	1-1/8	10	1-1/4
*Betwee	en knob an	d tip.			



Fig. 937

s (5



Fig. 770



Fig. 934

Fig. 935

Fig. 719

SASH OR HATCH FASTENERS-Fig. 770

Pressure Cast Silicon Bronze - Stainless Steel Pin

Burnished Finish Each	Chromium Plated Each	Extreme Length Overall Inches	Width	Length Thread Inches	Standard Package	Weight Ounces
\$5.50	\$7.00	3-3/4	1-5/8	2-1/4	10	6

TABLE LEG FASTENERS-Fig. 719

Brass - For Fastening Table Leg To Deck

Burnished Each	Chromium Plated Each	Length Angle Inches	Width Angle Inches	Standard Package	Weight Ounces
\$3.15	\$4.75	1-3/8	1	10	3



erkins marine lamp & hardware corp,

DRAWER PULLS-Fig. 958

Pressed Brass

Polished Chromium Brass Plated Each Fach \$1.90 \$1.50

Width Overall Inches 3-7/16

Width Inside Inches 2-5/16

Standard

Package

10

Weight Ounces 1



Fig. 958



Fig. 925

DRAWER KNOBS-Fig. 925

Brass - Chromium Plated -For Drawers Up To 1-1/8" Thick

> Each \$1.30

Diameter Inches

Standard Package 10

Weight Ounces 1-1/2

FLUSH PULLS-Fig. 1110

Die Cast Zamak - Chromium Plated - For Drawers, Sash Or Sliding Doors

Each \$2.45

Dimensions Overall 3-11/16x1-11/16

Depth Inches 7/16

Standard Package 10

Weight Ounces 3

Inside recessed for finger grip as illustrated.





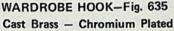
Fig. 1110

COAT AND HAT HOOKS-Figs. 959 & 975

Chromium Plated

Fig.	Each	Projection Inches	Width Base Inches	Standard Package	Weight Ounces
959 975	\$1.15 .60	2-1/4	1-3/16 1-3/16	10 10	1-3/4





Weight Standard Projection Inches Width Ounces Package Each 10 1-1/2 1-1/4 \$1.15 1-3/4

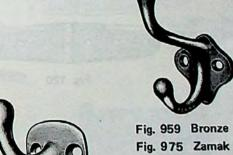
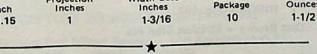


Fig. 635

WARDROBE HOOK-Fig. 1106 Cast Brass - Chromium Plated

Standard Weight Width Base Projection **Package** Inches Each Inches 10 \$1.15 1-3/16



UTILITY HOOK-Fig. 610

Cast Brass - Chromium Plated

Fach \$.90 Projection Inches 1-1/8

Width Base Inches 1-3/16

Standard Package 20

Weight Ounces



Fig. 610



Fig. 1106






Fig. 1293

BUTT HINGES-Fig. 1293

Zamak Die Castings - Chromium Plated Stainless Steel Removable Pin and Nylon Spacers -**Smooth Operation**

No.	Per Pair	Size Open Inches	Screw No.	Per Pair Ounces
1 2	\$2.40	1-1/2×1-1/2 2 ×1-1/2	8	2-1/2
3	2.50 2.70	2 x2	8	3 4-1/2
5	2.80 3.40	2-1/2×2 2-1/2×2-1/2	8	5 7-1/2
6	3 80	3 x3	10	1-112

Weight

Standard Package, 5 Pairs.

Available in Colors. See Acry-Color Section.




Fig. 952

BRONZE BUTT HINGES-Fig. 952

Pressure Cast Silicon Bronze - Very Strong Stainless Steel Removable Pin

No.	Smooth Bronze Finish Per Pair	Polished Chromium Plated Per Pair	Size Open Inches	For Screw No.	Weight Per Pair Ounces
1	\$3.60	\$4.75	1-1/2×1-1/4	8	2
2	3.75	4.90	1-1/2×1-1/2	8	2-1/2
3	4.20	5.70	2 x1-1/2	8	2-3/4
4	4.85	6.45	2 x2	8	4
5	5.40	6.95	2-1/2x2	8	5
6	6.20	7.95	2-1/2×2-1/2	8	6-3/4
7	7.95	9.80	3 x3	10	9-1/2

Standard Package, 5 Pairs.



Fig. 120

STRAP HINGES-Fig. 120

Pressure Cast Silicon Bronze - Stainless Steel Pin


No.	Burnished Per Pair	Chromium Plated Per Pair	Length Open Inches	Width At Pin Inches	Weight Per Pair Ounces
1	\$5.20	\$ 7.60	4	1-1/16	4
2	6.00	8.50	6	1-1/8	6
3	8.60	12.40	8	1-3/16	14
Stand	ard Package, 5	Pairs.			

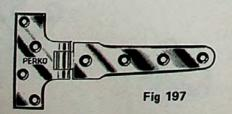
SHORTSIDE STRAP HINGES-Fig. 122

Pressure Cast Silicon Bronze - Stainless Steel Pin

Open Inches	Burnished Per Pair	Polished Bronze Per Pair	Chromium Plated Per Pair	Width Inches	Weight Per Pair Ounces
4-7/8	\$5.50	\$8.20	\$9.20	1-1/8	5

Screw Size No. 10 - Standard Package, 5 Pairs.





"T" HINGES-Fig. 197

Cast Bronze - Stainless Steel Pin

No.	Burnished Per Pair	Chromium Plated Per Pair	Length Open Inches	Width Overall Inches	Weight Per Pair Pounds
1	\$ 6.00	\$12.35	4	2-1/8	1/2
2	7.30	13.80	6	3	7/8
3	12.00	20.00	8	3-7/8	1-1/2

Standard Package, 5 Pairs.

PERKINS MARINE LAMP & DARDWARE CORP

CUDDY DOOR HINGES-Fig. 808

Zamak Die Castings — Chromium Plated — With Stainless Steel Pins

Per Pair	Length	Extreme	For	Weight
	Open	Width	Screw	Per Pair
	Inches	Inches	No.	Ounces
\$3.50	3	1-1/2	8	3-1/2

Standard Package, 5 Pairs.

Available in Colors. See Acry-Color Section.



Fig. 808



HEAVY DUTY CUDDY DOOR HINGES-Fig. 951-PC

Pressure Cast Silicon Bronze — 18-8 Stainless Steel Pin Great Strength — Fine Finish

No.	Length Open Inches	Burnished Per Pair	Chromium Plated Per Pair	Width	For Screw No.	Weight Per Pair Ounces
1	3	\$4.85	\$6.75	1-1/2	8	3-1/2
2	4	5.20	7.50	1-1/2	8	5-1/2

Standard Package, 5 Pairs. For 5 Inch Size See Fig. 951-SC.




Fig. 951-PC

HEAVY DUTY CABINET HINGES

Pressure Cast Silicon Bronze or Die Cast Zamak Surface Type – 18-8 Stainless Steel Pin

Fig.	No.	Length Open Inches	Burnished Per Pair	Chromium Plated Per Pair	Width Inches	For Screw No.	Weigh Per Pa Ounce	ir
987	1	2-1/4	\$4.75	\$6.60	1-1/2	8	3-1/2	2
987	2	2-3/4	4.90	6.90	1-1/2	8	4	
1213	ī	2-1/4		2.60	1-1/2	8	3 -	*

Dimension "A" - 9/16" Standard Package, 5 Pairs.



COLOR

COLOR

COLOR


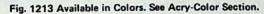


Fig. 987 - Bronze Fig.1213 - Zamak



*

HEAVY DUTY CABINET HINGES

Pressure Cast Silicon Bronze or Die Cast Zamak 3/8" Offset Type - 18-8 Stainless Steel Pin

Fig.	No.	Length Open Inches	Burnished Per Pair	Chromium Plated Per Pair	Width Inches	For Screw No.	Per	Pair nces
The second second				\$6.75	1-1/2	8	4	
988		2-1/4	\$4.85				-	
988	2	2-3/4	5.10	8.00	1-1/2	8	5	
1214	1	2-1/4		2.60	1-1/2	8	4	-

Dimension "A" - 11/16" Standard Package, 5 Pairs.

Fig. 1214 Available in Colors. See Acry-Color Section.



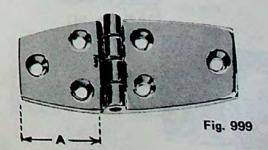
Fig. 988 - Bronze Fig.1214 - Zamak

HEAVY DUTY SHORTSIDE HINGES-Fig. 999

Pressure Cast Silicon Bronze - 18-8 Stainless Steel Pin

Length Open Inches	Burnished Per Pair	Chromium Plated Per Pair	Width Inches	For Screw No.	Weight Per Pair Ounces
3-1/2	\$4.90	\$7.10	1-1/2	8	5

Dimension "A" - 1-5/16" Standard Package, 5 Pairs.



PERKINS MARINE LAMP & HARDWARE CORP




Fig. 950 Stainless Steel Fig. 924 Brass

CUDDY DOOR HINGE-Fig. 950

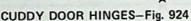
18-8 Stainless Steel - Polished - Stainless Steel Pin Thickness .075 Inches

A good sturdy hinge strong enough for all doors but lightweight for cupboard and closet doors.

Per Pair	Length Open Inches	Width	Diam. Pin Inches	Standard Package	Weight Per Pair Ounces
\$3.20	3	1-1/2	3/16	5 Pairs	3

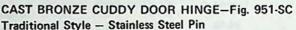
Available in Skin Pack. See Skin Pack Section.





Wrought Brass - Thickness .051 Inches - Stainless Steel Pin

Polished Brass Per Pair	Chromium Plated Per Pair	Length Open Inches	Extreme Width Inches	Standard Package	Weight Per Pair Ounces
\$2.40	\$2.75	3	1-1/2	10 Pairs	2-1/2



Burnished Per Pair	Chromium Plated Per Pair	Length Open Inches	Width	For Screw No.	Weight Per Pair Ounces
\$3.80	\$7.90	5	1-1/2	8	7
Standard Pag	ckage, 5 Pairs.				

BUTTERFLY HINGES-Fig. 1058

Other Sizes see Fig. 951-PC

Wrot	ught Brass	Plain Brass Per Pair		Polished Brass Per Pair		romium Plated er Pair	
	1	\$.75		\$1.00		\$1.85	
	2	1.10		1.30		2.60	
No.	Leng Ope Inch	n	Width at Pin Inches		Thickness Inches		Weight Per Pair Ounces
1	2-1	/4	3/4		.040		1/2
2	3		1-1/16	5	.045		1-1/2
Stand	ard Package	, 20 Pairs.					

FLAP HINGES-Fig. 929

Stainless Steel - Polished - Thickness .050 Inches

Per Pair	Open Inches	Extreme Width Inches	Standard Package	Per Pair Ounces
\$1.75	2-1/16	3/4	20 Pairs	1
		No. of the last of		

NEW

HEAVY DUTY CABINET HINGES - Fig. 941

Zamak Die Castings - Chromium Plated with Stainless Steel

Pin - Surface	lype	For	Weight
	Size Open	Screw	Per Pair
Per Pair	Inches	No.	Ounces
\$2.50	1-1/2×1-1/2	8	2-1/4

Dimension "A" - 1/2" Standard Package, 5 Pairs

NEW

HEAVY DUTY CABINET HINGES - Fig. 942

Zamak Die Castings - Chromium Plated With Stainless Steel


D: 0/0// 0			
Pin - 3/8" O	rrset Type	For	Weight
	Size Open	Screw	Per Pair
Per Pair	Inches	No.	Ounces
\$2.50	1-1/2×1-1/2	8	2-1/2

Dimension "A" - 9/16" Standard Package, 5 Pairs
















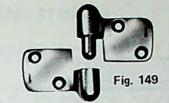


erkins marine lamp & hardware corp

"PULL-OUT" HINGE-Fig. 149 Cast Bronze

A useful and functional piece of hardware for use on motor

Plain Bronze Each	Chromium Plated Each	Length Inches	Width at Pin Inches	Standard Package	Weight
\$5.30	\$8.20	3-3/4	2	5	6-1/2



HATCH HINGES-Fig. 773

Cast Bronze

For use with flush hatch cover.

	Chromium		Width	Weight
Burnished	Plated	Length	Overall	Per Pair Pounds
Per Pair	Per Pair	Inches		100
\$13.20	\$24.90	3-1/8	2-5/8	1-5/8

Illustration shows one half pair.



Fig. 773

"SEMI-CONCEALED" HINGE-Fig. 271 Wrought Brass - Chromium Plated

For use on doors with 3/8" inset.

	Dimensions Overall	Standard	Weight Per Pair
Per Pair	Inches	Package	Ounces
\$2.25	2-3/4×2-1/8	10 Pairs	2-1/2

LADDER HINGES-Fig. 556

Cast Manganese Bronze - Chromium Plated

Per Pair	Length Open Inches	Width Inches	Standard Package	Per Pair Ounces
\$11.00	5-3/4	3/4	5 Pairs	8
		4		



SECURITY HINGED HASPS - Fig. 998

Pressure Cast Silicon Bronze 18-8 Stainless Steel Pin

No.	Plain Bronze Each	Polished Bronze Each	Chromium Plated Each	Length Closed Inches	Width	Weight Ounces
1	\$2.30	S3.45	\$3.80	2	1	2
2	2.65	3.80	4.30	3	179	3

Standard Package, 10.



SECURITY HINGED HASPS-Fig. 979

Wrought Brass - 14 B. & S. Gauge

A lightweight but strong hasp. Ideal for lockers, cupboards, chests, etc.

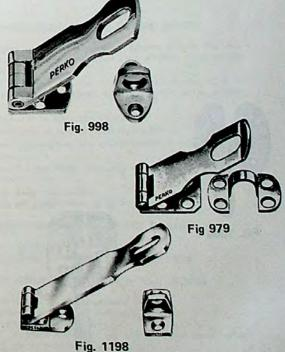
Polished Brass Each	Chromium Plated Each	Length Closed Inches	Width	Standard Package	Weight Ounces
\$1.65	\$2.15	2-7/8	1	10	1-1/4

SECURITY HINGED HASPS-Fig. 1198

Zamak Die Casting - Chromium Plated

	Each	Length Closed Inches	Width	Standard Package	Weight Ounces
No.				10	1-1/2
1	\$2.35	2		10	2-1/4
2	2.40	3	1	10	2-1/2
2	2 50	3-3/4		10	2-1/2

Available in Skin Pack. See Skin Pack Section.



PERKINS MARINE LAMP & HARDWARE GORP.



Brass, Chromium Plated — Fig. 211 Stainless Steel, Polished — Fig. 212



Brass, Chromium Plated — Fig. 243 Stainless Steel, Polished — Fig. 258



Fig. 1064



Fig 1063

CONTINUOUS OR PIANO HINGE-Figs. 211 & 212

For use on Hatch Covers, Locker Doors, Windshields, etc. Countersunk holes are two inches apart, center to center.

BRASS - FIG. 211

No.	Chromium Plated Each	Width Open Inches	Length Inches	Thickness Inches	For Screw No.	Weight Pounds
2	\$11.25	1-1/4	72	.040	5	1-1/2
4	11.25	1-1/2	72	.040	5	2
6	16.00	2	72	.045	6	2-1/2

Standard Package, 10 Pieces.

STAINLESS STEEL - FIG. 212 Type No. 304, 18-8, Polished

No.	Each	Width Open Inches	Length Inches	Thickness	For Screw No.	Weight Pounds
2	\$10.00	1-1/4	72	.040	6	1-1/3
4	11.80	1-1/2	72	.040	6	2

Standard Package, 10 Pieces.

FLAT HATCH TRIM-Figs. 243 & 258

For finishing around edges of hatch. Drilled and countersunk off center for No. 6 flat head screws.

BRASS- FIG. 243

No.	Plated Each	Width	Length	Thickness Inches	Standard Package	Weight Pounds
2	\$8.60	1-1/4	72	.040	10	1
4	9.75	1-1/2	72	.040	10	1-1/2

STAINLESS STEEL - FIG. 258 Type 304-18-8 - Polished

No.	Each	Width	Length	Thickness Inches	Standard Package	Weight Pounds
2	\$6.60	1-1/4	72	.040	10	1
4	7.15	1-1/2	72	.040	10	1-1/2

CABINET LATCHES-Fig. 1064

Cast Brass - Chromium Plated

With flush striking plate and brass pin, spring closing. Made either right or left hand.

Each	Length 'Overall Inches	Length Lever Inches	Standard Package	Weight Ounces
\$4.00	2-3/8	1-3/4	5	1-3/4

Specify right or left hand.

REFRIGERATOR FASTENERS-Fig. 1063

Cast Brass - Chromium Plated

Made either right or left hand with flush striking plate. Holds door without strain on the rivet. Has brass pin. Illustration shows left hand.

Each	Length Overall Inches	Size Lever Inches	Standard Package	Weight Ounces
\$7.00	4-11/16	3-9/16	5	6-1/2

Specify right or left hand.

PERKINS MARINE LAMP & HARDWARE CORP

CLOUD FORMATIONS AND SYMBOLS

- 1. Cirrus, (Ci.)—Detached clouds, delicate and fibrous looking, taking the form of feathers, generally of a white color, sometimes arranged in belts which cross a portion of the sky in great circles, and, by an effect of perspective, converging toward one or two opposite points of the horizon.
- 2. Cirro-Stratus, (Ci-S.)—A thin, whitish sheet, sometimes completely covering the sky and only giving it a whitish appearance, or at others presenting, more or less distinctly, a formation like a tangled web. This sheet often produces halos around the sun and moon.
- 3. Cirro-Cumulus, (Ci-Cu.)—Small globular masses or white flakes, having no shadows, or only very slight shadows, arranged in groups and often in lines.
- 4. Alto-Cumulus, (A-Cu.)—Rather large globular masses, white or grayish, partially shaded, arranged in groups or lines, and often so closely packed that their edges appear confused. The detached masses are generally larger and more compact at the center of the group; at the margin they form into finer flakes. They often spread themselves out in lines in one or two directions.
- 5. Alto-Stratus, (A-S.)—A thick sheet of gray or bluish color, showing a brilliant patch in the neighborhood of the sun or moon, and which, without causing halos, may give rise to coronae. This form goes through all the changes like the Cirro-Stratus, but its altitude is only half as great.
- 6. Strato-Cumulus, (S-Cu.)—Large globular masses or rolls of dark cloud, frequently covering the whole sky, especially in winter, and occasionally giving it a wavy appearance. The layer of Strato-Cumulus is not, as a rule, very thick, and patches of blue sky are often visible through the intervening spaces. All sorts of transitions between this form and the Alto-Cumulus are noticeable. It may be distinguished from Nimbus by its globular or rolled appearance and also because it does not bring rain.
- 7. Nimbus, (N.)—Rain clouds; a thick layer of dark clouds, without shape and with ragged edges, from which continued rain or snow generally falls. Through the openings of these clouds an upper layer of Cirro-Stratus or Alto-Stratus may almost invariably be seen. If the layer of Nimbus separates into shreds or if small loose clouds are visible floating at a low level underneath a large Nimbus, they may be described as Fracto-Nimbus (Fr.-N.), the "scud" of sailors.
- 8. Cumulus, (Cu.)—Woolpack clouds; thick clouds of which the upper surface is domeshaped and exhibits protuberances, while the base is horizontal. When these clouds are opposite the sun the surfaces usually presented to the observer have a greater brilliance than the margins of the protuberances. When the light falls aslant, they give deep shadows; when, on the contrary, the clouds are on the same side as the sun, they appear dark with bright edges. The true Cumulus has clear superior and inferior limits. It is often broken up by strong winds, and the detached portions undergo continual changes. These may be distinguished by the name of Fracto-Cumulus (Fr.-Cu.).
- 9. Cumulo-Nimbus, (Cu.-N.)—The thunder-cloud or shower-cloud; heavy masses of clouds rising in the form of mountains, turrets, or anvils, generally having a sheet or screen of fibrous appearance above, and a mass of clouds similar to Nimbus underneath. From the base there usually fall local showers of rain or of snow (occasionally hail or soft hail).
- 10. Stratus, (S.)—A horizontal sheet of lifted fog; when this sheet is broken up into irregular shreds by the wind or by the summits of mountains, it may be distinguished by the name of Fracto-Stratus (Fr.-S.).
 - 11. Fracto-Stratus, (Fr.-S.)--A horizontal sheet of lifted fog broken into irregular shreds by wind or the summits of mountains.
- 12. Fracto-Cumulus, (Fr.-Cu.)—Cumulus, when broken up by strong winds, undergo continued changes. These are distinguished by the name of Fracto-Cumulus (Fr.-Cu.).

RULES OF THE ROAD

A power boat gives way to a sail boat except when being

Power boats meeting head on pass portside to portside, unless signaled otherwise.

Any vessel being overtaken by another has the right of way.

Any vessel having right of way shall hold her course and speed, unless such action would cause a collision.

The danger zone is from dead ahead to two points abaft the starboard beam.

Any power boat having another in its danger zone shall give way to the other and shall, if necessary, alter course, slacken speed, stop or reverse.

A vessel (under 65 ft.) using both sail and power, acts as a power boat by day, but as a sail boat by night.

A sail boat running free gives way to the one close hauled.

A sail boat running free with the wind on the port, gives way to one running free with the wind on the starboard.

A sail boat close hauled with wind on the port, gives way to one close hauled with wind on the starboard.

When two sail boats are running alike, the one to the windward gives way.

WHISTLE SIGNALS FOR POWER BOATS

- A vessel's rights cannot be altered by whistle signals, the one which whistles first gains no rights over another, cross signals are unlawful.
- If the signal is correct for the circumstances, answer it, if it is not give the danger signal, stop, and come to an understanding.
- 1-Short blast-I wish to leave you on my port.
- 2-Short blasts-I wish to leave you on my starboard.
- 3-Short blasts-My engines are going astern. I am doing my best to stop.
- 4—Short blasts—Danger, stop, your signals are not clear or are not satisfactory to me.

4-Long blasts-Raise the bridge.

Whistle signals are never given to or by a sail boat.

FOG SIGNALS FOR POWER BOATS

1-Long blast-I am under way.

1-Long and 2 Short blasts-I am towing something.

FOR HORN SIGNALS FOR SAIL BOATS


- 1-Short blast-I am on the starboard tack.
- 2-Short blasts-I am on the port tack.
- 3-Short blasts-I am running free.
- 1-Long and 2 Short blasts-I am being towed (any vessel).
 Rapid bell-I am at anchor (any vessel).

152

perkins marine lamp & dardware corp.

RESERVED FOR NOTES AND NEW PRODUCTS TO COME

NOTES AND NEW PRODUCTS TO COME
The state of the s
And the control of th
The second secon
The state always for allegan patients are the state of th
mes multiple dependent and the second



FISHING EQUIPMENT





FOR SPORT FISHING BOATS

EBKINS MABINE LAMP & HARDWARE COR







TELESCOPIC FIBERGLASS OUTRIGGERS-Fig. 460

Hollow - Tapered - With Reinforced Joints

This sturdy model is impervious to heat, cold, moisture and sun. Base and tip are equipped with plugs.

No.	Per Pair	Diameter Base Inches	Overall Length Open Feet	Overall Length Closed Inches	Number of Sections	Weight Pounds
3	\$38.00	1-1/8	15	66	3	2-1/2
4	59.00	1-7/8	20	99	4	6-1/2

FIBERGLASS OUTRIGGER KITS - Figs. 476 and 477

Fig. 476 Kit Consists of 1 pr. Fig. 460 #3 poles - 2 Fig. 469 Clips - 1 Set Fig. 468-A Guides.

Fig. 477 Kit Consists of 1 pr. Fig. 471 #3 poles with Guides -2 Fig. 469 Clips.

> \$47.00 Per Kit Fig. 476 Fig. 477 53.00 Per Kit

NOTE- Due to design of shipping carton Figs. 476 and 477 are sold only in lots of 3 kits.

NEW

FIBERGLASS OUTRIGGERS WITH GUIDES - FIG. 471

Telescopic - Hollow - Tapered - With Reinforced Joints

Same Basic Design and Construction as Fig. 460 Except Furnished Complete With Attached Chromium Guides. Overall Overall


No.	Per Pair \$44.00	Diameter Base Inches 1-1/8	Length Open Feet 14-1/2	Length Closed Inches 67	Number of Sections 3	Weight Pounds 2-1/2
-----	------------------------	-------------------------------------	----------------------------------	----------------------------------	-------------------------------	---------------------------

OUTRIGGER TROLLING PIN OR CLIP-Fig. 469

High Impact Plastic - Orange Color - Stainless Steel Eyes and Spring - All Salt Water Resistant - High Visibility

Each	Dimensions	Standard	Weight	
	Inches	Package	Ounces	
\$1.50	3-1/2x1-1/2	10	2-1/4	

Available in Skin Pack. See Skin Pack Section.








Fig. 468

ADJUSTABLE TENSION TROLLING PIN-Fig. 454

High Impact Plastic - Orange Color - Stainless Steel Bolt, Washer and Spring - Chrome Plated - Brass Wing Nut

Each	Length Inches	Width	Standard Package	Weight Ounces
\$2.75	3-1/2	1-1/2	6	2-1/2

OUTRIGGER POLE LINE GUIDES-Fig. 468

White Nylon - Plastic Headless Set Screw

Set A — For No. 3 Outriggers, per set	. \$6.35
Consists of 2 each Nos. 1-2-3-4	
Set R - For No. 4 Outringers per set	\$7 25

Set B - For No. 4 Outrigg	gers, per set		. \$7.25
	2 each Nos.		
	I.D.	I.D.	4446

No.	Each	Ring Inches	Guide Inches	Weight Ounces
1	\$.70	9/16	1/2	1/4
2	.70	3/4	1/2	1/4
3	.95	1	1/2	1/4
4	.95	1-1/8	1/2	1/4
5	1.05	1-1/4	1/2	5/16
6	1.05	1-5/8	1/2	5/16
Standar	d Package, 6	Pieces.		



PERKINS MARINE LAMP & HARDWARE GORP,

OUTRIGGER POLE HOLDERS

BRONZE CHROMIUM PLATED

An Easy to Use Yet Effective
Outrigger Pole Holder. Use by Lifting
Holder and Turning For 3 Different
Positions — Vertical, Fishing, and
Lowered for Bridges.

SIDE MOUNT-Fig. 444

Fits Fig. 460 No. 3

	Spare	Spare	Inside Diameter	Dimensions	Weight
Complete	Plates	Holders	Tube	Plate	Per Pair
Per Pair	Each	Each	Inches	Inches	Pounds
\$58.75	\$17.50	\$12.00	1-1/8	5×2-1/2	5-3/4

DECK MOUNT-Fig. 451

No. 1 Fits Fig. 460 No. 3 No. 2 Fits Fig. 460 No. 4

No.	Complete Per Pair	Spare Plates Each	Spare Holders Each	Inside Diameter Tube Inches	Dimensions Plate Inches	Weight Per Pair Pounds
1	\$ 53.50	\$14.50	\$12.00	1-1/8	5x2-1/2	5-1/2
2	132.50	33.50	32.75	1-7/8	8x4-1/2	20

A pair consists of 2 plates and 2 holders. Spare "Holders Only" Specify Port or Starboard.

IMPROVED

HEAVY DUTY OUTRIGGER POLE HOLDERS-Fig. 445

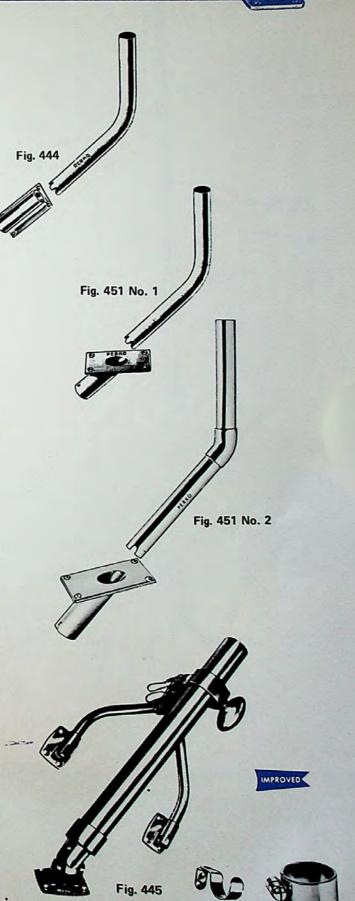
Heavy Brass Tubing — Cast Bronze Fittings — All Chromium Plated

The sliding clamp and large strong knob provide quick adjustment of angle for fishing, cruising or passing under bridges, a folding hook is supplied for supporting the holder when in down position.

		Diameter Outrigger	Length Outrigger	Weight
	Per	Tube	Tube	Per Pair
No.	Pair	Inches	Inches	Pounds
1	\$225.50	1-7/8	18-1/2	18-1/2
2	242.00	1-7/8	33-1/2	22

NOTE: Furnished complete with Stop Collar for Outrigger Tube, Per Illustration.

No. 1 will support poles about 20 feet long, i.e. Fig. 460 No. 4 No. 2 for poles about 25 or more feet long.



PERKINS MARINE LAMP & HARDWARE CORP.



18-8 SS — Polished

Complete with Vinyl Liner and Cross Bar for butt of pole. Also a heavy under-flange gasket.

STAINLESS STEEL FISHING ROD HOLDERS-Fig. 452

No.	Each	Inside Diameter Inches	Length Overall Inches	Flange Dimensions Inches	Weight Pounds
1	\$10.25	1-5/8	9	4-1/8x3-3/8	1

FISHING ROD HOLDERS — Figs. 448 and 1205

For Mounting in Covering Board or Catwalk. Has White Polyvinyl Liner.

Cast Bronze - Chromium Plated - Fig. 448

No.	Chromium Plated Each	Inside Diameter Inches	Length Overall Inches	Flange Dimensions Inches	Weight Pounds
1	\$15.00	1-5/8	9	4 x 3-1/8	1-1/2
3	19.50	1-3/4	11	5-1/8× 4	2-1/4

Zamac Die Casting - Acry-Color Finish - Fig. 1205

		-	Inside Diameter	Length Overall	Flange Dimensions
	Each	Color	Inches	Inches	Inches
1205 BK	\$5.75	Black	1-5/8	9	4 x 3-1/8
1205 WH	5.75	White	1-5/8	9	4 x 3-1/8

Weight Pounds - 1-1/2



FISHING ROD HOLDERS-Fig. 449

Heavy Brass Tubing — Manganese Bronze Castings Chromium Plated — With White Vinyl Lip

Adaptable to any desired part of the boat, this holder is easily removed when not in use, leaving no projecting hardware.

Complete Each \$24.00	Spare Mounting Brackets Each \$5.35	Inside Diameter Holder Inches 1-3/4	Dimensions Mounting Bracket Inches 4x3-3/4	Weight Complete Pounds 2
4		+_		




Fig. 475

ADJUSTABLE FISHING ROD HOLDERS-Fig. 475

Heavy Brass Tubing - Manganese Bronze Castings - With White Vinyl Lip.

May be adjusted quickly to any desired angle or position vertically and horizontally. Locked by large thumb bolt illustrated.

\$25.00	\$42.50	1-3/4	9-1/2	3-5/8×2-1/4	3-3/4
Plain Finish Each	Chromium Plated Each	Diam. Socket Inches	Length Socket Inches	Dimensions Base Inches	Weight Pounds

erkins marine lamp & hardware corp

FISHING ROD HOLDERS-Fig. 1100

Brass - Chromium Plated - With White Vinyl Lip

Complete Each	Brackets Only Per Pair	Inside Diam. Inches	Length Overall Inches	Width Bracket Inches	Weight Oz.
\$7.40	\$2.65	1-3/4	9	3	16

VINYL FISHING ROD HOLDERS-Fig. 1104

With Chromium Plated Brass Brackets

Each	Length Overall Inches	Inside Diameter Inches	Outside Diameter Inches	Width Bracket Inches	Weight
\$4.55	9	1-3/4	2	3-1/4	12

Spare Brackets, \$2.65 Per Pair

HEAVY DUTY FISHING ROD HOLDERS-Fig. 1107

Brass Tube - Cast Bronze Brackets - Chromium Plated

Overall	Diameter Inches	Mounting Bracket	Weight Pounds	
10-1/2	1-7/8	4-5/16	2-1/2	
	Overall	Overall Diameter Inches	Overall Diameter Mounting Inches Inches Bracket	

Supplied complete with gray polyvinyl liner, full length.

FISHING ROD RACKS-Figs. 591 and 592

18-8 Stainless Steel - Rods Protected by Rubber Inserts in

Made to hold 4 rods. Fig. 592 is flexible to fit curve of bulkhead. Space behind is useful to store charts, rules, protractors, etc.

Fig.	Per Pair	Length Overall Inches	Per Pair Ounces
591	\$10.00	12	5
592	11.35	15	6

RUBBER LINERS FOR FISHING ROD HOLDERS-Fig. 648

Each	Length Inches	Outside Diameter Inches	Inside Diameter Inches	Weight Ounces
\$4.00	9	1-3/4 to 2	1-1/2 to 1-3/4	6-1/2

POLYVINYL LIPS AND LINERS FOR FISHING ROD HOLDERS

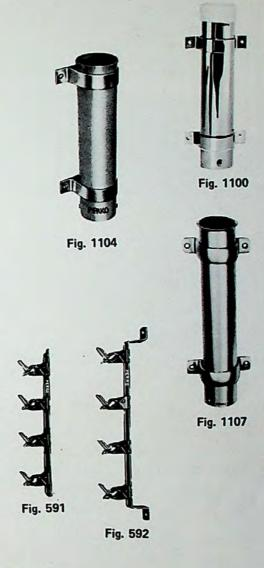
Fig.	Size No.	Each	Inside Diameter Inches	Outside Diameter Inches	Length Inches	Weight Ounces
483		\$.95	1-3/4	2-1/4	1	1/2
484		2.15	1-7/8	2-1/8	11-1/2	10
487	0	1.55	1-5/8	1-7/8	8-1/4	4-1/2
487	1	1.55	1-5/8	1-7/8	8-1/8	5-1/2
487	3	2.15	1-3/4	2-3/32	10-1/2	8


Fig. 483 fits Figs. 449, 475 and 1100 Fig. 484 fits Fig. 1107 Fig. 487 No. 0 fits Fig. 452 Fig. 487 No. 1 fits Fig. 448 No. 1 Fig. 487 No. 3 fits Fig. 448 No. 3

SOLID BASE CLEATS-Fig. 544-A

Cast Bronze - For Outrigger Line

Length Inches	Polished Bronze Each	Chromium Plated Each	For Screw No.	Packed Per Box	Weight Ounces
3 4	\$2.65 3.15	\$2.80 3.45	8	10 10	2-1/2 4







White

White

Gray

Fig. 544-A



THE USAGE OF OUTRIGGERS

by "Hank" Gartner

Outriggers for sport fishing boats were devised some time ago when it was observed that many members of the billfish family would strike sharply at a trolled bait, literally destroying it, then proceed on their way without getting hooked. With the use of outriggers, the fishing line after leaving the rod tip leads to the "trolling pin" in its raised position.

The line after leaving the pin proceeds aft to the proper position in the wake of the boat that the captain deems best to give the proper trolling action to the bait being trolled whether it be mullet, balao, squid, line bait, etc.

Using outriggers, the fish after striking vigorously at the trolled bait releases the line from the pin permitting a slack loop of line, which in turn lets the struck bait lie motionless in the water.

In theory, the fish believing his prey stunned, grabs the bait and attempts to make off with it. When the fish runs out of the slack loop of line and is brought up by that taut line, theoretically he should be hooked.

Outriggers with their "trolling pin," lead lines and guides should be installed on the boat as indicated in the accompanying diagrams (See center spread). Modifications may be necessary to accommodate each individual owner's boat. It is recommended to have the top guide (Perko Fig. #468) a few inches down from the extreme tip of the pole, this precludes the possibility of the pin wrapping around and tangling on the pole.


Should the owner wish to install dual pins they should be approximately 3' apart on the same lead line.

Outrigger poles (Perko Fig. #460, #3 & #4) should be parallel when in their vertical position. To accomplish this, it may be necessary to build up the deck under the bases of the outrigger pole holders with small teak wedges or fiberglass putty.

The small cleats (Perko Fig. #544-A-3") should be secured aft of the outrigger base, thus keeping the "trolling pin" line clear of the outrigger pole and the return line.

PERKINS MARINE LAMP & HARDWARE GORP.

16490 NORTHWEST 13TH AVENUE . P.O. BOX D . MIAMI, FLORIDA 33164



SKIN-PACKED ITEMS



PERKINS MARINE LAMP & HARDWARE CORPORATION 16490 NORTHWEST 13th AVENUE P.O. BOX D, MIAMI, FLORIDA 33164

COPYRIGHT 1970 IN U.S. AND CANADA BY PERKINS MARINE LAMP AND HARDWARE CORP.

erking marine lamp & hardware corp





Fig. 1218 SP





Fig. 1146 SP

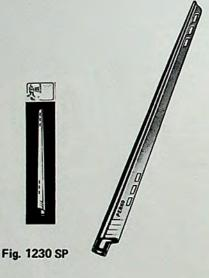






Fig. 217 SP







Fig. 34 SP



Fig. 36 SP

"RANGER" COMBINATION BOW LIGHT-Fig. 1218 SP

Zamak Die Casting - Chromium Plated - Red and Green Fresnel Lenses - Rebulbing Feature - Double Contact Electric Socket - With 12 Volt, 6 C.P. Bulb

Size Base Inches Staff Socket Inches Weight Per Package Pounds Height **Height** Inches Lens Each \$8.15 3-1/2 6-1/4x3-7/8 2-1/2 3/4

Dealer Package 3 pieces.

"LITTLE JOE" COMBINATION BOW LIGHT-Fig. 1146 SP Zamak Die Casting - Chromium Plated - With 12 Volt, 2 C.P. Bulb

Weight Per Package Pounds Height Lens Height Base Each Inches Inches \$6,35 2-1/4 1-3/4 4-1/2×2-3/8 1-7/8 1/2

Dealer Package 3 pieces.

FLAG STAFF-Fig. 1230 SP

Ultra Modern Dynaform Taper Design - Zamak Die Cast -**Chromium Plated**

Neoprene Rubber "O" Ring in base for holding in Flag Pole socket.

> Weight Per Package Pounds Length Diameter Inches Each Inches \$4.00 14 3/4 3-3/4 Dealer Package 6 pieces.

ELECTRIC CABIN FIXTURE-Fig. 217 SP MEDIUM SCREW SOCKET

Zamak Die Casting - Chromium Plated

Size Base Inches Projection Less Lamp Inches Weight Per Package Pounds Each \$3.45 2-1/2×2-1/4 2-1/2 3-1/2 Dealer Package 6 pieces.

MARINE SHIELDS FOR FIXTURES-

Figs. 33 SP, 34 SP, 36 SP

The latest nautical designs - Suitable for hanging and upright bulb

> Weight Per Package Pounds Painted Each Width 4-1/2 \$3.10 4-5/8

> > Dealer Package 6 pieces.



erkins marine lamp & hardware corp

SAFETY MAIN SWITCH-Fig. 85-A SP

Red Lexan Plastic Housing - Vapor Tight - Bakelite Control Knob - Copper Contacts - Brass Terminals - Stainless Steel Spring.

For Use With Alternators or Generators.

Rated at 210 amperes continuous, 315 amperes intermittent. (6, 12, and 32 volts)

Supplied for flush mounting with battery cable through bulkhead.

Tested and accepted for labeling and listing by the Yacht Safety Bureau, Inc.

For 2 or more batteries.

Each \$17.35 Diameter

Depth 1-3/4

Weight Per Package Pounds

Diam. Weight Knob Per Package Inches Pounds

3

3/4

Dealer Package 3 pieces.



Length Overall Inches For Wood Thickness Chromium Diam. Plated Each Neck Inches Inches No. 3/8 \$2.25 1

Dealer Package 12 pieces.

MOMENTARY STARTER SWITCH OR DASHBOARD HORN BUTTON-Fig. 255 SP

All Brass - Push Button Type - 2 Point, 2 Terminal Spring Action - Chromium Plated Button - 20 Amp.

No.

Each \$3.00 Diameter Neck Inches 5/8

For Wood Thickness Inches

3

Weight Per Package Pounds

Dealer Package 6 pieces.

IGNITION LOCK SWITCH-Fig. 316 SP Brass - Face Plate Chromium Plated - 2 Terminal - 2 Keys - 30 Amp.

No.

Fach \$4.00 Diameter Neck 3/4

Length Neck Inches

Weight Per Package Pounds 2

Dealer Package 6 pieces.


1 . 0




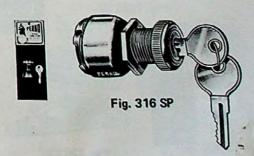




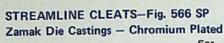
Fig. 85-A SP







PERKINS MARINE LAMP & DARDWARE CORP.











Fig. 1188 SP

YACHT CLEATS-Fig. 1188 SP Zamak Die Castings - Chromium Plated

Length Inches	Each	Width Base Inches	Weight Per Package Pounds	Dealer Package
4	\$2.75	1-5/8	2-1/2	6 Pcs.
6	3.20	1-3/4	4	6 Pcs.



MODERN DESIGN CLEATS-Fig. 1250 SP Zamak Die Castings - Chromium Plated

Length Inches	Per Pair	Size Base Inches	For Diam. Rope Inches	Weight Per Package Pounds	Dealer Package
3	\$2.75	1-1/2×1-1/4	3/8	2-1/2	6 Prs.
4-1/2	\$2.15	1-7/8x1-1/2	1/2	3	6 Pcs.
6	3.10	2-1/4×2-1/8	3/4	5	6 Pcs.



Fig. 544A SP



SOLID BASE CLEAT—Fig. 544A SP Cast Bronze — Chromium Plated

Length Inches	Each	For Screw No.	Weight Per Package Pounds
4	\$3.90	10	2-1/2
	Dealer Pack	age 6 pieces.	





SKENE BOW CHOCKS—Fig. 1223 SP
Zamak Die Casting — Chromium Plated
For

Per Pair	Length Overall Inches	Width Base Inches	Diam. Rope Inches	Weight Per Package Pounds	Dealer Package
\$1.95	3-1/2	7/8	1/2	4-1/2	12 Prs.





Fig. 1253 SP

MODERN DESIGN BOW CHOCKS-Fig. 1253 SP Zamak Die Castings - Chromium Plated

Per Overall Ba	se Rope hes Inches	Weight Per Package Pounds -3-1/2	Dealer Package 6 Prs.
----------------	-----------------------	---	-----------------------------



PERKINS MARINE LAMP & HARDWARE CORF

Weight Per Package Pounds

4

BOW CHOCKS-Fig. 546 SP Cast Bronze - Chromium Plated

For Length 4 \$7.40 10

Dealer Package 6 pair.





Fig. 546 SP

STERN CHOCK-Fig. 119 SP Cast Bronze - Chromium Plated

Weight Per Package Pounds For Length Each 2-1/2 8 \$5.95 4

Dealer Package 6 pieces.



Fig. 119 SP



TRANSOM DRAIN PLUGS-Fig. 414 SP For Outboard Boats - Plain Brass - With Safety Chain

To tighten plug, raise handle to position illustrated. Remove plug while boat is in motion and water will drain out. Install in lowest part of transom. Watertight when closed.

Length Overall Inches Length Tube Inches Diam. No. Each Pounds 1 \$2.70 2-1/2 4 2

Dealer Package 12 pieces.



Fig. 414 SP



CLAM SHELL VENTILATOR-Fig. 339 SP Brass - Chromium Plated

Beautifully styled to enhance the appearance of any boat.

Bored and countersunk for No. 6 screw.

Height Opening Inches Base Dimensions Inches Width Opening Inches Each Pounds \$4.40 2-1/2 1-5/8 4x3-3/4

Dealer Package 6 pieces.





Fig. 339 SP

MIDGET CLAM SHELL VENTILATOR-Fig. 315 SP 18-8 Stainless Steel - Polished

Here's a streamlined, midget ventilator with many uses including shielding gas tank vents.

Base Dimensions Inches Weight Per Package Pounds Height Opening Inches Each No. \$1.15 2 x 2 9/16 1-1/2 2

Dealer Package 12 pieces.



Fig. 315 SP



LOCKER VENTILATORS-Fig. 330 SP 18-8 Stainless Steel - Polished

For Screw No. Each No. \$1.30 3-1/4

1-1/2

Dealer Package 12 pieces.

6





Fig. 330 SP

PERKINS MARINE LAMP & HARDWARE CORP.





Fig. 1235 SP

Fig. 237 SP





Fig. 775-SP




Fig. 1225 SP

BOW EYES-Fig. 1232 SP

Die Cast Zamak Eye - Chromium Plated - Forged Steel Shank, Nut and Washer

No.	Each	Length Shank Inches	Length Thread Inches	Diameter Shank Inches	Inside Eye Inches	Weight Per Package Pounds
1	\$2.40	3	2-1/2	3/8	1	4
		Deal	er Packag	e 6 pieces.		

BOW EYES-Fig. 1235 SP

Die Cast Zamak Eye — Chromium Plated — Forged Steel Shanks, Nut and Washer — Shanks Are One Continuous "U" Bolt Cast Inside Eye

No.	Each	Length Shank Inches	Length Thread Inches	Diameter Shank Inches	Inside Eye Inches	Weight Per Package Pounds
1	\$2.55	3	2-3/4	5/16	1	4-1/4
		Deal	er Packag	e 6 pieces.		

BOW EYES-Fig. 237 SP 18-8 Stainless Steel - Polished

No.	Each	Length Shank Inches	Diameter Metal Inches	Length Thread Inches	Inside Eye Inches	Weight Per Package Pounds
1	\$3.30	3	5/16	2-1/16	1	2
		Deal	er Package	6 pieces.		

ROUND GRIP TRANSOM HANDLE—Fig. 1231 SP Zamak Die Casting — Chromium Plated

Per Pair	Length Overall Inches	Length Inside Inches	Height Inside Inches	For Screw No.	Weight Per Package Pounds
\$3.45	6	3-1/2	1-5/16	10	6-3/4
		ealer Pack	age 6 pairs.		

TRANSOM HANDLES-Fig. 775 SP Silicon Bronze — Chromium Plated

No.	Per Pair	Length Overall Inches	Length Inside Inches	Weight Per Package Pounds
2	\$8.00	5-3/4	3-3/4	4

Dealer Package 6 pairs.

STEP PLATES—Fig. 1225 SP Zamak Die Casting — Chromium Plated — With White Moulded Rubber Step Pads

No.	Complete Per Pair	Overall Dimensions Inches	For Screw No.	Weight Per Package Pounds
0	\$4.35	8-3/8×2-1/4	6	3
1	5.25	8-3/4x3-1/4	6	4-3/4
	De	aler Package 3 pa	irs.	



PERKINS MARINE LAMP & HARDWARE CORP.

SWIVEL EYE PULLEYS-Fig. 565 SP

All 18-8 Stainless Steel except the sheave which is white nylon.

Complete Overall Overall Inches Over

Dealer Package 12 pairs.

SNAP HOOK PULLEYS-Fig. 634 SP

All 18-8 Stainless Steel except the sheave which is white nylon.

Dealer Package 12 pairs.

TILLER ROPE TIGHTENERS-Fig. 732 SP

Cadmium Length Com-Weight Per Package Stainless Steel Per Pair Normal Outside Plated Steel Per Pair Length pressed Inches Pounds \$1.25 \$2.40 5 4 1-1/16 5-1/2 Dealer Package 12 pairs.

TILLER ROPE CLAMPS—Fig. 1226 SP Zamak Die Castings — Chromium Plated

Per Rope Diam. Length Inches Inches Pounds
\$1.20 3/16 1-1/4 11/16 2-1/2

Dealer Package 12 pairs.

TRANSOM PLATES-Fig. 1224 SP Zamak Die Castings - Chromium Plated

No. Per Overall Diameter Per Package
1 \$1.90 \$3-1/2 \$1-7/8 \$3-1/4

Dealer Package 12 pairs.

FENDER HOOKS-Fig. 1246 SP Zamak Die Casting - Chromium Plated

Per Diameter Plate Screw Per Package Pounds

\$1.65 3/8 1-3/4x1-1/4 6 2-3/4

Dealer Package 12 pairs.

FENDER LOCK-Fig. 1299 SP Zamak Die Casting - Chromium Plated

Attach and detach fenders instantly, eye is permanently fastened to fender line, it quickly engages the deck flange and stays there until its job is done.

Dealer Package 12 pairs.





Fig. 565 SP





Fig. 634 SP



Fig. 732 SP







Fig. 1226 SP



Fig. 1224 SP








Fig. 1246 SP



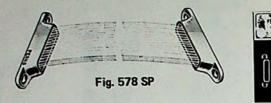


Fig. 1299 SP

168

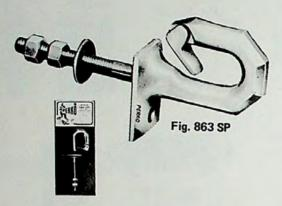
PERKINS MARINE LAMP & HARDWARE CORP.





BOAT COVER SOCKETS-Fig. 578 SP Zamak Die Casting - Chromium Plated

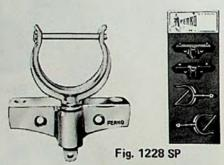
Per Pair	Length Overall Inches	Size Opening Inches	Width Overall Inches	Weight Per Package Pounds	Dealer Package
\$1.30	3-1/4	1-7/8×7/16	5/8	3	12 Prs.



WATER SKI TOWING HOOK - Fig. 863 SP

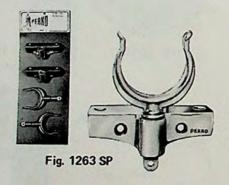
For Mounting Through Transom — Zamak Hook — Steel Bolt — All Chromium Plated

Each	Length Overall Inches	Diameter Bolt Inches	Length Bolt Inches	Length Thread Inches	Weight Per Package Pounds
\$3.75	6	5/16	3-1/4	2-1/2	3-3/4
		Dealer Pack	na 6 niere	•	




NORTH RIVER ROWLOCKS-Fig. 1228 SP Zamak Die Casting – With Delrin Bearing in Socket Between Horns, 1-3/4 Inches

	Complete Per Pair	Dealer Package	Per Package Pounds
Chromium Plated	\$6.25	6 Prs.	8-1/2



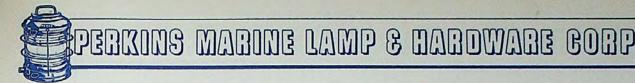
RIBBED SIDE PLATE ROWLOCKS—Fig. 1263 SP Zamak Die Castings — With Delrin Bearing in Socket Between Horns, 1-3/4 Inches

	Complete Per Pair	Dealer Package	Per Package Pounds
Chromium Plated	\$6.00	6 Prs.	8



ROUND ROWLOCKS
WITH FANCY SOCKET-Fig. 1268 SP
Zamak Die Castings - Delrin Bearing in Socket - Inside
Diameter Horns, 2 Inches

Diameter Horns, 2	mones		
	Complete Per Pair	Dealer Package	Weight Per Package Pounds
Chromium Plated	\$6.15	6 Prs.	8-3/4



VINYL FISHING POLE HOLDER-Fig. 1104 SP With Brass Chromium Plated Brackets

Length Overall Inches 9 \$5.25

Inside Diameter Inches 1-3/4

Outside Dlameter Inches

Weight Per Package Pounds Width Bracket Inches 3-1/4 6

Dealer Package 6 pieces.





Fig. 1104-SP



OUTRIGGER TROLLING PIN OR CLIP-Fig. 469 SP High Impact Plastic - Orange Color - Stainless Steel Eyes and Spring - All Salt Water Resistant - High Visibility

> Per Pair \$3.60

Dimensions 3-1/2×1-1/2 Pounds

Dealer Package 6 pairs.





DECK PLATE KEY-Fig. 827 SP

Stainless Steel

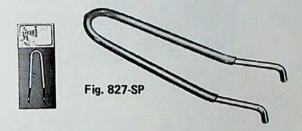
Will fit various sizes of deck plates up to 3 inches.

Each \$1.75 Length Overall Inches 5-3/4

Diameter Metal Inches 3/16

Weight Per Package Pounds 1-1/2

Dealer Package 6 pieces.



WIND PENNANTS-Fig. 435 SP.

Adjustable Counterbalance - Aluminum Pennant - Brass Standard - Red Anodized Finish

Pennant swings and has an adjustable counterbalance should the weight of the pennant change from the application of paint or attachments of any kind.

Perfect balance makes this pennant instantly responsive to the lightest of winds.

For Mast 1 inch Diam. at Top, 5/16" Hole

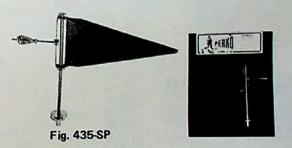
Each \$6.35

Size of Pennant Inches 6-1/2x3

Height Overall Inches 6-1/2

Weight Per Package Pounds 3

Dealer Package 6 pieces.



TRIPLEX MOTOR BOAT WHISTLE-Fig. 167 SP **Plastic**

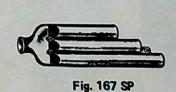
> Each \$.90

Length Overall Inches

Width Overall Inches 1-3/4

Weight Per Package Pounds 1-1/2

Dealer Package 12 pieces.







ERKINS MARINE LAMP & HARDWARE CORP

No.

HEAVY DUTY





Fig. 776 SP



FLUSH HATCH LIFTING HANDLE-Fig. 776 SP

Dimensions Plate

3x2-1/4

Dealer Package 6 pieces.

Silicon Bronze - Chromium Plated

Each

\$6.30



No recess to catch heels, chair or table legs, etc.

Each \$4.95 2x2-5/8

Inside Ring Inches 1

Weight Per Package Pounds 1-1/2

Inside Handle Inches

1-3/4x1

Weight Per Package Pounds

1-1/4

Dealer Package 12 pieces.





Fig. 575 SP





Fig. 841 SP

FLUSH RING PULLS-Fig. 841 SP Die Cast Zamak - Chromium Plated

\$2.30 1-3/4x1-3/8 Weight r Package Pounds

Dealer Package 12 pieces.

Size Plate Inches






Fig. 1102 SP

CUPBOARD CATCHES -Fig. 1102 SP Die Cast Zamak - Chromium Plated

Each \$4.80

Without Strike Inches 1-3/8x1-7/16 Weight Per Package Pounds

Supplied complete with flush and 3/8 inch offset strike. Dealer Package 6 pieces.







Fig. 1101 SP

CUPBOARD BOLT-Fig. 1101 SP Die Cast Zamak - Chromium Plated

Each \$3.10

Without Strike Inches 1-1/2×1-1/2

Pounds 1-1/4

Dealer Package 6 pieces.



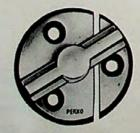


Fig. 1216 SP

SPRING TYPE DOOR BUTTON-Fig. 1216 SP Zamak Die Casting - Chromium Plated

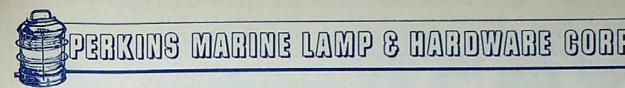
Eliminates rattling doors. Phosphor bronze coil spring under knob holds button snugly against the plate. Nylon tips under button prevent marring of chrome surface. Drilled and countersunk for #6 screw.

Each \$2.10 Plate Diameter Inches 1-11/16

Width Less Keeper Liches 1-3/16

1-3/4

Dealer Package 12 pieces.



CABIN DOOR HOOKS-Fig. 1199 SP Zamak Die Castings - Chromium Plated

> Fach \$1.60

Length Hook Inches

Weight Per Package Pounds 2

1-3/4 Dealer Package 12 pieces.







SECURITY HINGED HASPS-Fig. 1198 SP Zamak Die Casting - Chromium Plated

> Length Closed Inches Fach \$2.80 3

Width 1

Weight Per Package Pounds 2-1/2

Dealer Package 12 pieces.





ELBOW CATCHES-Fig. 1056 SP Zamak Die Casting - Chromium Plated

Each

\$2.25

Size Base Inches 1-1/8×9/16 Weight Per Package Pounds

Dealer Package 12 pieces.






Fig. 1056-SP

"POLYDEL" DOOR CATCHES-Fig. 559 SP

Grey Delrin Ball Stud - Polyethylene Catch - Holds Door Firmly in Place Against Vibration and Motion

\$1.05

Size 1-1/8x3/8

Catch Size Inches 1-3/8×7/8 Weight Per Package Pounds

Dealer Package 25 pairs.







Fig. 559-SP

CUDDY DOOR HINGE-Fig. 950 SP

18-8 Stainless Steel - Polished - Stainless Steel Pin -Thickness .075 Inches

A good sturdy hinge strong enough for all doors but lightweight for cupboard and closet doors.

Per Pair \$3.90 Length Open Inches 3

Width Inches 1-1/2

Diam. Pin Inches 3/16

Weight Per Package Pounds 2

Dealer Package 12 pairs.



Fig. 950-SP





Fig. 937-SP

SLIDING WINDOW LOCK AND ANTI RATTLER-Fig. 937 SP Zamak Die Casting - Chromium Plated - Bakelite Knob -Plastic Tip

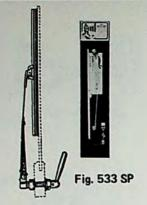
\$4.65

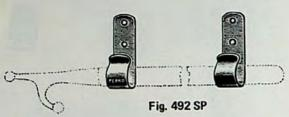
Height Overall Inches

Mounting Plate 1 x 5/8

Length Screw 1-1/8 Dealer Package 6 pairs.

2







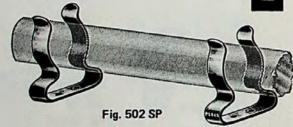






Fig. 1289 SP



HAND WINDSHIELD WIPERS-Fig. 533 SP

The arm is extensible from 9 to 12 inches, spring tension is adjustable for best wiping pressure.

No. 1 Each	Length Overall Inches	Diam. Shaft Inches	Length Handle Inches	Weight Per Package Pounds
\$9.00	15 to 18	3/8	2-3/8	2

For thickness of wood up to 1-1/8 inches.

Dealer Package 3 pieces.

BOAT HOOK HOLDERS-Fig. 492 SP 18-8 Stainless Steel - Polished

Will accommodate poles up to 1-1/2 inch in diameter, and hold them firmly in place.

Per Pair	Length Inches	Width	Screw No.	Per Package Pounds
\$1.80	3-1/2	1	6	3
	Dealer	Package 12	pairs.	

"HOLDALL" SPRING CLAMPS-Fig. 502 SP

18-8 Stainless Steel - Polished

Excellent for stowing fishing rods, boat hooks, oars, swab, broom, flashlight, flagstaff, pump, etc.

No.	Per Pair	Adjust- ability Inches	Length From Wall Inches	Width of Metal Inches	For Screw No.	Weight Per Package Pounds
1	\$1.35	5/8 to 1-1/4	1-1/2	1/2	6	3
		Dealer Pa	ckage 12	pairs.		

SWIVEL EYE SNAP-Fig. 1289 SP

Zamak Die Castings - Chromium Plated

Has an interlocking device on tongue and hook, adding considerable strength.


Each	Inside Diam. Eye Inches	Extreme Length Inches	Weight Per Package Pounds	Dealer Package
\$1.55	5/8	3	2-1/2	12 Pcs.

SAFETY MOORING HOOKS-Fig. 606 SP Drop Forged Steel - Stainless Steel Spring

These hooks, although light in design, have exceptional strength.

Sucin	jui.	I.D.	Length	Throat	Weight
No.	Galvanized Each	of Eye Inches	Overall Inches	Opening	Per Package Pounds
1	\$1.55	3/4	4	3/4	2-1/2
	D	ealer Packa	ge 12 piec	es.	

PERKINS MARINE LAMP & HARDWARE CORP.



ACRY COLOR

BOAT EQUIPMENT



MANUFACTURED BY

PERKINS MARINE LAMP & HDWE CORP

16490 N.W. 13th AVE. P.O. BOX D. MIAMI FLA. 33164

COPYRIGHT 1970 IN U.S. AND CANADA BY PERKINS-MARINE LAMP AND HARDWARE CORP.




Fig. 1215 BK — Black Fig. 1215 BR — Royal Bronze Fig. 1215 GD — Gold



Fig. 1230 BK — Black Fig. 1230 BR — Royal Bronze Fig. 1230 GD — Gold



Fig. 1233 BK — Black Fig. 1233 BR — Royal Bronze Fig. 1233 GD — Gold

COMBINATION BOW LIGHT

THE "FUTURA"

Zamak Die Casting — Acry-Color Finish Red and Green Fresnel Lenses Delrin Non-Corrosive D. C. Electric Socket Complete with 12 Volt 6 C. P. Bulb Wired Ready for Splicing

Height Inches	Width	Length Inches	Staff Socket Inches	Weight Pounds
2-3/8	3-3/4	5-1/2	3/4	1-1/4

Each \$5.75

Spare Lenses, Specify Fig. 251, \$1.05 Each.

BOW FLAG STAFF For Above Combination Bow Light

Zamak Die Casting — Acry-Color Finish Ultra Modern Dynaform Taper Design.

Neoprene Rubber "O" Ring in base for holding in Flag Pole socket.

Length Overall Inches	Diameter Base Inches	Weight
14	3/4	8

Each \$2.50

STERN POLE LIGHTS Acry-Color Finish

High Intensity Fresnel Globe.

Zamak Die Cast Base and Globe Holder.

Aluminum Pole, 3/4 inch Diameter.

Delrin Non-corrosive D. C. Socket.

Wired — With 12 Volt 6 C. P. Bulb.

Base - Length 3-3/4" Width 2-1/8"

Size No.	Maximum Length Inches	Each	Weight Pounds
1	20	\$6.50	1-1/8
2	24	6.90	1-1/4
3	30	7.50	1-1/2
4	36	8.10	1-3/4

Spare Globes, See Fig. 248-P

Spare Electric Sockets, \$1.25 Each.



erkins marine lamp & hardware corp.

INTERNATIONAL NAVIGATION LIGHTS

ZAMAK DIE CASTINGS - ACRY-COLOR FINISH DOUBLE CONTACT BAYONET TYPE ELECTRIC SOCKETS WATERTIGHT

Neck Has 1/2 Inch Female Pipe Thread For Mounting On Pipe. Base Drilled for Wood Screws for Mounting Directly to Deck, Cabin Top and Cabin Sides.

SIDE LIGHTS

10 Points - 112-1/2 Degrees Colored Lenses 1 Red and 1 Green

Length
Overall
Inches
4-7/8

Width Inches 2-5/8 Height Inches 2-1/8

Diameter Length Neck Neck Inches Inches 1-3/16 7/8

Weight Pounds 2-1/4

Per Pair \$8.50



20 Points - 225 Degrees - Clear Lens

Height Light Inches 2-1/2

Diameter Flange 2-5/8

Height Lens Inches 2-1/8

Diam. Neck Inches Length Neck Inches 1-3/16

Weight Pounds

Each \$4.50

STERN LIGHT

12 Points - 135 Degrees - Clear Lens

Height Light Inches 2-1/2

Diameter Flange Inches 2-5/8

Height Lens 2-1/8

Diam. Neck Inches 7/8

Length Neck Inches 1-3/16

Weight Pounds

Each \$4.50

ANCHOR OR RANGE LIGHT

32 Points - 360 Degrees - Clear Lens

Height Lens Inches 2-1/8

Height Light Inches 2-3/8

Diam. Flange Inches 2-5/8

Diameter Neck Inches 7/8

Length Neck Inches 1-3/16

Weight Pounds 5/8

Each \$4.00




Fig. 1278 BK - Black Fig. 1278 BR - Royal Bronze Fig. 1278 GD — Gold

Fig. 1279 BK - Black Fig. 1279 BR - Royal Bronze

Fig. 1279 GD - Gold



Fig. 1280 BK — Black Fig. 1280 BR — Royal Bronze Fig. 1280 GD - Gold



Fig. 1281 BK - Black Fig. 1281 BR - Royal Bronze

Fig. 1281 GD - Gold

Spare globes — Clear, Red or Green Fig. 186-P \$1.00 each. Spare D.C. Sockets Fig. 52, \$.60 each.


ELECTRIC CABIN FIXTURES All Voltages To 110





Fig. 1274 BK — Black Fig. 1274 BR — Royal Bronze Fig. 1274 GD — Gold








Fig. 1272 BK — Black Fig. 1272 BR — Royal Bronze Fig. 1272 GD — Gold



Fig. 1212 BK — Black Fig. 1212 BR — Royal Bronze Fig. 1212 GD — Gold



Fig. 217 BK — Black Fig. 217 BR — Royal Bronze Fig. 217 GD — Gold

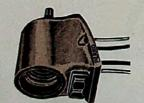


Fig. 1295 BK — Black Fig. 1295 BR — Royal Bronze Fig. 1295 GD — Gold

NEW BULKHEAD FIXTURE

Zamak Die Casting - Acry-Color Finish Medium Screw Socket - Turn Switch

> Size Base Inches 2-1/2x1-3/4

Projection Inches 2-5/8

Weight Ounces 10

Each \$2.75

NEW BULKHEAD FIXTURE

Zamak Die Casting – Acry-Color Finish With Power Take-off Receptacle Medium Screw Socket – Turn Switch

> Size Base Inches 2-1/2x1-3/4

Projection Inches 2-5/8 Weight Ounces 10

Each \$3.25



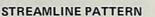
NEW BULKHEAD OR CEILING FIXTURE

Zamak Die Casting – Acry-Color Finish White Plastic Globe Two D. C. Bayonet Sockets – Turn Switch

> Length Inches 5-1/2

Width Inches 4-1/2 Depth Inches 1-1/2 Weight Ounces 12

Each \$5.30



Zamak Die Casting – Acry-Color Finish Medium Screw Socket – Turn Switch

> Size Base Inches 2-1/2x2-1/4

Projection Inches 2-1/2 Weight Ounces

Each \$2.00

STREAMLINE PATTERN

Zamak Die Casting – Acry-Color Finish With Power Takeoff Receptacle for Electric Razor and Appliances – Turn Switch

> Size Base Inches 2-1/2x2-1/4

Projection Inches 2-1/2 Weight Ounces 8-1/2

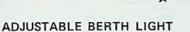
Each \$2.50



CABIN FIXTURE

Aluminum — Acry-Color Finish — Translucent White Plastic Shade — Medium Screw Socket — Turn Switch — Adjustable Angle.

Each \$7.25	Height Overall Inches 6	Normal Projection Inches 6	Diameter Wall Plate Inches 3-1/4	Weight Ounce:
47.20		•	• 11	

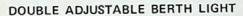


Aluminum – Acry-Color Finish – Push Switch in Wall Plate – Adjustable Angle.

With metal shade for directional light or with translucent white plastic shade for diffused light.

No. 1 has double contact bayonet socket. No. 2 has medium screw socket.

No.	Fig. 341 Each	Fig. 372 Each	Normal Projection Inches	Diameter Wall Plate Inches	Weight Ounces
1	\$ 9.50	\$8.50	4-1/4	3-5/16	5-1/2
2	10.75	9.75	4-3/4	3-5/16	7



Aluminum - Acry-Color Finish.

For ship and shore current. Shades are adjustable to any angle. Has two push switches, one for each socket.

No. 1 has two bayonet double contact sockets. No. 2 has two medium screw sockets.

No.	Each	Height Overall Inches	Normal Projection Inches	Diameter Wall Plate Inches	Weight Ounces
1	\$15.00	5-1/2	4	3-3/8	10-1/2
2	16.25	7	4-3/4	3-5/8	13

FLUSH TYPE DOME LIGHTS

Aluminum — Acry-Color Finish — With Switch — With Fig. 257 Globe — Double Contact Socket.

For installation into the ceiling, providing more headroom and modern lighting.

No.	Diameter Glass Inches	Each	Diameter Overall Inches	Depth Above Flange Inches	Depth Below Flange Inches	Weight Ounces
1	4	\$5.75	4-1/2	3/4	1-1/4	7
2	5	6.25	5-1/2	3/4	1-1/2	9

DOME LIGHTS

Aluminum — Acry-Color Finish — With Push Switch — With Fig. 257 Globe — Double Contact Socket.

No.	Diameter Glass Inches	Each	Overall Overall Inches		Weight Ounces	
1	4	\$6.00	5-3/8	1-7/8	9	
2	5	6.50	6-1/2	2	11	



Fig. 370 BK - Black Fig. 370 BR - Royal Bronze Fig. 370 GD - Gold



Fig. 341 With Metal Shade
Fig. 372 With Plastic Shade
Add BK — For Black
Add BR — For Royal Bronze
Add GD — For Gold






Fig. 308 BK - Black Fig. 308 BR - Royal Bronze Fig. 308 GD - Gold



Fig. 300 BK - Black Fig. 300 BR - Royal Bronze Fig. 300 GD - Gold






Fig. 870 BK — Black Fig. 870 BR — Royal Bronze Fig. 870 GD - Gold



Fig. 1238 BK — Black Fig. 1238 BR — Royal Bronze Fig. 1238 GD — Gold




Fig. 1225 BK - Black Fig. 1225 BR - Royal Bronze Fig. 1225 GD - Gold



Fig. 1205 BK - Black Fig. 1205 WH - White

SHELL TYPE VENTILATORS

Zamak Die Castings - Acry-Color Finish.

Dimensions

Size No.	For I.D. Duct Inches	Mouth Opening Square Inches	Length Overall Inches	Width Overall Inches	Average Weight Ounces
1	2-1/2	5	5-1/8	3-7/8	22
2	3	7	5-1/8	3-7/8	25

No. 1 - Each \$3.00 No. 2 - Each 3.25

TRANSOM OR LOCKER VENTILATOR

Zamak Die Casting - Acry-Color Finish -With Grill Type Screen

Each	Dimensions	Screw	Weight
	Inches	No.	Ounces
\$1.30	8-3/8 x 2-1/4	8	3

STEP PLATES

Zamak Die Casting - Acry-Color Finish -With White Moulded Step Pads

No.	Complete Each	Overall Dimensions Inches	For Screw No.	Weight Ounces
0	\$1.40	8-3/8×2-1/4	8	5
1	1.80	8-3/4x3-1/4	8	8

NEW

FISHING ROD HOLDER

Zamak Die Castings - Acry-Color Finish.

For mounting in covering board or catwalk. Has white polyvinyl liner.

Inside Diameter	Length Overall	Flange Dimensions	Weight
Inches	Inches	Inches	Pounds
1-5/8	9	4x3-1/8	1-1/2



BUTT HINGES-

Zamak Die Castings - Acry-Color Finish Stainless Steel Removable Pin and Nylon Spacers -Smooth Operation

No.	Per Pair	Size Open Inches	For Screw No.	Weight Per Pair Ounces
1	\$2.00	1-1/2×1-1/2	8	2
2	2.15	2 x1-1/2	8	2-1/2
3	2.25	2 x2	8	3
4	2.30	2-1/2×2	8	4-1/2
5	3.00	2-1/2×2-1/2	8	5
6	3.35	3 x3	10	7-1/2




Fig. 1293 BK - Black Fig. 1293 BR - Royal Bronze Fig. 1293 GD - Gold

CUDDY DOOR HINGES-

Zamak Die Castings - Acry-Color Finish With Stainless Steel Pins

Per Pair	Length	Extreme	For	Weight
	Open	Width	Screw	Per Pair
	Inches	Inches	No.	Ounces
\$2.60	3	1-1/2	8	3-1/2



Fig. 808 BK — Black Fig. 808 BR — Royal Bronze Fig. 808 GD - Gold

NEW

HEAVY DUTY CABINET HINGES-

Zamak Die Castings - Acry-Color Finish Surface Type - 18-8 Stainless Steel Pin

No.	Length Open Inches	Per Pair	Width	For Screw No.	Weight Per Pair Ounces
1	2-1/4	\$2.60	1-1/2	8	3-1/2





Fig. 1213 BK - Black Fig. 1213 BR — Royal Bronze Fig. 1213 GD — Gold

Dimension "A" - 9/16"

NEW

HEAVY DUTY CABINET HINGES-

Zamak Die Castings - Acry-Color Finish

18-8	Stainless Steel	Pin -	3/8"	Offset	Type
	Length Open			Width Inches	Scre No.
No.	Inches	Per Pair		IIICIIC	

Weight Per Pair Ounces Inches Per Pair Inches No. 1-1/2 4 2-1/4 \$2.60






Fig. 1214 BK - Black Fig. 1214 BR — Royal Bronze Fig. 1214 GD — Gold

THE ACRY-COLOR ELECTROSTATIC PROCESS

"PERKO" products pass through a five stage cleaning and preparation process before coating.

"PERKO" Acry-Color products are coated with a Thermo-Setting Acrylic which after exhaustive and lengthy tests proved to be the best for exposed marine fittings.

The following table shows how the general properties of Thermo-Setting Acrylic with Polymer additives compares with those of vinyl, alkyd-amines, epoxies.

IN THE FOLLOWING EVALUATION, 10 IS BEST AND 0 IS COMPLETE FAILURE.

Gloss	
Adhesion	
Adhesion or	Aging

Durability

Chalking
Checking
Salt Spray—1500 hours
Humidity—1500 hours
Color Stability Exposure
Color Stability—High Bakes or Over Bakes

Chemical Resistance

Alkali
Acids
Coverage — Sq. Ft. at 1 Mil
Baking Ranges 40 sec. to 120 sec.
Plasticizer Migration Possibility
Mar Resistance
Dirt Collection
Impact Resistance Initial
After Aging

-	Thermo Setting Acrylic	Vinyl	Alkyd Amines	Epoxies
	10-90 10 10	10-85 7 4	10-90 10 10	10-90 10 10
	9 10 10 10 10 10	8 10 Note #1 Note #1 8 2	5 8 Note #2 Note #2 9 5	10 8 8 5 2
	10 10 450-685 430-575°F 10 9 9 10	9 10 400–470 400–450°F 7 9 5 10	2 7 450-650 450-550°F 10 8 7 7	10 7 450-650 400-500°F 10 8 7 8 7

Note #1: The vinyl types, particularly the gloss awning materials often show severe loss of gloss and blistering upon extended salt spray or humidity testing. Many times definite loss of adhesion is encountered.

Note #2: The alkyd amine types tend to open up on fabricated bends upon extended salt spray and humidity tests.




Perkins marine lamp & hardware corp.

Figure Numbe	r	Page	Figure Number	Page	Figure Number	Page
11011100				121	124	74
0-1		21	61		125	
0-2		23	62	131	126	
0-2-A		23	65	84	128	58
0-4		21	66	84		27
0-5		21	67	83	129	
			00	34	132	41
0-6		23	68		133	41
0-6-A		23	69		134	53
0-6-B		23	70		135	53
0-8		21	72		136	53
0-9		21	73	94		
		21	74-P	41	137	53
0-40		21	75		138	39
0-50		21	76		139	53
0-80		21	77		140	53
0-90		21	78		141	58
1		22	70			
		22	79	94	142	98
4			80	34	145	
5			82	122	146	76
17			84	26	147	
18		00	85-A	50	148	118
19		. 22	00 /			140
20		22	86	84	149	149
21		07	87	127	150	86
			88	127	151	
22			89	20	154	125
			90	131	155	123
24					450	131
27		. 55	91	20	156	
28			93	91	157	
29			94		159	
30		00	95	128	160	
31		22	96	50	161	107
•				22	162	86
32		. 26	97	22	163	45
33		. 55	98	20	164	45
34		. 55	99	20	165	45
35		. 34	100		167	86
36			101	129	107	
			100	22	168	58
39			102		173	38
42			103	48	178	141
43			105 106	41	180	118
44		. 36	108	77	184	53
45		. 134	100			***
		. 36	112	14	185	118
46			114	131	186-P	41
48			115	131	190	85
49			116	131	191	50
50			117	131	193	66
51				404	194	129
F2		. 44	118	131	196	45
52 53			119	106	197	
56		. 42	120	146	200	76
59		. 32	121	45	202	76
60		, 131	122	146	202	
60		38-8 005				

Figure Number		Figure Number	Page	Figure Number	Page
	70	261	40	314	134
203		261		232	69
204	76	262		316	
205	76	263		317	
206	76	264		318	
208	75	265	52	310	31
209	75	266	74	319	134
211	150	267		320	94
212	150	268		321	48
213	75	269		322	83
214	101	270		323	69
214					
215		271	149		69
215-A	120	272	38		133
217	54	273			59
218	124	274			62
219	124	275	51	328	93
220		276	44	329	52
220	124	277			70
221	124	278			82
222	43		129		84
224	117		4.00		133
229	41	280	129		
230		282	39	334	71
231		283	15	335	71
232	4	284	41	336	71
233	116		131	337	42
234	9	286	39	338	69
			00	000	co
235	9	287			69
236	110	288			42
237	110		131		55
239	110		39		71
240	81	292	39	343	124
241	103	293	39	344	109
242	38		56		103
243	150		93		44
244	103		41	347	80
245			64	348	62
				040	06
246			93		86
247	102		97		83
248-P	41		56		109
249	41		38		93
250	41	303	97	353	93
251	2	304	49	354	55
252	102	205	62	SEC	81
253	102		49		80
254	102		137		126
255			56		122
				200	400
256	40		14		122
257	41		49		82
258	150		83		13
259	40		58		74
260	40	313	62	364	59



Figure Number	Page	Figure Number	Page	Figure Number	Pages
365	59	440	60	501	109
366			88		117
367			88		100
368		1000-	31	504	96
370			155		100
			400	F00	100
371			155	The state of the s	100
372			111	507	
375			158	508	
	121		158		100
380	120	450	54	510	12
380-A	120	451	155	511	47
381			158	512	47
382			133	513	72
385		454	154	515	100
386		455	12	517	46
			40-	F10	104
	135		135		104
391			154		45
392			89	520	
	135		133	521 523	136
395	130	466	134	525	150
396	135	467	79	524	98
	135		154	525	117
	112		154	526	98
403	The second secon		31	528	98
404			154	529	64
			40	500	105
405			43		
	112		79		47
	102		31		118
	137		158		60
412	28	476	154	334	
413	120	477	154	535	61
	120		159	536	61
414			159	538	60
414-A		485	31	539	
	125	486	111	540	29
		407	150	541	29
420			159	542	
421		Administration of the Control of the			105
422			13 47		105
	111	The state of the s	13		105
424	51	491			
428	13	492	117		106
429		493	97	550	70
430	111		97		141
431	107		29		56
432	120	495	5	556	149
	120	496	5	559	141
	120		121		127
433			121		128
	85	499	79		128
435		500	136	566	104
400					



Figur		Figure Number	Page	Figure Number	Page
	120	670	05	252	100
567	139		95		108
571					103
572	105		133		57
574	140		78		143
575	143	682	78	763	57
576	141	684	78	769	123
577	141	686	87	778	144
578	130	687	11	771	73
580	5	688	48	773	149
586	80	692	93	775	113
F00	QE.	602	87	776	142
589	95				143
591	159		400		66
592	159				73
604	41		77		
606	132	702	77	784	67
607	125	704	75	785	135
608	107	705	75	786	51
609	9	706	87	787	67
610	145	707	52	789	68
611	128	708	87	790	67
612			75		66
613	132		74	700	92
622			109		92
623			144		85
624	136	721	75	796	88
626	46	722	75	797	143
627	46		79		65
629	46	728	79		65
630	87	729	74		65
634	128	730	92		88
005					
635	145		126		85
638			39		65
639	115		94		65
641			74		65
642	116	738	101	808	147
643	116	739	43	809	65
644	116	740	79		65
645	8	741	108		65
646	115	742	108	04-	91
647	46	744	73	040	65
640	440, 450	245	40	0.17	
648	116, 159		48	040	65
654	68				91
657 658	90		73		94
659			108		65
059	132	/50	100	021	82
661	90		43	823	80
662	78	752	107	825	80
669	109		57	826	101
671	95	754	126	827	101
672	95	755	101	834	82

Figure Number	Page	Figure Number	Page	Figure Number	Page
005	00	020	120	986	26
835			138		147
838			69		147
841			134		119
842			144		
857	126	935	144	990	119
861	124	936	121	991	130
			144		119
			18		119
865			15		130
866			85		130
867	68	940	05		
868	68	941	148	996	130
869			148	997	130
870			16	998	149
871			17	999	147
			16		30
872	07	343			
877	127	946	15	1002	30
881			140	1003	30
882			139	1005	33
883			139	1006	34
			148	1008	30
884	05	330			
885	63	951-PC	147	1010	33
896		951-SC	148	1011	35
898			146	1012	35
900			144	1013	30
901			15	1014	30
301					
902	16		140		137
903		957	140	1016	77
904		958	145	1017	117
905		959	145	1018	77
906			138	1019	96
				4000	125
907	131		94		125
908	69	962	17		
910	19	963	17		
911	19	964	17		37
912	19	965	17	1032	37
		000	12	1041	132
913					132
914			123		112
915		972			36
916			119		112
917	131	975	145	1050	
91	120	976	90	1051	142
	138	977	119	1053	140
919		978	139		96
	138	979	149		141
	137	980	71		148
923	137				
024	148	981	119		70
924	145	982	27		142
925	145	983	26		142
927	138	984	71		141
928	148	985	27	1069	70
929		Contract of the Contract of th			



Figure Number	Page	Figure Number	Page	Figure Number	Page
			The same of the sa	787	- Indicate
1082		1181		1236	
1087		1182		1238	
1088	91	1183		1239	5
1089	91	1184	7	1240	107
1090	50	1188	105	1241	128
1092	95	1189	51	1242	127
	159	1190			125
	139	1191			113
	139	1192		1245	
	143	1193			108
1103	143	1195		1240	
1104	159	1195	6	1247	123
1106	145	1196	6	1248	98
1107	159	1197	7	1249	130
1108	142	1198	149	1250	104
1110	145	1199	140	1251	99
1112	142	1200	104	1253	106
	142	1202	SECTION AND DESCRIPTION OF THE PERSON NAMED IN COLUMN TWO IS NOT THE PERSON NAMED IN COLUMN TWO IS NAMED IN COLU	1254	
1116		1203	CONTRACTOR OF THE PARTY OF THE		128
1134			104		125
1135			158, 178		106
			A STATE OF THE PARTY OF THE PAR		
1137		1206		1258	10
1144			120	1260	2
1146			120		125
1148	9	1209	8	1262	114
1150	24	1211	10	1263	114
1151	24	1212	54	1264	19
1152	24		147	1265	
1153	24		147	1266	The second secon
1154	24	1215	COLOR DE LA COLOR	1267	
1155	25		142	1268	
4450	-	10100	440		
1156		4045	142	1269	
1157		1217		1270	
	25	1218		1271	70
1159			143	1272	54
1160	4	1221	113	1273	5
1164	28	1222	113	1274	54
1165	28	1223	106	1275	
1166	28		112	1276	
1167			112	1277	
1168			126	1278	
1160		1007			200
1169		A COLOR	114	1279	
1170			114	1280	
1172			113	1281	
1173			5	1282	
1174	28	1231	113	1283	18
1175	137	1232	110	1284	2
1176	133	1233	8		114
1177	141	1233-AC	8	1286	114
1179		1234	113	1287	140
1180			110		128
	STATE OF THE PARTY			ON 1 1 1 1 1 1 1 1	Control of the Control



INDEX OF FIGURE NUMBERS

Figure Numbe	er Page	Figure Number	Page	Figure Number	Page
1289	132	1294	8	1299	108
1290	122	1295	54	1301	
1291	122	1296	128	1302	
1292	106	1297	120	1309	
1293	146	1298	120	6400	The state of the s

INDEX OF FIGURE NUMBERS OF SKIN PACK ITEMS AVAILABLE

Figure Number	Page	Figure Number	Page	Figure Number	Page
	. 050	.,,,,,,,,,,,,,,,,,,,,,,,,,,,,,,,,,,,,,,	, oge	Hamber	rage
33 SP		544-A S	P 164	1104 SP	169
34 SP	162	546 SP	165	1146 SP	162
36 SP	162	559 SP		1188 SP	164
85-A S		565 SP	167	1198 SP	171
105 SP	163	566 SP	164	1199 SP	171
119 SP	165	575 SP	170	1216 SP	
167 SP	169	578 SP	168	1218 SP	162
217 SP	162	606 SP	172	1223 SP	164
237 SP		634 SP		1224 SP	167
255 SP	163	732 SP	167	1225 SP	166
315 SP	165	775 SP	166	1226 SP	167
316 SP	163	776 SP	170	1228 SP	168
330 SP	165	827 SP	169	1230 SP	162
339 SP	165	841 SP	170	1231 SP	166
414 SP		863 SP	168	1232 SP	166
435 SP	169	937 SP	171	1235 SP	166
469 SP	169	950 SP	171	1246 SP	167
492 SP	172	1056 SP	171	1250 SP	164
502 SP	172	1101 SP	170	1253 SP	164
533 SP	172	1102 SP	170	1263 SP	168
				1268 SP	168
				1289 SP	172
				1299 SP	167

INDEX OF FIGURE NUMBERS OF ACRY-COLOR ITEMS AVAILABLE

Figure		Figure		Figure	
Numb	er Page	Number	Page	Number	Page
217	176	1212	176	1278	175
300	177	1213	179	1279	175
308	177	1214	179	1280	175
341	177	1215	174	1281	175
354	177	1225	178	1293	179
370	177	1230	174	1295	176
372	177	1233	174		
808	179	1238	178		
870	178	1272	176		
1205	178	1274	176		



Α	В	C
Page	Page	Page
Acorn Nuts 133	Drainers 75	Can Holder 85
Acry-Color Boat	Hook Holders 117	Cans, Oil 59
Equipment 173 to 180	Hooks 117	Caps, Gas Tank 99
Adapters -	Scrapers 137	Casing –
Blower to Vent 67	Snaps 132	Bowden 93
Electric 39, 43, 44	Top Fittings 130	Clamps 93
For Exhaust Duct 67	Bolts —	Catches, Door 139, 141
Pipe to Hose 84	Barrel 140	Caulking Irons 137
Adjusters -	Cupboard 139	Chain —
Hatch 143	Eye 136	Deck Pipe
Windshield 122, 123	Ship 140	Portlight 87
Alcohol —	Books, Log 87	Cheek Blocks 128
Stove Parts 59	Bow —	Chimneys 38
Stove 59	& Anchor Lights,	Chocks –
Anchor & Bow Lights,	Combination 6, 7	Anchor
Combination 6,7	Chocks 106, 107	Bow 106, 107
Anchor Chocks 134	Eyes 110, 111	Stern 106, 107
Anchor Lights . 6, 7, 12, 14,	Lifting Handles 113	Choke Controls 93
18, 19, 23 to 27	Lights 2 to 7, 15 to 22	Clam Shell Ventilators 68, 69
Anchor Shackles 134	Bowden -	Clamps —
Anchors 134	Wire and Casing 93	Bowden Casing 93
Anti-Rattler 144	Wire Clamps 93	Gas Tank 100
Ash Trays 85	Boxes —	Hatch Hold-Down 142
Axe Brackets 133	Stuffing 91, 94, 95	Hose 95, 101
	Brackets —	Spring 117
В	Axe 133	Tiller Rope 126
ь	Table 118	Cleaners, Windshield 118
Bailers, Boat 75	Windshield Mounting 123	Cleats 104, 105, 111, 159
Ball Joints 92	Breakdown Lights . 24 to 27	Clips —
Barge Lights 30	Bridge Lights 32 to 35	Flag Pole 9
Basin Pumps 79	Bulbs, Electric 42, 65	Line Support 45
Basins 80	Bulkhead Lantern 36	Trolling 154
Battery -	Buoy Holders, Ring 117	Wire Rope 133
Lights 20, 30, 31	Burners —	Coaming Pulleys 128
Switches 50	For Alcohol Stoves 59	Coat & Hat Hooks 145
Bells —	Hinge 38	Cockpit Scupper 98
Fog 86	Oil 38	Cocks, Sea 82
Smoke 58	Butt Hinges 146	Collars –
Berth Lights 55	Buttons —	Electrolysis 102, 103
Bilge Pump -	Door 142	Rudder 91
Parts 76, 77	Horn Push 49, 51	Combination
Switches 78		Bow & Anchor Lights 6, 7
Bilge Pumps 76 to 78	С	Bow Lights 2 to 7, 16,
Bitts 107		17, 20 to 22
Blinker Signal Light 29	Cabin —	Bitt & Rope Deck
Blocks 127, 128, 129	Door Hooks 140	Pipes 107
Blower & Ignition	Fixtures 54, 55	Flag Pole & Light 8, 9
Switches 66	Lamps, Oil 58	Keel Plate & Bow Eye 111
Blowers 66	Window 88	Oar Sleeve & Stops 116
Boarding Steps 109	Cabinet Hinges 147	Transom Vent &
Boat —	Cabinet Latches 150	Stern Light 71
Bailers 75	Cable —	Companionway Step 109
Cleats 104, 105	Outlets 51	Compass Light 52
Cover Sockets 130	Straps 45	Connecting Links 134



С	Page	D Pa	ge		Page
Connections —		Drop Handles 14	43	Fishing —	
	12 11		67	Pole Holders 155, 158,	159
Electric			68	Pole Liners	
Ship-to-shore		Duct, Exhaust		Rod Racks	
Thru-Hull				Rod Sockets 155, 158,	
Watertight		E		Fittings —	.00
Connectors, Electric		Elbow Catches 1	41	For Boat Tops	130
Continuous Hinge	150	Electric —		For Bow and Stern	
Control –	92	Adapters 39, 43,	44	Rails	119
Parts			42	For Sinks	
Rod Sockets Wire Handles		Cabin Fixtures 54,	55	Waste 98	
		Connections 43,		Fixtures —	,
Wire Sockets		Connectors 43,		Electric Cabin 54	. 55
Controls, Throttle			43	House 36	
Convertible Boat Top		Sockets 43,	44	Vapor-Proof	200000
Fittings		Switches 48 to		Vapor ricor riciri	-
Course Protractors .			79	Flag Pole —	
Cowl Ventilators		Electrolysis Eliminators		Clips	
Crank Case Pump		102 1	03	Lights 8 to	10
Cuddy Door Hinges	147, 148	Exhaust —		Sockets	124
Cupboard -	400	Diowers Tritter	66	Flag Poles 5 to	11
Bolts		Duotininini	68	Flag Staffs	5
Catches		Fittings 1		Flange —	
Turns		Pipe Flanges 1		Eyes	127
Cups, Grease		_ Tube Flanges 1	01	Nuts	
Curtain-Fasteners .	130, 131	Eye –			00
		Bolts		Flanges — Exhaust Pipe	101
D		Straps 1	2/	Exhaust Tube	
		Eyes – Bow 110, 1	111		
Deck -		Flange		Flap Hinges	
Blocks	127	Halyard	9	Floodlights	JE
Lights	89	Lashing	111	Flush — Drop Handles	143
Pipes, Rope & Ch		Lifting		Hatch Lifting Handles	
Plate Keys		Transom		Hatch Lifting Rings .	
Plates		Transom Transcri		Pulls 143,	
Straps	127	F		Ring Catch	
Dividers			cc	Fog Bells	86
Dock Line Springs	103	Fans, Exhaust	66	Fog Horns	86
Dome -		Fasteners -	121	Founts, Oil	39
Glasses	41	Curtain 130, 1		Frames for Sink	80
Lights	56, 57	Door		Frames for Windows	88
Door -		"Durable Type" 1	131	Fresnel –	•
Buttons	142	Hatch	123	Globes	41
Catches	141	"Lift Type" 1		Lenses	40
Fasteners	141, 142	Refrigerator 1		Friction Catches	
Hinges	147, 148	Sash 1		Fuel -	141
Holders	141	Table Leg 1	79	Filter	97
Hooks	140	Faucets	19		
Stops	140, 141	Fender —	US.	Separator	97
Drain Fittings for Si	nk . 80	Hooks 1	08	Strainer	97
Drain Plugs	74	Locks IIII	Carlo Carlo	Tank Filler	99
Drainers, Automatic	Boat 75	Fids, Hand 1	99	Fuse —	59
Drawer -		Filler, Tank	0.77		
Knobs	145	Filter, Fuel	97	Holder	46
Pulls	145	Filters, Water	97	Panels	46

G	H .	Page 1
Page	Page	Page
Galley -	Cuddy Door 147, 148	Inlet —
Pumps 79	Flap 148	Connections 82 to 84
Sinks 81	Hatch 149	Fittings for Fresh
Gas —	Hatch Support 143	Water 79
Strainers 97	Ladder 149	Strainers 84
Tank Caps 99	Piano 150	Instrument Panel Light . 53
Tank Clamps 100	Pull-Out 149	Intake Water Strainer 96
Tank Filler 99	Rail 118	International Lights 16 to 19
Tank Vents 100	Semi-Concealed 149	Irons, Caulking 137
	Shortside 146, 147	
Gustice to the confidence of	Strap 146	
Gusonino Guantoro	"T" 146	
Gear Pumps	1	J
Glass Holders 85		Joints —
Glasses, Dome Light 41	H H	Ball 92
Globes		Universal 91
Grab Rail Posts 120	Holders –	Oniversal 31
Grab Rails 121	Boat Hook 117	
Grease Cups 94	Can 85	K
Guides, Tiller Rope 125	Door 140, 141	
Guides, Pole Line 154	Fishing Pole 155, 158, 159	Keel Plates 111
	For Ring Buoy 117	Keys, Deck Plate 98, 101
	Fuse 46	Knobs, Drawer 145
Н	Glass 85	Kilobs, Blawer
	Outrigger Pole 155	
Halyard Eyes 9	Spring 117	
Hand —	Hooks —	L
Fids 137	Boat 117	
Punches 131	Cabin Door 140	Ladder –
Rail Sockets 120	Curtain 130, 131	Hinges 149
Screw Drivers 131	Coat & Hat 145	Hooks 109
Searchlight 60	Fender 108	Locks 109
Tool 131	Ladder 109	Lamps —
Windshield Cleaners . 123		Cabin 58
Handles —	Lashing 130	Dashboard, 53
Bow 113	"S"	Wall 37, 58
Drop 143	Safety Mooring 132	Lanterns —
For Control Wire 93	Ski Towing 110, 124	Bulkhead 36
Hatch Lifting 143	Snap	Navy or Lifeboat 23
Sliding Window 144	Utility 145	Ships 36, 37
Transom 113	Wardrobe 145	Lap Links 135
Hasps 149	Horn Push Button 49, 51	Lashing Eyes 111
	Horns, Fog 86	Lashing Hooks 130
Hatch –	Hose Clamps 95, 101	Latches —
Adjusters	Hose, Rubber 75	AND AND DESCRIPTION OF THE PARTY OF THE PART
Fasteners 123, 142	House Fixtures 36, 37	Cabinet 150
Hinges 149	Houseboat Searchlights . 62	Door 138, 139
Hold-Down Clamps . 142	Hull Connections 82, 83	Rail 118
Lifting Handles 143		Refrigerator 150
Lifting Rings 143		Lavatory Pumps 79
Support Hinges 143		Lavatories 80
Hawse Hole Plate 107	The second second	Lead Lines 85
Hinges —	The same of the sa	Leads, Sounding 85
Butt 146	Ignition Switches 49	Leathers, Oar 116
Butterfly 148	Ignition & Blower	Lenses, Fresnel 40
Cabinet 147	Switches 66	Lifting Eyes 111
	Indicator Lights 53	Lighting Switches . 48 to 50
Continuous 150	Illulcator Lights 00	



	Page	Page	Page
Lights —		Locks -	Oil -
Anchor 6, 7,	12, 14, 18	Door 138, 139	Burners 38
19	9, 23 to 27	Fender 108	Founts 39
Barge	30	Ladder 109	Lamps 58
Battery		Oar 114 to 116	Pumps 78
Berth		Window 144	Oilers, Zinc 59
Blinker	29	Log Books 87	Outboard Motor Transom
Bow 2 to 7	7, 15 to 22	Logs, Shaft 95	Plates 112
Breakdown		Louver Ventilators 71	Outlet Connections 82 to 84
Bridge	. 32 to 35		Outlets —
Combination	2 to 7		Cable 51
	20 to 22		Water 84
Compass	52		Outrigger —
Deck		M	Holders 155
Distress or Glob	e 36	Martine Calles 127	Kit 154
Dome		Marline Spikes 137	Pole Line Guides 154
Double Lens	28	Mast Lights 13, 14	Poles 154
Flag Pole		Masthead Lights 17 to 19 24 to 30	Trolling Pin 154
Flashing			Overtaken Lights 24 to 27
Flood		Meal & Absent Light 52	
For Windshield		Mid-Channel Lights 34, 35	
Mounting	6 to 10	Mirrors, Rear View 112	
Indicator		Mooring –	P
International .		Bitts 107	
Mast		Hook, Safety 132	Packing Nuts 94
Masthead		Mounting Adapters 67	Pads, Step 112
	24 to 30	Mounting Brackets 123	Paint Scraper 137
Meal & Absent	52		Palms, Sewing 137
Mid-Channel		N	Panels —
Not-Under-			Fuse 46
Command .	. 24 to 27	Name Plates, Switch 45	Modular Switch 47
Obstruction		Navy -	Switch 46
Overtaken		Anchors 134	Parallel Rules 87
Pier		Bilge Pump 77	Parts —
Pole		Lantern 23	Bilge Pump 75 to 78
Range 18, 1		Not-Under-	Control 92
Sail Boat		Command Lights 24 to 27	Gear Pump 78
Searchlights		Nut Eye Bolts 136	Steerer 92
Side		Nuts —	Stove 59
Signal 28	, 29 36, 37	Acorn 133	Pennants, Wind 85
Span	. 29 to 35	Flanged 83	Piano Hinge 150
Spreader	52	Lock 94	Pier Lights 32 to 35
Stern 8 to 2		Packing 94	Pins —
Towing	. 24 to 27	Wing 133	Brass
Utility	52, 53		Clothes 154
Whistle Signal .	29		Trolling 154
Yardarm			Pipe, Flange 101
Line Support Clips		0	Pipes, Rope Deck . 107, 108
Liners, Plastic	159		Plastic Whistles 86
Liners, Rubber		Oar –	Plates —
Lines, Lead	85	Leathers & Buttons . 116	Deck
Links	. 134, 135	Locks 114 to 116	Hawse Hole 107
Locker Ventilators	/0, /2	Sleeves, "Sav-Or" 116	Keel 111
Locknuts	94	Obstruction Lights 32, 33	Ring on 125



P Page	H Page	S Page
Step 112	Catches, Flush 142	Shields —
Switch Name 45	On Plate 125	For combination Bow
Transom 112	Pulls 143	and Anchor Light . 7
Plugs —	Rings —	For Fixtures 55
Drain 74	Brass 125	For Int'l Lights 11
Electric 43	Hatch Lifting 143	Glare 7
Pole Holders, Boat Hook 118	Rope —	Ship to Shore Connectors 51
Pole Holders, Outrigger . 155	Clamps 126	Side Lights 15 to 30
Pole Lights 6 to 13	Clips 133	Signal Lights 28, 29
Pole Sockets 124	Deck Pipe 107, 108	Sink Frames 80
Poles —	Guides 125	Sinks, Galley 81
Flag 5 to 11	Pulleys 127 to 129	Ski Towing Hooks . 110, 124
Outrigger 154	Thimbles 134	Skin Pack Section 161 to 172
Portlights 88, 89	Tighteners 126	Sleeve, Oar 116
Ports, Rudder 91	Tiller 126	Smoke Bell & Arm 58
Posts -	Rowlocks 114 to 116	Snap Hooks 132
Grab Rail 120	Rubber –	Sockets -
Stanchion 120	Hose 75	Boat Cover 130
Protractors, Course 87	Liners for Outriggers 159	Control Rod 93
Pulleys 128, 129	Rudder-	Control Wire 93
Pulls —	Collars 91	Electric 39, 43, 44
Drawer 145	Ports 91	Fishing Rod 155, 158, 159
Flush 143, 145	Stuffing Boxes 91	Flag Pole 124
Pump —	Rudders 91	Hand Rail 120
Parts 75 to 78	Rules, Parallel 87	Outrigger Pole 155
Strainers 75		Watertight 51
Switches 78		Sounding Leads 85
Pumps —		Span Lights 32 to 35
Basin 79		Spikes, Marline 137
Bilge 75 to 78	S	Spotlight Unit 61
Crankcase 76	3	Spotlights 60 to 64
Galley 79		Spreader Lights52
Gear 78	"S" Hooks 133	Spring Clamps 117
Lavatory 79	0	Springs for Dockline 103
Wing 78	Sailboat Lights 4, 23	Spring, Tiller Rope 126
	Sash —	Staffs, Flag 5
27	Anti-Rattler 144	Stanchions 120
R	Fasteners 144	Standard Pkgs. Index VI to IX
Rail —	"Sav-Or" Oar Sleeves 116	Starter Switches 48, 49
Fittings 118 to 121	Scrapers 137	Steerer Parts 92
Hinges and Locks 118	Screens, Portlight 88	Steerers 90
Rails, Grab 121	Screw —	Steering Wheels 90 Steps —
Range Lights 18, 19,	Drivers	Boarding 109
24 to 30	Eye Bolts 136	Folding 109
Refrigerator —	Scupper, Cockpit 98	Step Pads
Fasteners 150	Sea Cocks 82	Step Plates 112
Latches 150	Sealed Beam Unit 61	Stern -
Regulations for	Searchlight Bulbs 42, 65	Chocks 106, 107
Motor BoatsIV, V	Searchlights 60 to 64	
ligging Turnbuckles 135	Separator, Fuel 97	Lights . 8 to 20, 24 to 30 Pole Lights 6 to 11
im Locks 138	Shackles 134	role Lights 6 to 11
ing —	Shades for Cabin Fixtures 55	Stop -
And Deck Straps 125	Shaft Logs 95	Door 140, 141
Buoy Holders 117	Sheaves, Rope 125	Window 144
	Olioaros, italia italia	11113311




S Base	Page	VV Page
rage	The state of the s	Wall Lamps 37, 58
Stoves -	Tiller — Rope 126	Wardrobe Hooks 145
Alcohol 59	Rope Clamps 126	Waste Fitting 98, 99
T GI LO	Rope Guides 125	Water —
Strainers – 97		Faucets 79
1 401 111111111111111111111111111111111	Rope Pulleys 128	Inlet Fitting 79
Gustina TTTTTT	Rope Tighteners 126 Toggle Switches 48	Outlet 84
	1033.0	Ski Towing
	Tools, Hand 131	Hooks 110, 124
Tallip Title	Towing —	Strainers 84, 96, 97
Round 84	Hooks 110, 124	Waterproof Switch 49
occop	Lights 24 to 30	Watertight —
Water 84, 96, 97	Trailer, 4-Way Connector 43	Cable Outlets 51
Strap Hinges 146	Transom – Drain Plugs	Connections 51
Straps -	Didnii i ago i i i i i	Dome Lights 57
Cable 45	Eyes 110	Wheels, Steering 90
Deck	Handles 113	Whistle Signal Light 29
Eye 127	Plates 112	Whistles
Struts 96	Pole Lights 11	Wicks 38
Stuffing Boxes 91, 94, 95	Stern Light 15, 18	Wind Pennants 85
Stuffing Box Nuts 94	Ventilators 70, 71	
Switch -	Trays, Ash 85	Window –
Name Plates 45	Trim, Hatch 150	Adjusters 122, 123
Panels 46	Trolling Pin 154	Handle, Sliding 144
Switches -	Tube Flanges 101	Lock 144
Blower & Ignition 66	Tubing, Grab Rail 121	Stop 144
Electric 48 to 50	Turbine Ventilators 73	Windows 88
Panels, Modular 47	Turnbuckles 135	Windshield —
Pump 78	Turns, Cupboard 139	Combination Bow and
Safety Main 50		Anchor Light 6, 7
Swivel -		Adjusters 122, 123
Eye Blocks 129		Keeper & Plate 123
Eye Mooring Hooks . 132		Mounting Brackets 123
Eye Pulleys 128	U	Pole Light for 10, 11
Eye Snaps 132		Wipers 118
Swivels 136	Universal Joints 91	Wing Nuts 133
	Universal Struts 96	Wing Pumps 78
	Utility Lights 52, 53	Wire – Bowden 93
		Downson IIII
T		Rope Clips 133
- Company of the Comp		Rope Pulleys 129
"T" Hinges 146		Rope Thimbles 134
Table Brackets 118	V	
Table Leg Fasteners 144		
Tail Pieces 83	Vapor-Proof Fixtures 50	Υ
Tank -	Ventilator —	
Caps 99	Cowl 72	V 1 labor 12
Clamps 100	Gas Tank 100	Yardarm Lights 13
Filler 99	Kits 67	
Vents 100	Locker 70, 72	
Terminal Blocks 46	Shell Type 68, 69	
Thimbles, Rope 134	Transom 70, 71	Z
Throttle Controls 92	Turbine 73	Maria Barrier
Thru-Hull	Ventilators 67 to 73	Zincs 102, 103
Connections 82, 83	4 CHILINATORS	

194


PERKINS MARINE LAMP & HARDWARE GORP,

RESERVED FOR NOTES AND NEW PRODUCTS TO COME

				March alexander Search alexan	TOTAL TOTAL STATE OF THE PARTY
				AND STATE OF THE S	Maria
				SERVICE SERVIC	PER
				est to the second secon	per practice of the second
1 SSI		04 1 20 05 1 20 00 050 0 050 0 050		ele regy de const	
					or principal of special
	Little activities of the control of		truo	Elgazieni Cuera, Copia	Tomas Applied
	Name of the Parket of the Park		Ů.		Lynn States Covid Dyod Bronold Pri Cop States
	Fire year Threaten Threaten			ing to the plant	Name of the last
	CONTROL OF				100
					Constant Section (Constant Constant Con
	, polyti kodina				10 (0 (0) (0) (0) (0) (0) (0) (0) (0) (0)
	7				Cont.



RESERVED FOR NOTES AND NEW PRODUCTS TO COME				



NOTES AND NEW PRODUCTS TO COME						
			NAT .			

PERKO



1907

The Perko heritage dates back to 1907 when the late Frederick Perkins with his son, Louis, founded a small shop in Brooklyn, N. Y. to manufacture oil lanterns and navigational lights for the maritime industry. Soon the quality of their products became recognized and the company prospered to the point where it incorporated in 1917. During the decades to follow, the original Brooklyn shop was expanded many times to keep pace with the growing demand for the ever broadening Perko line. By 1960 further plant expansion was no longer feasible because of property limitations.

At this point the surviving Co-Founder, Louis Perkins, decided to move the entire operations to its present facility in Miami, Florida. He coordinated and supervised the monumental relocation and played a vital role in planning the highly efficient plant layout.

As a result of his vision and determination, all manufacturing facilities in the Miami plant are effectively arranged under one roof. Every step of production from the bronze and die cast foundry to final assembly and inspection is completely coordinated.

Before his passing in 1964, Louis E. Perkins devoted his efforts to making sure his new plant, the most modern in the industry, produced quality products worthy of the Perko name he founded.

The original area of the plant in Miami in 1961 was 90,000 square feet. The total enclosed area is now 147,000 square feet, which includes a 42,000 square foot addition just completed to improve service and quality.



Frederick Perkins

CO-FOUNDERS

Louis E. Perkins



1971





COVER: "THE LOOKOUT - ALL'S WELL", by Winslow Homer, 1896. From the Warren Collection: Courtesy Museum of Fine Arts, Boston, Mass.